## Social Care March 20

## **Social Care**

TONY ZAMAN

CORPORATE DI RECTOR SOCI AL CA

Grade:

CATHERI NE KELLY-TALBOT

ASSISTANT DIRECTOR - ADULT SOCIAL WORK

CO4

1.00

Grade:

FTE:

1.00

FTE:

JULIEKELLY

ASSISTANT DIRECTOR OF SAFEGUARDING

Grade: CO3

FTE: 1.00

ALEXANDRU COMAN

HEAD OF SAFEGUARDI NG PARTNERSHI P & QA

Grade: CO1

1.00

FTE:

VI KRAM HANSRANI

HEAD OF SERVICE - SEND

Grade: CO2

FTE: 1.00

SANDRA TAYLOR

DIRECTOR OF PROVIDER & COMMISSIONED CARE

1.00

Grade:

FTE:



SANDRA TAYLOR

DIRECTOR OF PROVIDER & COMMISSIONED CARE

CO4 1.00

FTE:

JAN MAJOR

HEAD OF DIRECT CARE PROVISION

Grade:

FTE:

1.00

DARREN THORPE

HEAD OF BUSINESS DELIVERY & SUPPORT

FTE: 1.00 HEALTH & SOCIAL CARE INTEGRATION MANAGER

FTE:

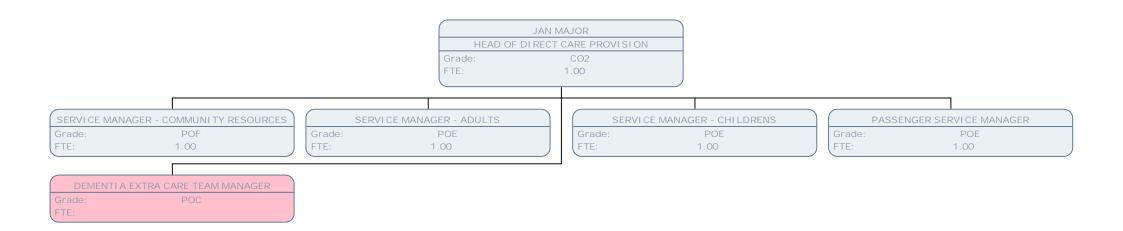
1.00

CLAIRE FRY

HEAD OF SERVICE - CHILD & FAMILY DEVPMT

Grade: FTE: 1.00

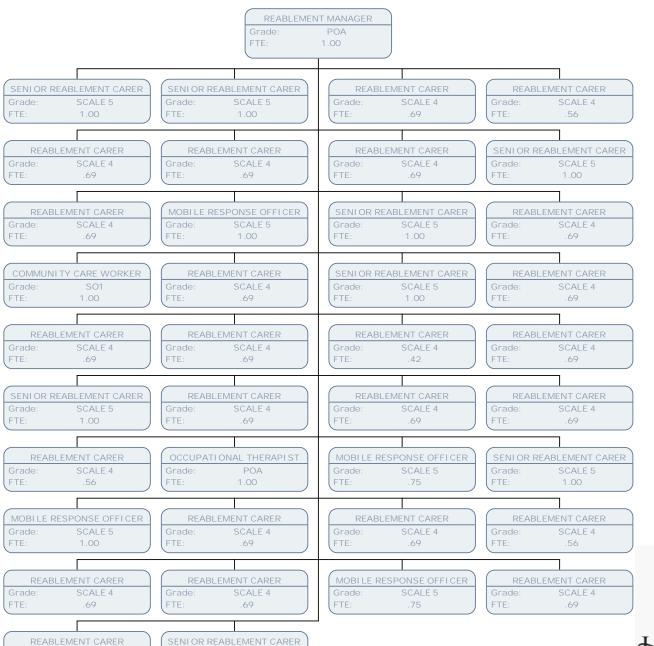












Grade:

FTE:

SCALE 4

.69

Grade:

FTE:

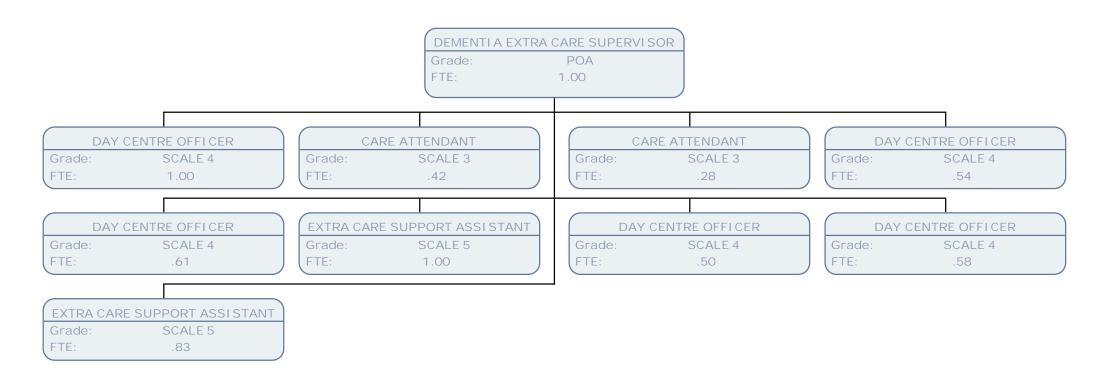
SCALE 5

1.00

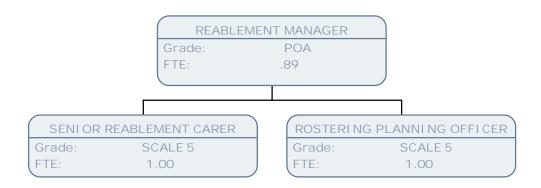


DEMENTI A EXTRA CARE TEAM MANAGER POC Grade: FTE: 1.00 DEMENTI A EXTRA CARE SUPERVI SOR EXTRA CARE SUPPORT ASSISTANT EXTRA CARE HOUSING SUPERVISOR EXTRA CARE HOUSING SUPERVISOR POA SCALE 5 S02 SO2 Grade: Grade: Grade: Grade: FTE: 1.00 FTE: 1.00 FTE: .83 FTE: 1.00 EXTRA CARE SUPPORT ASSISTANT EXTRA CARE SUPPORT ASSISTANT SCALE 5 SCALE 5 Grade: Grade: FTE: 1.00 FTE: 1.00











SERVICE MANAGER - ADULTS

Grade: POE FTE: 1.00

REGISTERED CARE HOME MANAGER

Grade: POA

FTE: 1.00

UNIT MANAGER

Grade: POC FTE: 1.00 DEPUTY UNIT MANAGER

Grade: POA

FTE: 1.00

RESOURCE MANAGER - MERRI MANS

Grade: POB FTE: 1.00

REGISTERED CARE HOME MANAGER

Grade: POA FTE: 1.00



REGISTERED CARE HOME MANAGER

Grade: POA FTE: 1.00

NIGHT RESIDENTIAL WORKER

Grade: SCALE 2

FTE: .83

RESI DENTI AL CARE WORKER

Grade: SCALE 4

FTE: .56

RESIDENTIAL CARE WORKER

Grade: SCALE 4

FTE: .17

NI GHT RESI DENTI AL WORKER

Grade: SCALE 2

FTE: .83

**TEAM LEADER** 

Grade: SCALE 6

FTE: 1.00

TEAM LEADER

Grade: SCALE 6 FTE: 1.00 RESIDENTIAL CARE WORKER

Grade: SCALE 4

FTE: 1.00

RESIDENTIAL CARE WORKER

Grade: SCALE 4

FTE: 1.00

RESI DENTI AL CARE WORKER

Grade: SCALE 4

FTE: .56

NI GHT RESI DENTI AL WORKER

Grade: SCALE 2 FTE: .83

RESIDENTIAL CARE WORKER

Grade: SCALE 4

FTE: 1.00

RESIDENTIAL CARE WORKER

Grade: SCALE 4

FTE: .69

TEAM LEADER

Grade: SCALE 6

FTE: 1.00

RESI DENTI AL CARE WORKER

Grade: SCALE 4 FTE: 1.00 TEAM LEADER

Grade: SCALE 6

FTE: 1.00

NI GHT RESI DENTI AL WORKER

Grade: SCALE 2 FTE: .83

RESI DENTI AL CARE WORKER

Grade: SCALE 4 FTE: 1.00 RESI DENTI AL CARE WORKER

Grade: SCALE 4 FTE: 1.00 RESIDENTIAL CARE WORKER

Grade: SCALE 4

FTE: 1.00

RESIDENTIAL CARE WORKER

Grade: SCALE 4 FTE: .83

RESI DENTI AL CARE WORKER

Grade: SCALE 4

FTE: .69

RESI DENTI AL CARE WORKER

Grade: SCALE 4

FTE: .56

RESIDENTIAL CARE WORKER

Grade: SCALE 4

FTE: .69

RESIDENTIAL CARE WORKER

Grade: SCALE 4

FTE: 1.00

RESIDENTIAL CARE WORKER

Grade: SCALE 4

FTE: .69

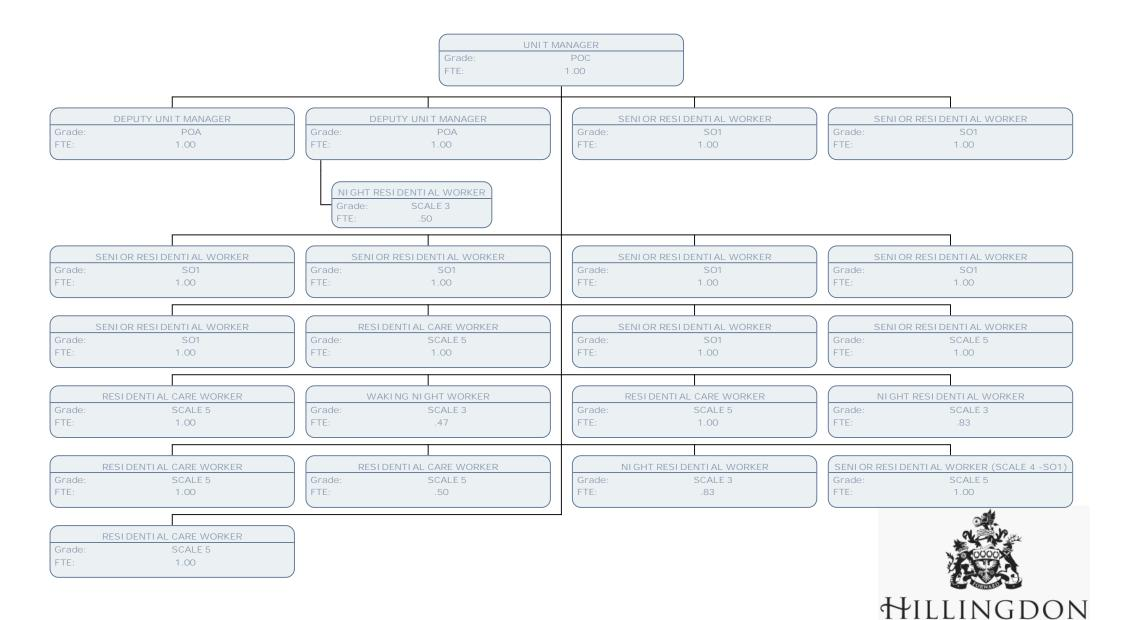
RESIDENTIAL CARE WORKER

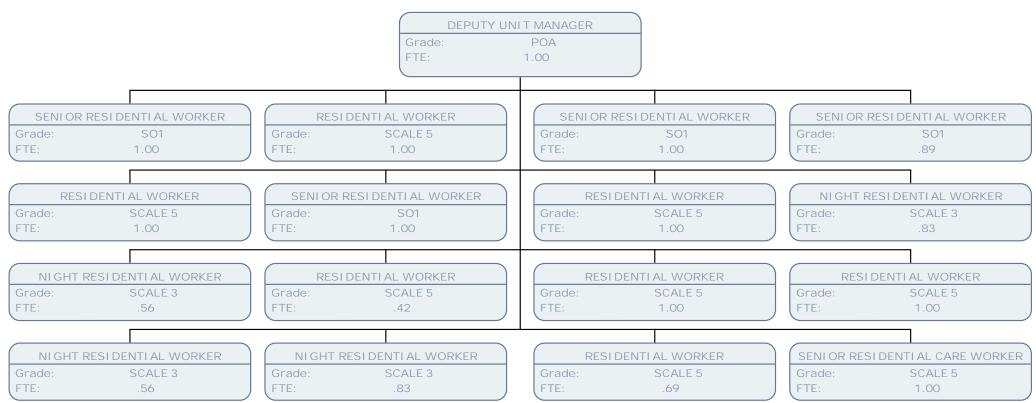
Grade: SCALE 4

FTE: 1.00

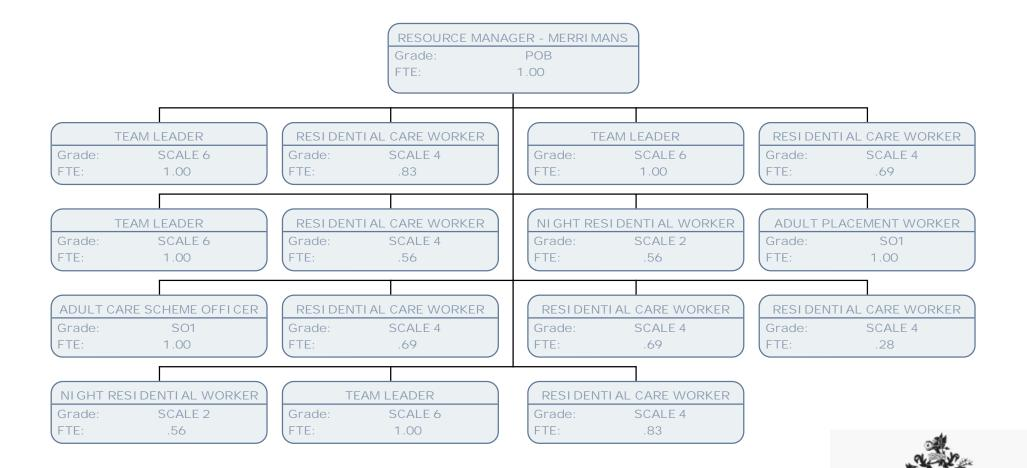
RESIDENTIAL CARE WORKER

Grade: SCALE 4 FTE: .69 HILLINGDON

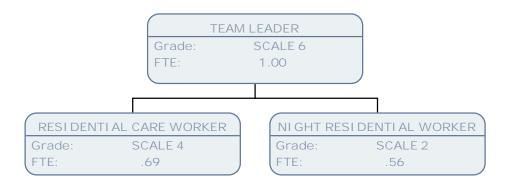








HILLINGDON





REGISTERED CARE HOME MANAGER

Grade: POA FTE: 1.00

TEAM LEADER

Grade: SCALE 6

FTE: 1.00

RESIDENTIAL CARE WORKER

Grade: SCALE 4

FTE: .83

TEAM LEADER

Grade: SCALE 6

FTE: 1.00

NI GHT RESIDENTI AL WORKER

Grade: SCALE 2 FTE: .56

RESIDENTIAL CARE WORKER

Grade: SCALE 4

FTE: .83

RESIDENTIAL CARE WORKER

Grade: SCALE 4

FTE: 1.00

RESIDENTIAL CARE WORKER

Grade: SCALE 4

FTE: 1.00

RESIDENTIAL CARE WORKER

Grade: SCALE 4 FTE: 1.00

TEAM LEADER

Grade: SCALE 6

FTE: 1.00

RESIDENTIAL CARE WORKER

Grade: SCALE 4

FTE: .64

RESI DENTI AL CARE WORKER

Grade: SCALE 4

FTE: 1.00

RESIDENTIAL CARE WORKER

Grade: SCALE 4

FTE: 1.00

NIGHT RESIDENTIAL WORKER

Grade: SCALE 2

FTE: .83

RESIDENTIAL CARE WORKER

Grade: SCALE 4

FTE: .83

NI GHT CARE WORKER

Grade: SCALE 2

FTE: .83

NIGHT RESIDENTIAL WORKER

Grade: SCALE 2

FTE: .56

RESIDENTIAL CARE WORKER

Grade: SCALE 4

FTE: 1.00

RESIDENTIAL CARE WORKER

Grade: SCALE 4

FTE: 1.00

TEAM LEADER

Grade: SCALE 6

FTE: .44

RESIDENTIAL CARE WORKER

Grade: SCALE 4

FTE: 1.00

NI GHT CARE WORKER

Grade: SCALE 2


FTE: .56

NIGHT RESIDENTIAL WORKER

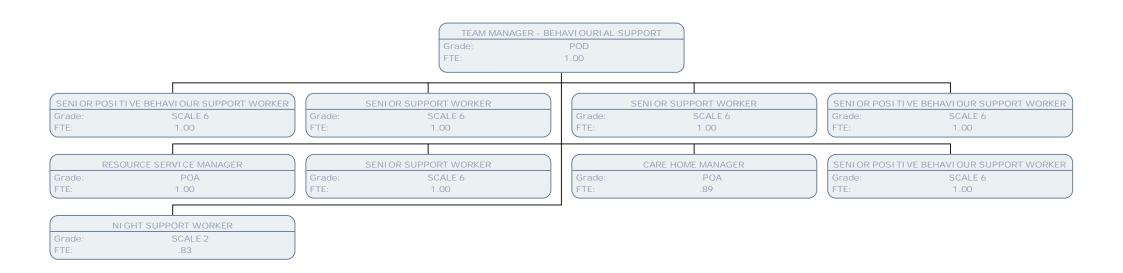
Grade: SCALE 2

FTE: .56

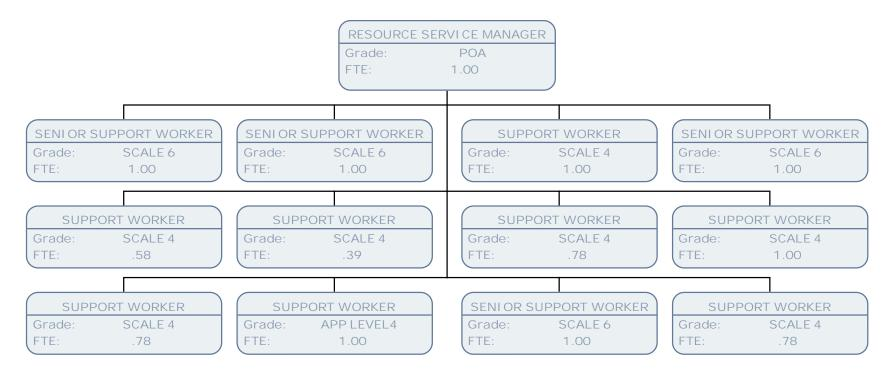




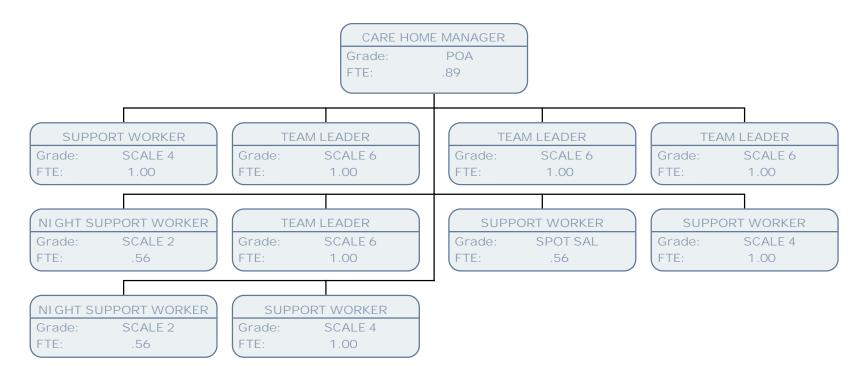




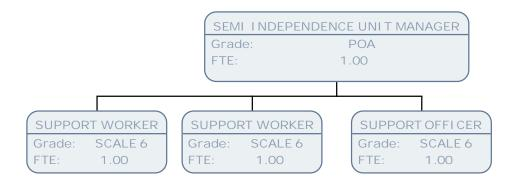




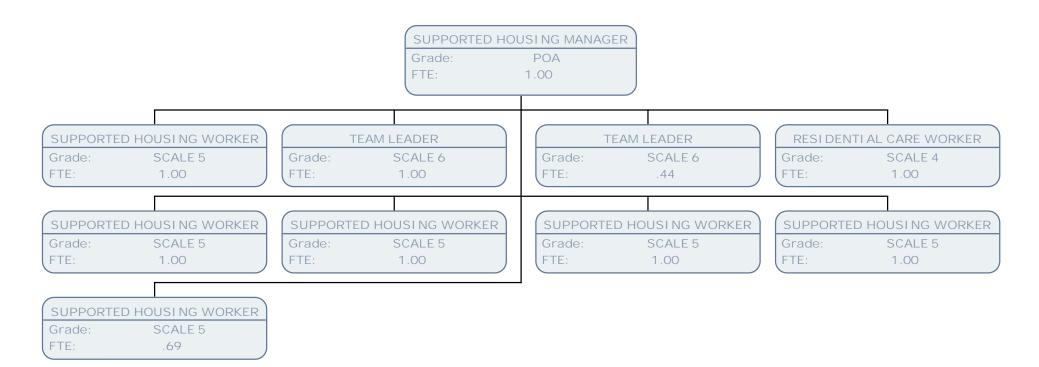




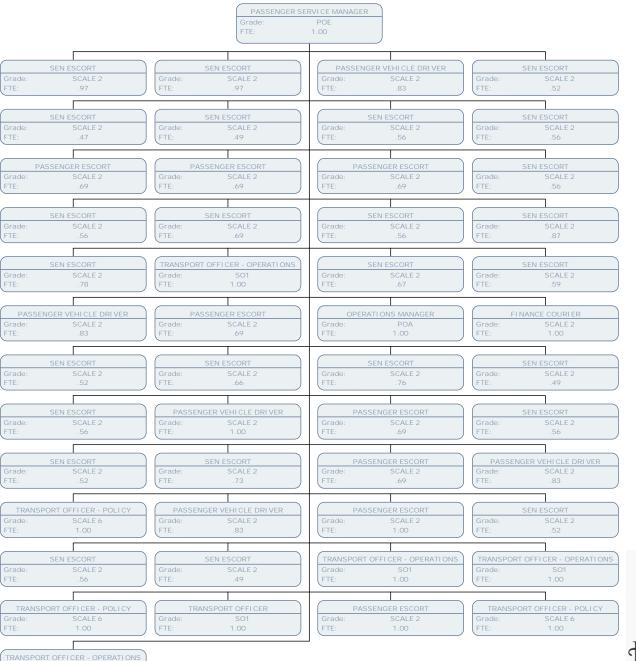




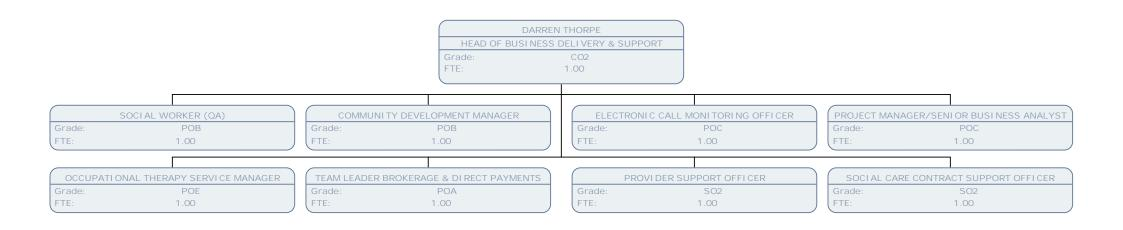



















OCCUPATIONAL THERAPY SERVICE MANAGER

Grade: POE FTE: 1.00

OCCUPATIONAL THERAPIST PRACTICE SUPERVSR

Grade: POC FTE: .80

OCCUPATIONAL THERAPIST PRACTICE SUPERVSR

Grade: POC FTE: .50

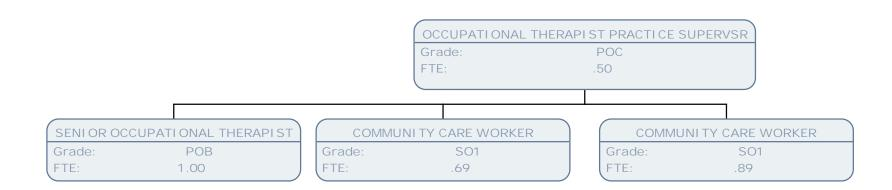
CONTRACT OPERATIONS OFFICER

Grade: POB FTE: 1.00



OCCUPATIONAL THERAPIST PRACTICE SUPERVSR POC Grade: FTE: .80 COMMUNITY CARE WORKER SENIOR OCCUPATIONAL THERAPIST SENIOR OCCUPATIONAL THERAPIST OCCUPATIONAL THERAPIST Grade: SO1 Grade: POB Grade: POB Grade: POA .50 FTE: .78 FTE: .50 FTE: 1.00 FTE:

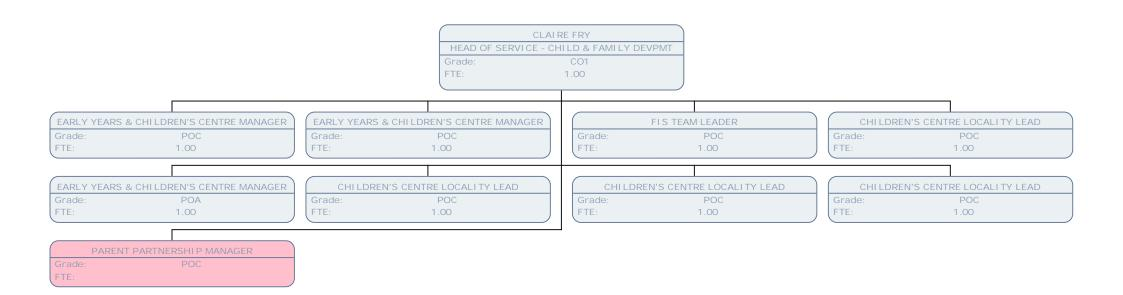






TEAM LEADER BROKERAGE & DI RECT PAYMENTS POA Grade: 1.00 FTE: DI RECT PAYMENTS SUPPORT & MONITORI NG DI RECT PAYMENT & BROKERAGE TEAM ASST DIRECT PAYMENTS OFFICER BROKERAGE PLACEMENTS OFFICER Grade: SCALE 1 Grade: Grade: FTE: FTE: FTE: .17 FTE: 1.00 1.00 1.00 DIRECT PAYMENTS ASSISTANT BROKERAGE PLACEMENTS OFFICER SCALE 5 Grade: Grade: SO1 FTE: FTE: 1.00 1.00







EARLY YEARS & CHILDREN'S CENTRE MANAGER

POC Grade: FTE: 1.00

EARLY YEARS PRACTITIONER

SCALE 5 Grade:

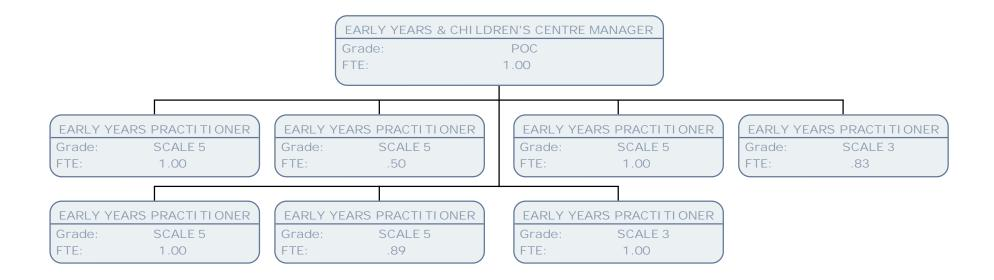
FTE: 1.00 EARLY YEARS PRACTITIONER

SCALE 5 Grade: FTE: 1.00

EARLY YEARS PRACTITIONER (SCALE 3-4)

SCALE 3 Grade: FTE: 1.00







FIS TEAM LEADER

Grade: POC FTE: 1.00

INFORMATION OFFICER

Grade: SCALE 6 FTE: .81 FAMILY INFORMATION SERVICES OFFICER

Grade: SCALE 6 FTE: 1.00 FAMILY INFORMATION SERVICES OFFICER

Grade: SCALE 6
FTE: .58

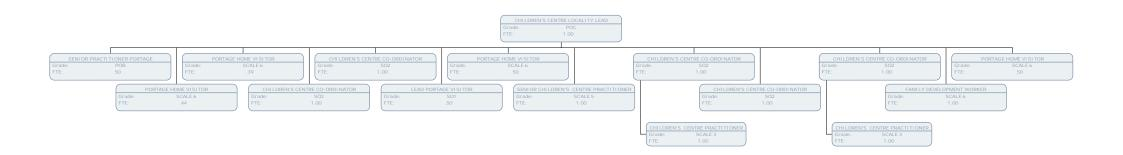
FAMILY INFORMATION SERVICES OFFICER

Grade: SCALE 6 FTE: .81

PARENTAL CHILDCARE ADVISER

Grade: SCALE 6
FTE: 1.00







CHILDREN'S CENTRE CO-ORDINATOR

Grade: S02 FTE: 1.00

FAMILY ENGAGEMENT OFFICER

Grade: SCALE 3

FTE: 1.00

CHILDREN'S CENTRE PRACTITIONER

Grade: SCALE 3 FTE: 1.00

Grade: SCALE 5

FTE: 1.00

SENIOR CHILDREN'S CENTRE PRACTITIONER



CHILDREN'S CENTRE CO-ORDI NATOR

Grade: SO2 FTE: 1.00

CHILDREN'S CENTRE PRACTITIONER

Grade: SCALE 3
FTE: 1.00

SENIOR CHILDREN'S CENTRE PRACTITIONER

Grade: SCALE 5
FTE: .50

CHILDREN'S CENTRE SUPPORT WORKER

Grade: SCALE 2 FTE: .50 SENIOR FAMILY ENGAGEMENT OFFICER

Grade: SCALE 5 FTE: 1.00

CHILDREN'S CENTRE SUPPORT WORKER

Grade: SCALE 2 FTE: .50



EARLY YEARS & CHILDREN'S CENTRE MANAGER

Grade: POA FTE: 1.00

EARLY YEARS PRACTITIONER (SCALE 5 - 6)

Grade: SCALE 5 FTE: 1.00 EARLY YEARS PRACTITIONER (SCALE 5 - 6)

Grade: SCALE 5 FTE: 1.00

EARLY YEARS PRACTITIONER (SCALE 5 - 6)

Grade: SCALE 5 FTE: 1.00 EARLY YEARS PRACTITIONER (SCALE 5 - 6)

Grade: SCALE FTE: 1.00

EARLY YEARS PRACTITIONER



CHILDREN'S CENTRE LOCALITY LEAD Grade: POC 1.00 FTE: CHILDREN'S CENTRE CO-ORDINATOR CHILDREN'S CENTRE CO-ORDINATOR CHILDREN'S CENTRE PRACTITIONER FAMILY DEVELOPMENT WORKER SCALE 6 Grade: SCALE 3 Grade: Grade: Grade: FTE: FTE: 1.00 FTE: 1.00 FTE: 1.00 .50 FAMILY ENGAGEMENT OFFICER SENIOR CHILDREN'S CENTRE PRACTITIONER Grade: SCALE 3 Grade: SCALE 5 FTE: FTE: 1.00 1.00



CHILDREN'S CENTRE CO-ORDINATOR

Grade: S02 FTE: 1.00

FAMILY ENGAGEMENT OFFICER

Grade: SCALE 3

FTE: .50

SENIOR CHILDREN'S CENTRE PRACTITIONER

Grade: SCALE 5 FTE: 1.00

CHILDREN'S CENTRE PRACTITIONER



CHILDREN'S CENTRE CO-ORDINATOR S02 Grade: 1.00 FTE: SENIOR CHILDREN'S CENTRE PRACTITIONER SENIOR FAMILY ENGAGEMENT OFFICER CHILDREN'S CENTRE SUPPORT WORKER SENIOR FAMILY ENGAGEMENT OFFICER SCALE 5 SCALE 5 SCALE 2 Grade: Grade: Grade: Grade: .50 FTE: 1.00 FTE: FTE: .50 FTE: .50



CHILDREN'S CENTRE LOCALITY LEAD

Grade: POC FTE: 1.00

CHILDREN'S CENTRE CO-ORDINATOR

 Grade:
 SO2

 FTE:
 1.00

CHILDREN'S CENTRE CO-ORDINATOR

 Grade:
 \$02

 FTE:
 1.00

CHILDREN'S CENTRE CO-ORDINATOR

Grade: SO2 FTE: 1.00 FAMILY DEVELOPMENT WORKER



CHILDREN'S CENTRE CO-ORDI NATOR SO2 Grade: 1.00 FTE: CHILDREN'S CENTRE PRACTITIONER CHILDREN'S CENTRE PRACTITIONER CHILDREN'S CENTRE SUPPORT WORKER SENIOR FAMILY ENGAGEMENT OFFICER Grade: SCALE 3 SCALE 2 Grade: Grade: Grade: .50 .50 FTE: FTE: FTE: 1.00 FTE: 1.00



CHILDREN'S CENTRE CO-ORDI NATOR

SO2 Grade: FTE:

1.00

FAMILY ENGAGEMENT OFFICER

SCALE 3 Grade:

FTE: 1.00 SENIOR CHILDREN'S CENTRE PRACTITIONER

SCALE 5 Grade: FTE: 1.00

CHILDREN'S CENTRE PRACTITIONER

SCALE 3 Grade: FTE: 1.00



CHILDREN'S CENTRE CO-ORDINATOR

Grade: S02 FTE: 1.00

SENIOR CHILDREN'S CENTRE PRACTITIONER

Grade: SCALE 5

FTE: 1.00

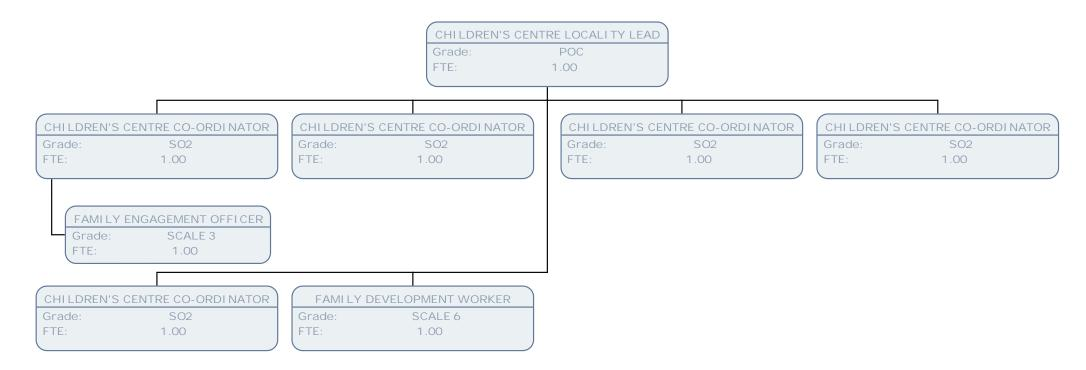
FAMILY ENGAGEMENT OFFICER

Grade: SCALE 3

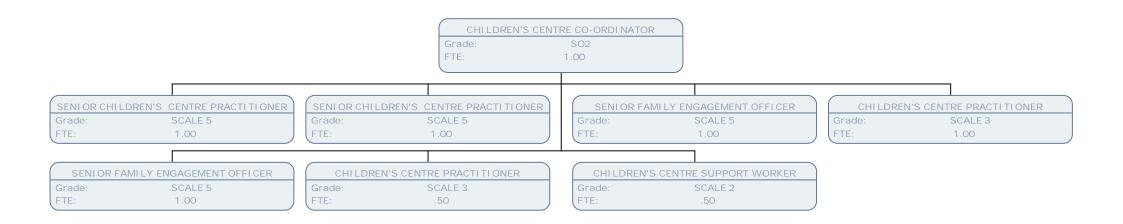
FTE: 1.00

CHILDREN'S CENTRE PRACTITIONER











CHILDREN'S CENTRE CO-ORDINATOR

SO2 Grade: FTE:

1.00

FAMILY ENGAGEMENT OFFICER

SCALE 3 Grade:

.39 FTE:

FAMILY ENGAGEMENT OFFICER

SCALE 3 Grade:

FTE: .61 CHILDREN'S CENTRE SUPPORT WORKER

SCALE 2 Grade: FTE: .50



CHILDREN'S CENTRE CO-ORDI NATOR

Grade:

S02 1.00 FTE:

CHILDREN'S CENTRE PRACTITIONER

SCALE 3 Grade: FTE: 1.00

CHILDREN'S CENTRE SUPPORT WORKER

SCALE 2 Grade: .50 FTE:

SENIOR CHILDREN'S CENTRE PRACTITIONER

Grade: FTE: .50 SENIOR CHILDREN'S CENTRE PRACTITIONER

SCALE 5 Grade: FTE: .50



CHI LDREN'S CENTRE CO-ORDI NATOR

Grade: SO2 FTE: 1.00

SENIOR CHILDREN'S CENTRE PRACTITIONER

Grade: SCALE 5
FTE: .50

SENIOR CHILDREN'S CENTRE PRACTITIONER

Grade: SCALE 5 FTE: .50 CHILDREN'S CENTRE PRACTITIONER

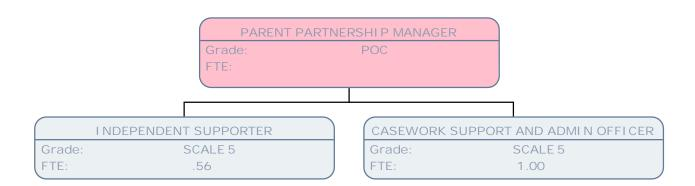
Grade: SCALE 3
FTE: .50

CHILDREN'S CENTRE PRACTITIONER

Grade: SCALE 3
FTE: .50

FAMILY ENGAGEMENT OFFICER







CATHERI NE KELLY-TALBOT

ASSISTANT DIRECTOR - ADULT SOCIAL WORK

Grade: CO4 FTE: 1.00

GAVIN FERNANDEZ

HEAD OF LOCALITIES & HOSPITAL SERVICES

Grade: CO2 FTE: 1.00 **CLAIRE SOLLEY** 

HEAD OF SAFEGUARDING & PRINCIPAL SW

Grade: CO2

FTE: 1.00

HAZEL ASHWORTH

HEAD OF MENTAL HEALTH & LD SERVICES

Grade: CO2 FTE: 1.00



GAVIN FERNANDEZ

HEAD OF LOCALITIES & HOSPITAL SERVICES

Grade: CO2 FTE: 1.00

TEAM MANAGER

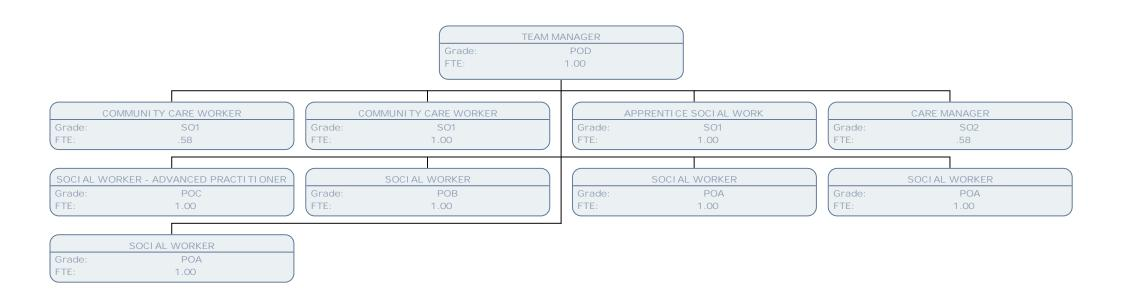
Grade: POD FTE: 1.00 TEAM MANAGER

Grade: POD FTE: 1.00

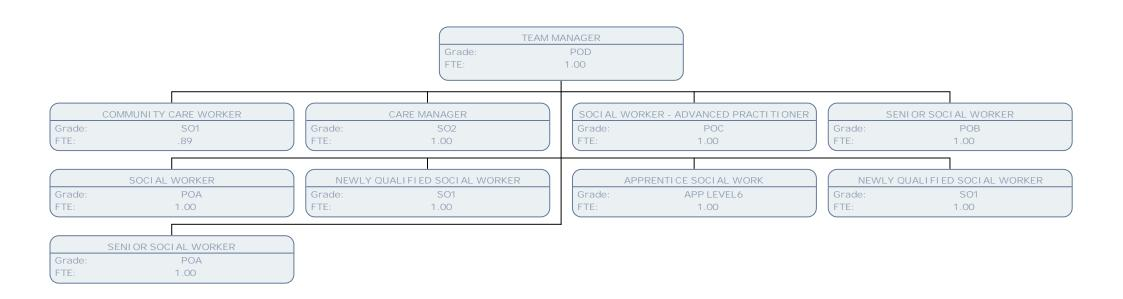
SERVICE MANAGER - HOSPITAL DISCHARGE

Grade: POF FTE: 1.00






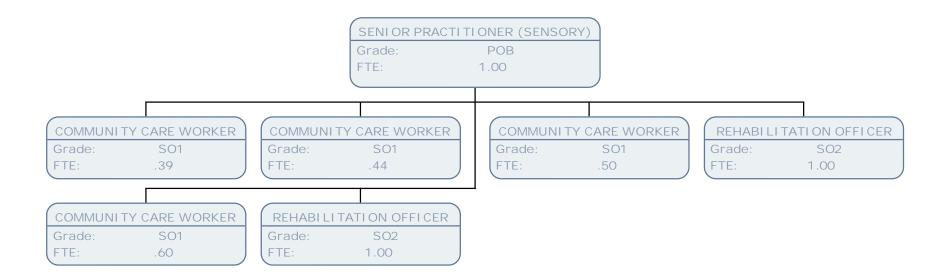




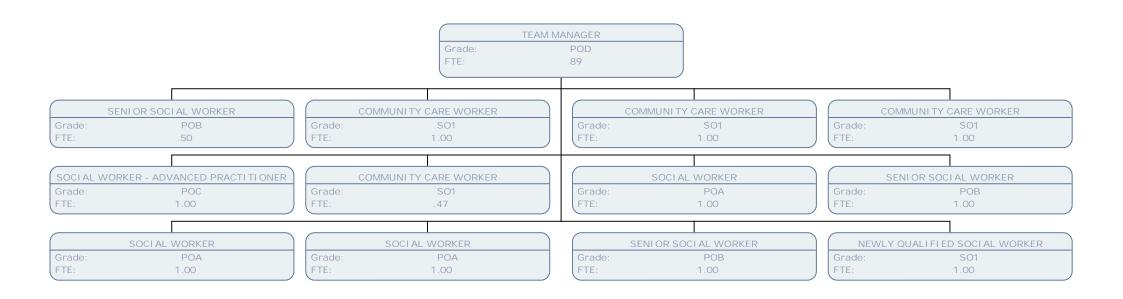








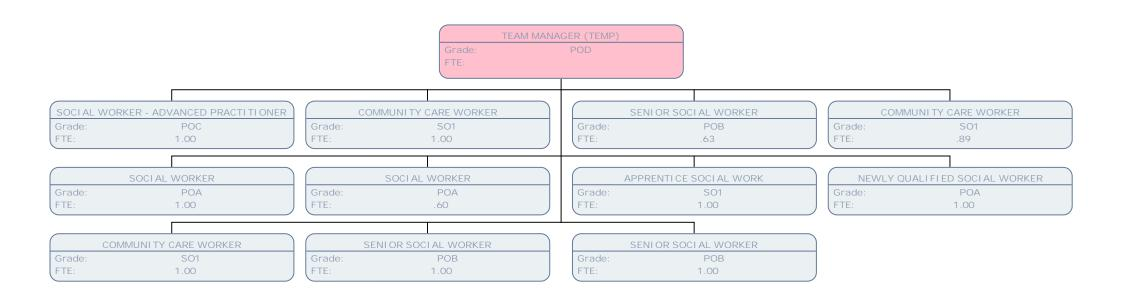














CLAIRE SOLLEY HEAD OF SAFEGUARDING & PRINCIPAL SW Grade: FTE: 1.00

POE

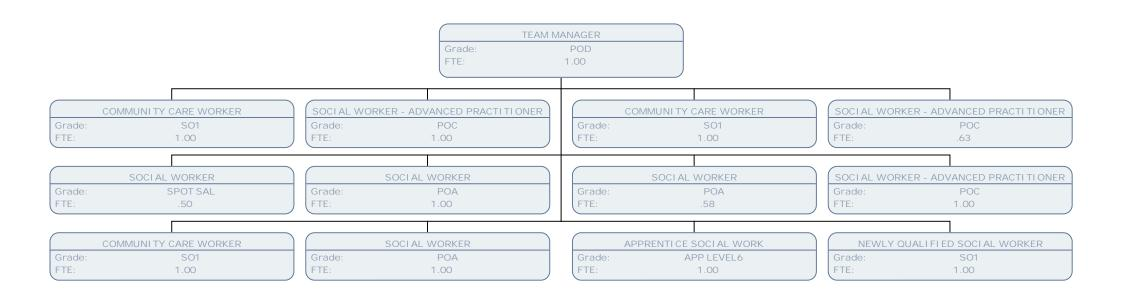
.89

TEAM MANAGER PRACTICE IMPROVEMENT & PERFORMANCE MGR Grade: Grade: FTE: 1.00 FTE:

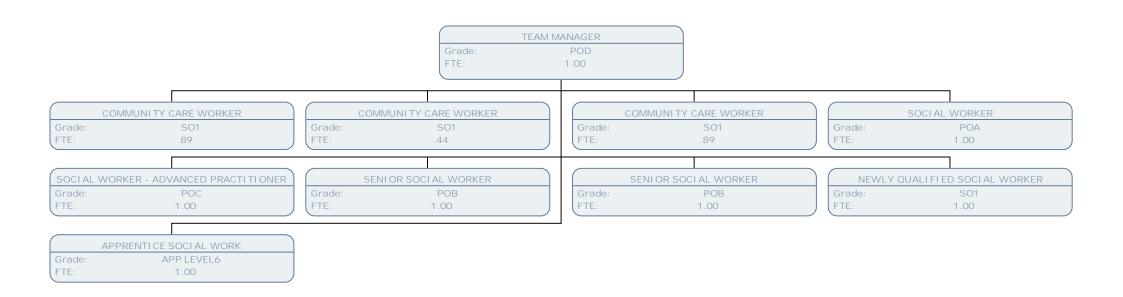
TEAM MANAGER Grade: FTE: 1.00

TEAM MANAGER Grade: FTE: 1.00

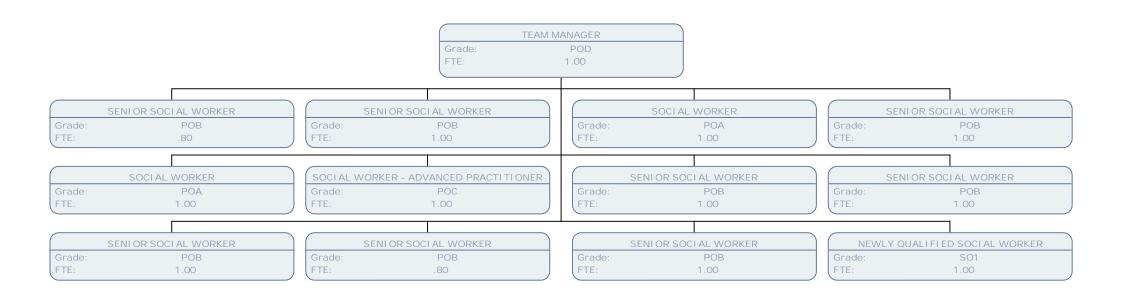




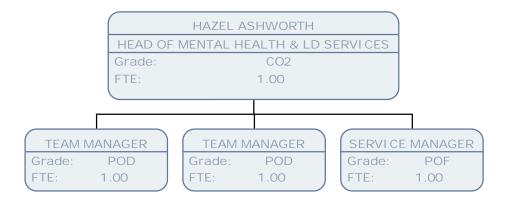








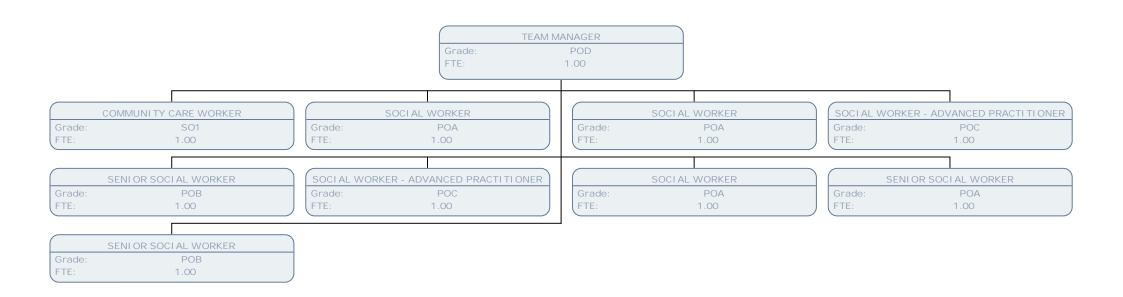




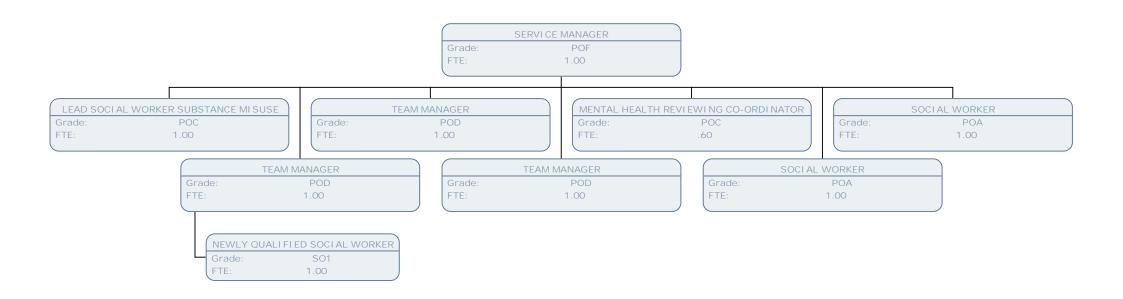













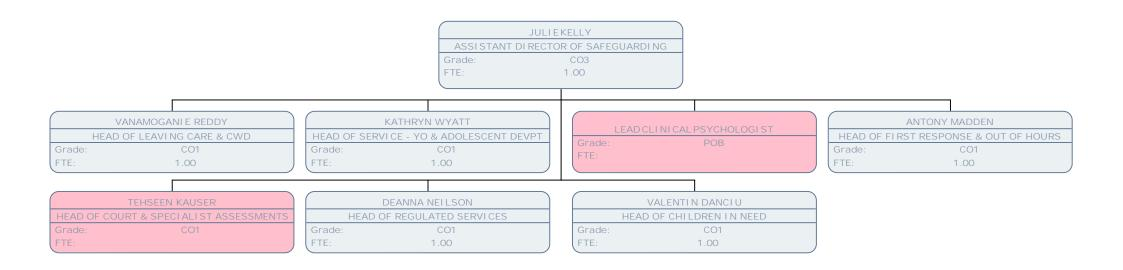




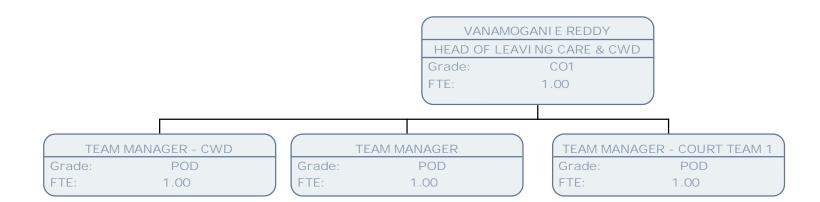




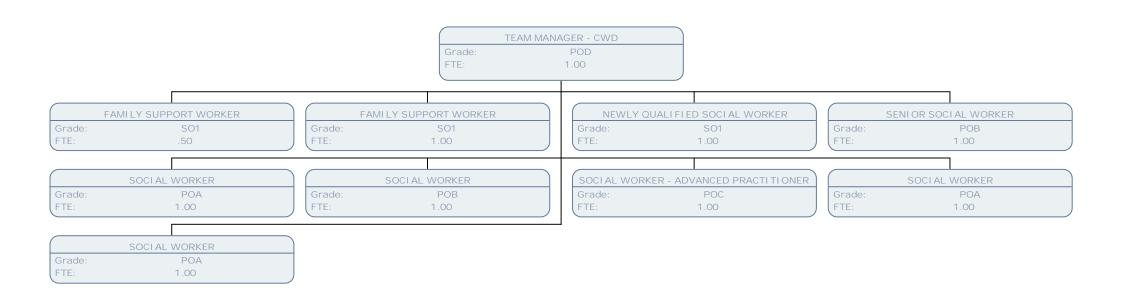




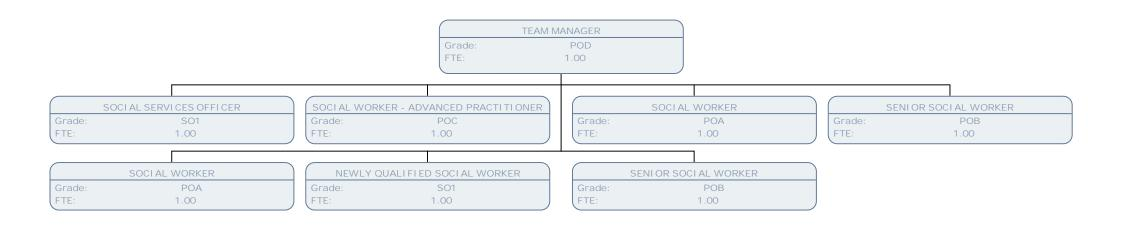








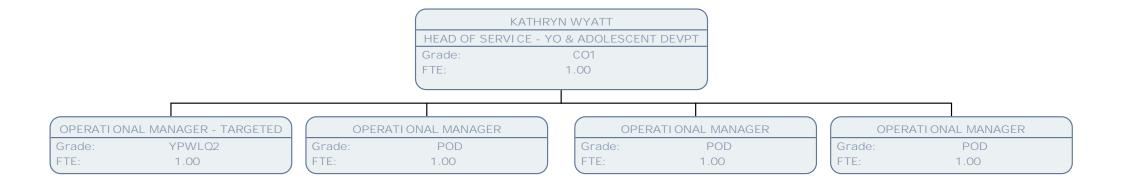




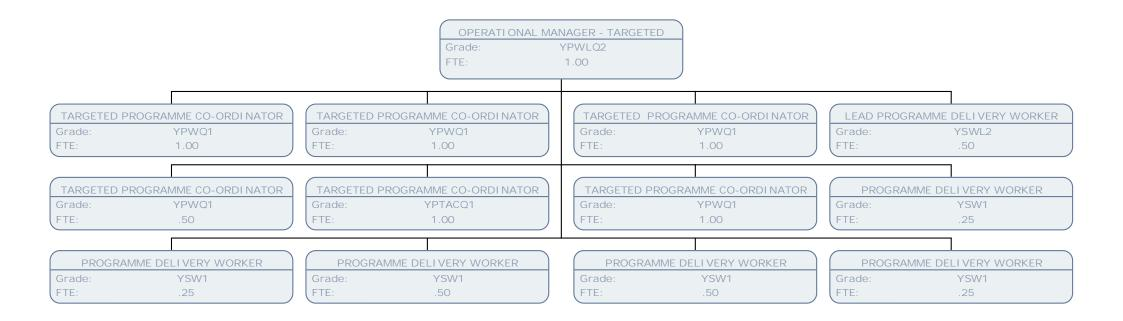


TEAM MANAGER - COURT TEAM 1 POD Grade: 1.00 FTE: SOCIAL WORKER - ADVANCED PRACTITIONER SENI OR SOCI AL WORKER SOCIAL WORKER NEWLY QUALIFIED SOCIAL WORKER POA Grade: Grade: Grade: Grade: FTE: 1.00 FTE: 1.00 FTE: 1.00 FTE: 1.00











TARGETED PROGRAMME CO-ORDI NATOR

Grade: YPWQ1 FTE: 1.00

LEAD PROGRAMME DELIVERY WORKER

Grade: YSWL2 FTE: .25 LEAD PROGRAMME DELIVERY WORKER

Grade: YSWL2 FTE: .50 LEAD PROGRAMME DELIVERY WORKER

Grade: YSWL2 FTE: .25

PROGRAMME DELIVERY WORKER

Grade: YSW1 FTE: .25

PROGRAMME DELIVERY WORKER

Grade: YSW1 FTE: .50



TARGETED PROGRAMME CO-ORDI NATOR

Grade: YPWQ1 FTE: 1.00

LEAD PROGRAMME DELIVERY WORKER

Grade: YSWL2

FTE: .25

PROGRAMME DELIVERY COUNSELLOR

Grade: YSWL2 FTE: .50

Grade: YSWL2

FTE: .50

TARGETED PROGRAMME DELIVERY COUNSELLOR



TARGETED PROGRAMME CO-ORDI NATOR

Grade: YPWQ1 FTE: 1.00

TARGETED PROGRAMME CO-ORDI NATOR

Grade: YPWQ1 FTE: 1.00 PROGRAMME DELIVERY WORKER


Grade: YSW1 FTE: .25 PROGRAMME DELIVERY WORKER

Grade: YSW1 FTE: .25

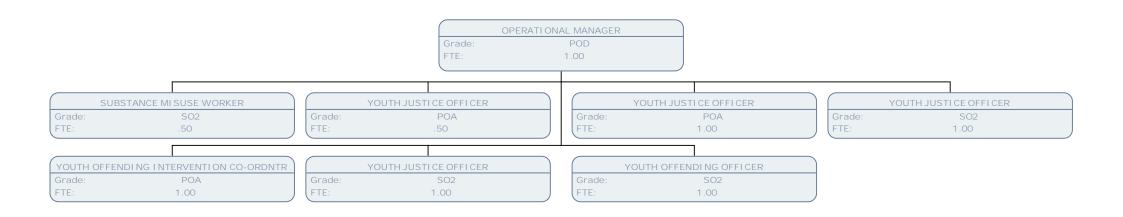
PROGRAMME DELIVERY WORKER

Grade: YSW1 FTE: .25











OPERATI ONAL MANAGER

Grade: POD FTE: 1.00

TARGETED PROGRAMME CO-ORDI NATOR

Grade: YPWQ1

FTE: 1.00

AXIS OFFICER

Grade: SCALE 6

FTE: 1.00

AXIS OFFICER

Grade: SCALE 6

FTE: 1.00

YOUTH CRIME NETWORK PRACTITIONER

Grade: SO1 FTE: 1.00

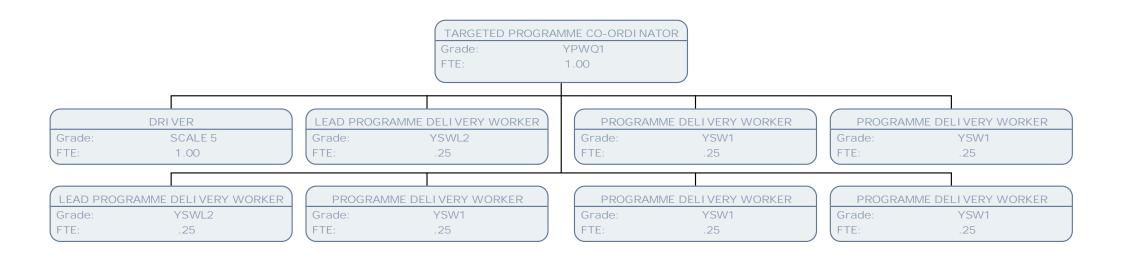
RESTORATI VE JUSTI CE CO-ORDI NATOR

Grade: POA FTE: 1.00

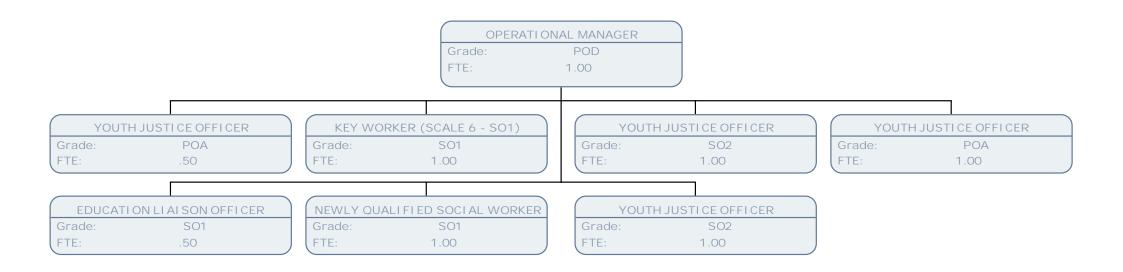
RESTORATI VE JUSTI CE OFFI CER

Grade: SO2 FTE: 1.00

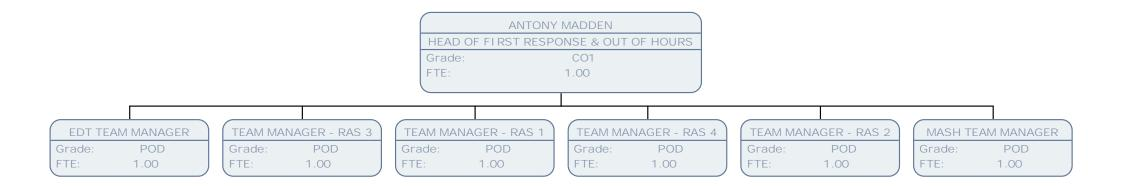




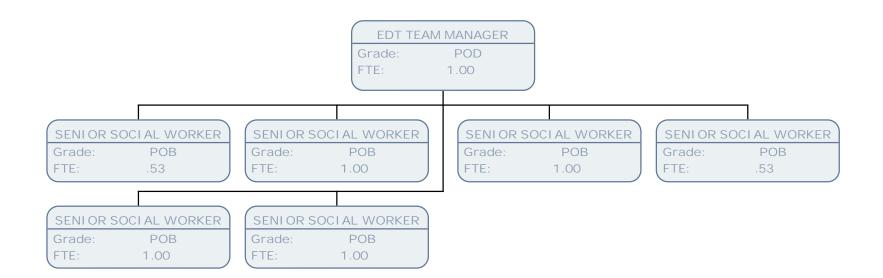




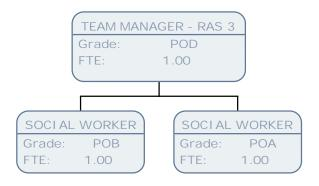




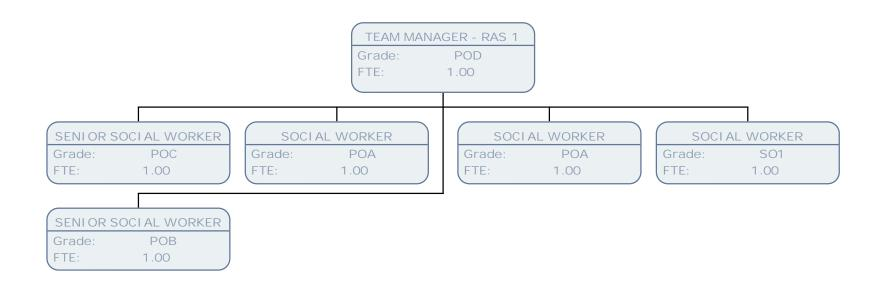




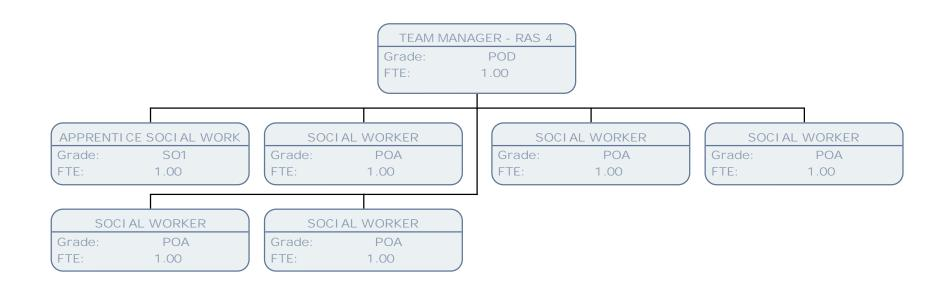









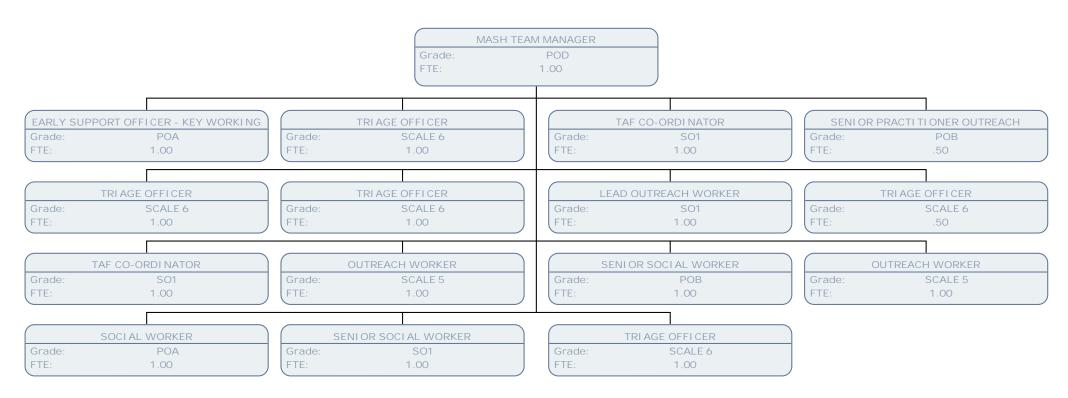














TEHSEEN KAUSER

HEAD OF COURT & SPECIALIST ASSESSMENTS

rade: CO1

FTE:

TEAM MANAGER

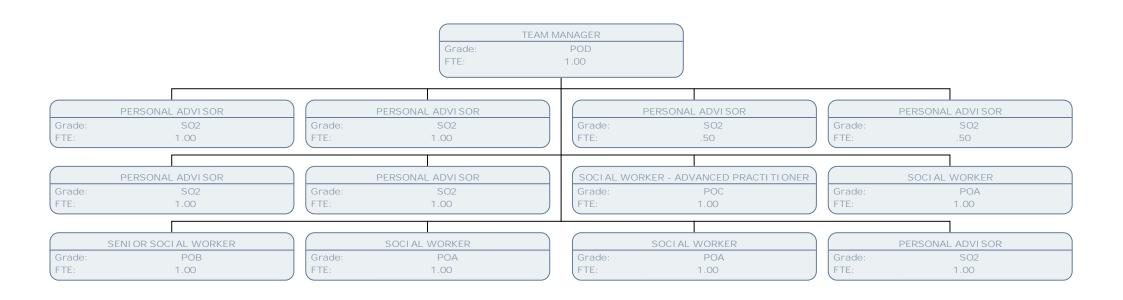
Grade: POD FTE: 1.00 PERMANENCY SUPPORT WORKER

Grade: SCALE 6 FTE: 1.00 TEAM MANAGER (ACTING)

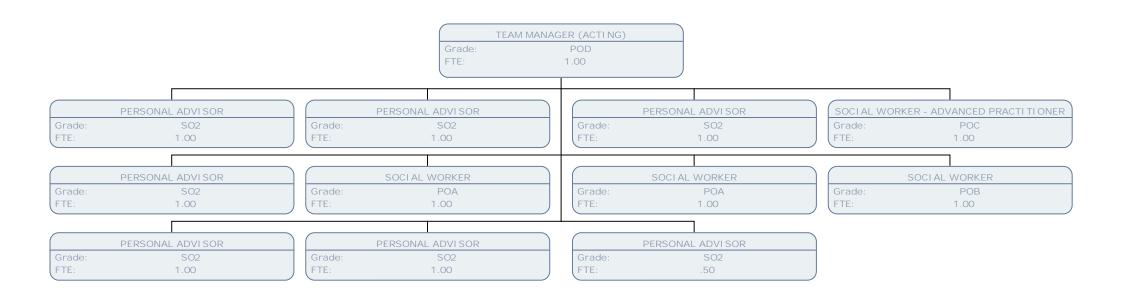
Grade: POD FTE: 1.00 TEAM MANAGER

Grade: POD FTE: 1.00

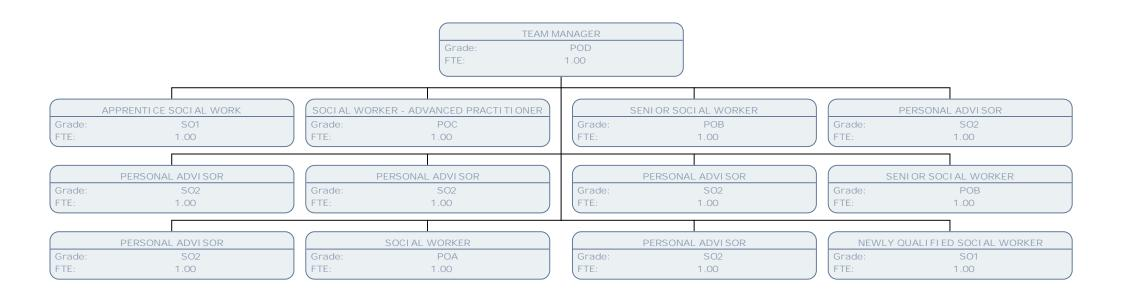




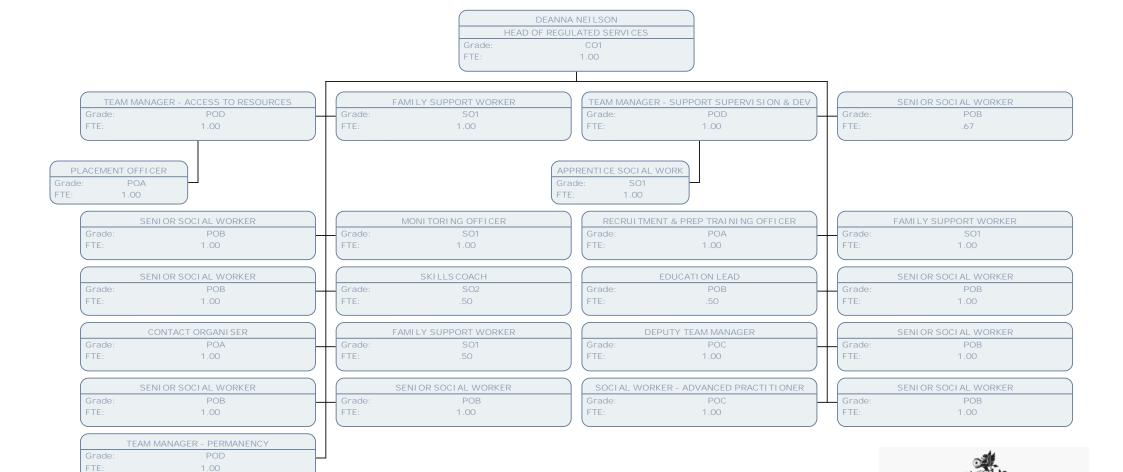




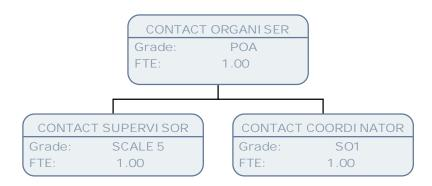




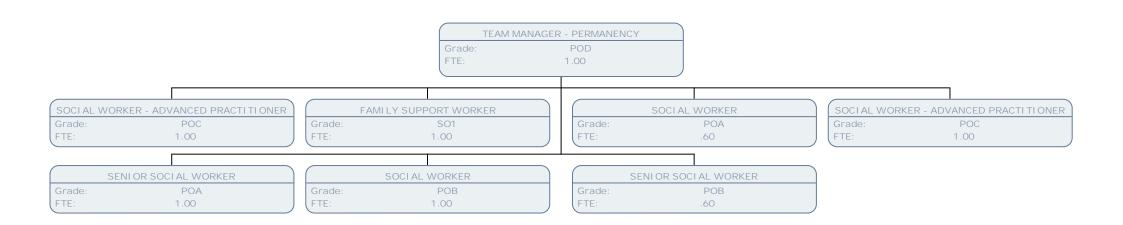




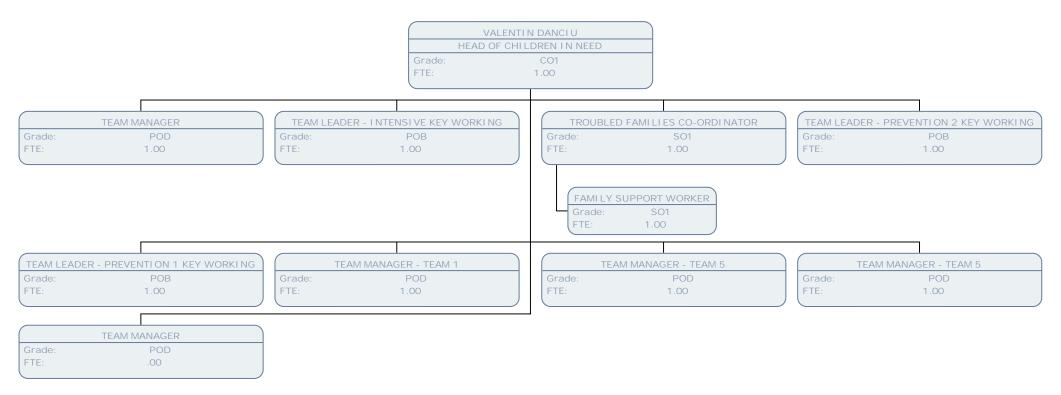
HILLING DON



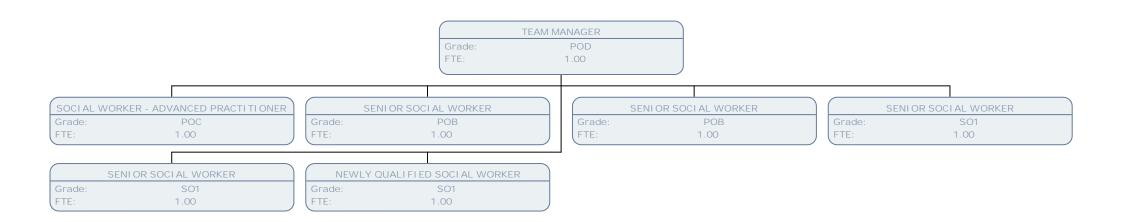




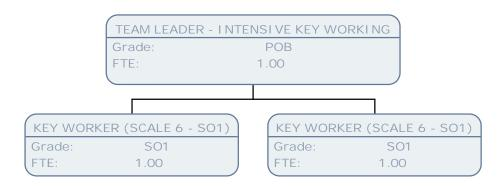














TEAM LEADER - PREVENTION 2 KEY WORKING POB Grade: FTE: 1.00 KEY WORKER (SCALE 6 - SO1) Grade: SO1 Grade: SO1 SO1 SO1 Grade: Grade: FTE: .50 FTE: .50 FTE: 1.00 FTE: 1.00 KEY WORKER (SCALE 6 - SO1) SO1 Grade: FTE: 1.00



TEAM LEADER - PREVENTION 1 KEY WORKING POB Grade: FTE: 1.00 KEY WORKER (SCALE 6 - SO1) SO1 Grade: SO1 SO1 SO1 Grade: Grade: Grade: FTE: 1.00 FTE: 1.00 FTE: 1.00 FTE: 1.00 KEY WORKER (SCALE 6 - SO1) SO1 Grade: FTE: 1.00



TEAM MANAGER - TEAM 1

POD Grade: FTE:

1.00

APPRENTICE SOCIAL WORKER

Grade:

FTE:

1.00

SOCIAL WORKER - ADVANCED PRACTITIONER

Grade: FTE: 1.00 SOCIAL WORKER

POA Grade: FTE: 1.00

NEWLY QUALIFIED SOCIAL WORKER

Grade: FTE: 1.00

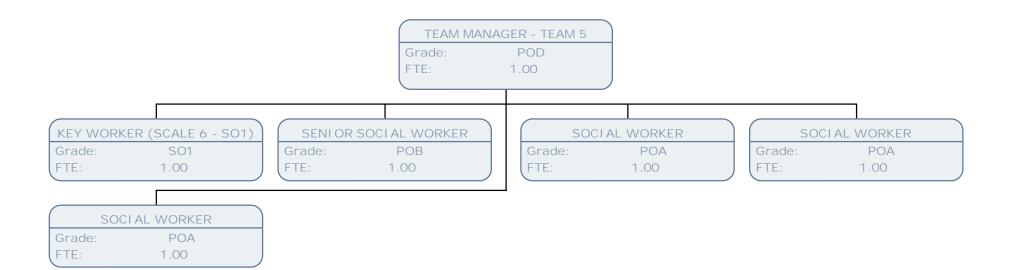
SENI OR SOCI AL WORKER

POB Grade: FTE: 1.00



TEAM MANAGER - TEAM 5 POD Grade: 1.00 FTE: SOCIAL WORKER - ADVANCED PRACTITIONER SOCIAL WORKER NEWLY QUALIFIED SOCIAL WORKER NEWLY QUALIFIED SOCIAL WORKER Grade: POB Grade: Grade: Grade: FTE: 1.00 FTE: 1.00 FTE: 1.00 FTE: 1.00







TEAM MANAGER POD Grade: FTE: .00 SOCIAL WORKER - ADVANCED PRACTITIONER SOCIAL WORKER SOCIAL WORKER SOCIAL WORKER POA POA POA Grade: Grade: Grade: Grade: FTE: .75 FTE: 1.00 FTE: 1.00 FTE: 1.00



ALEXANDRU COMAN

HEAD OF SAFEGUARDING PARTNERSHIP & OA

Grade: CO1

FTE: 1.00

INDEPENDENT DOMESTIC VIOLENCE MANAGER

Grade: POB

FTE: 1.00

Grade: POD

Grade: POD

FTE: 1.00

FTE: 1.00

Grade: POD

FTE: 1.00

FTE: 1.00

FTE: 1.00

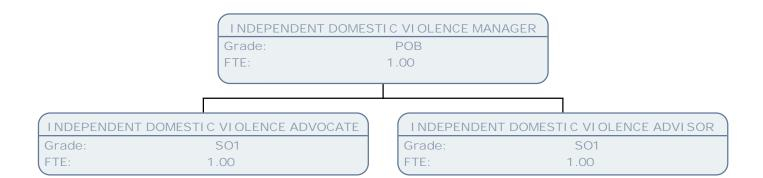
FTE: 1.00

FTE: 1.00

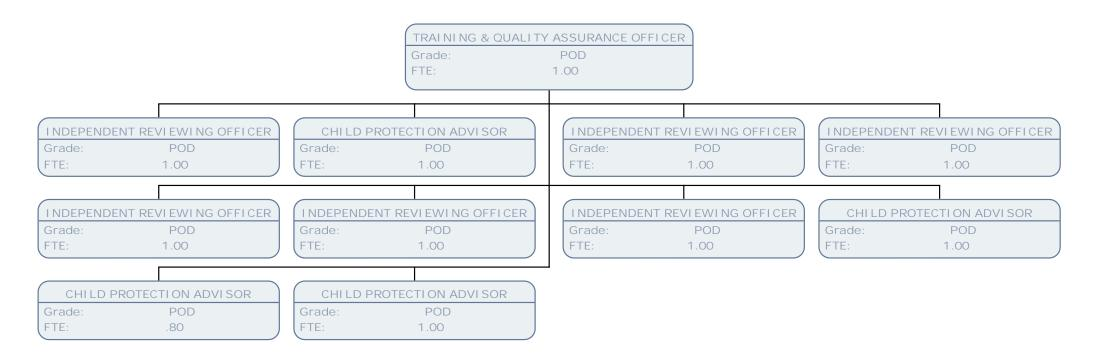
Grade: POD

FTE: 1.00

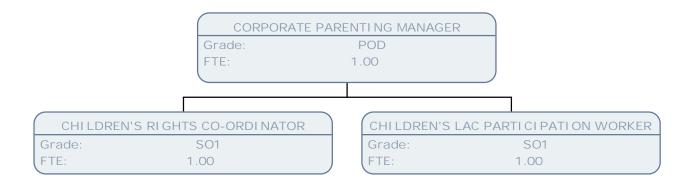




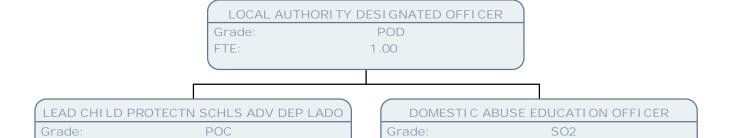












FTE:

1.00

1.00

FTE:



SAFEGUARDING PARTNERSHIP QUAL & IMP MGR POF Grade: FTE: 1.00 LSCB PROJECT & SUPPORT OFFI CER PRACTICE REVIEW MANAGER (ADULTS) PRACTICE REVIEW MANAGER (CHILDREN) SO2 POC POC Grade: Grade: Grade: FTE: .89 FTE: .90 FTE: 1.00



VI KRAM HANSRANI HEAD OF SERVICE - SEND CO2 Grade: FTE: 1.00 EXEC PRINCIPAL EDUCATIONAL PSYCHOLOGIST SEND ADVISORY SERVICE MANAGER SEND SERVICE MANAGER POF Grade: POF Grade: FTE: FTE: 1.00 FTE: 1.00 PRI NCI PAL EDUCATI ONAL PSYCHOLOGI ST

SEDPB

1.00

Grade: FTE:



