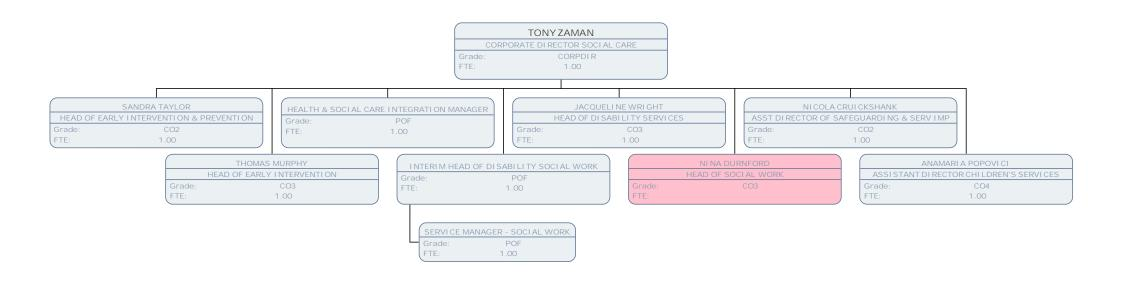
Social Care March 17

Social Care





SANDRA TAYLOR

HEAD OF EARLY INTERVENTION & PREVENTION

Grade: CO2 FTE: 1.00

SERVICE MANAGER - BROKERAGE & DIRECT PAY

Grade: POE

FTE: 1.00

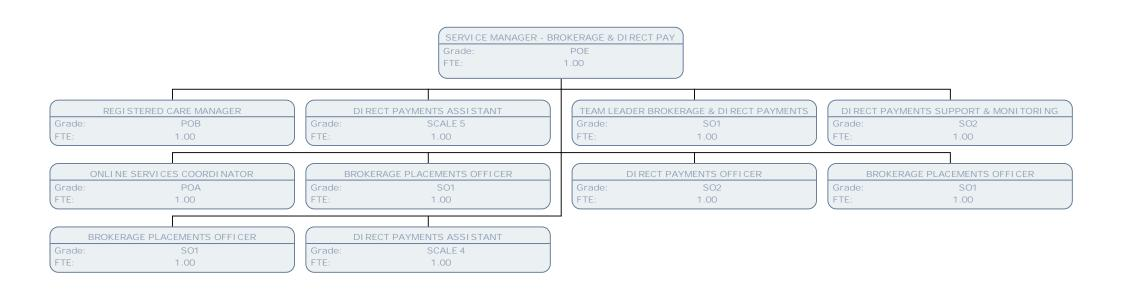
TEAM MANAGER - REABLEMENT

Grade: POD FTE: 1.00

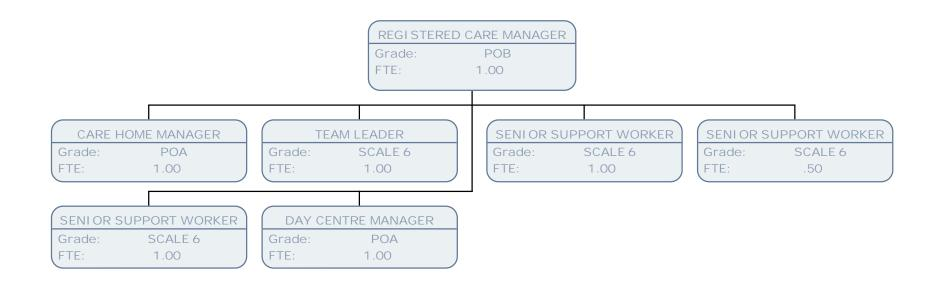
TEAM MANAGER - RESOURCES

Grade: POD FTE: 1.00

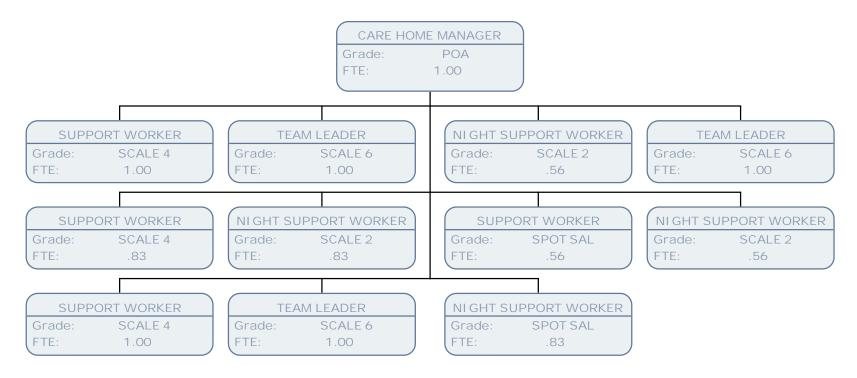




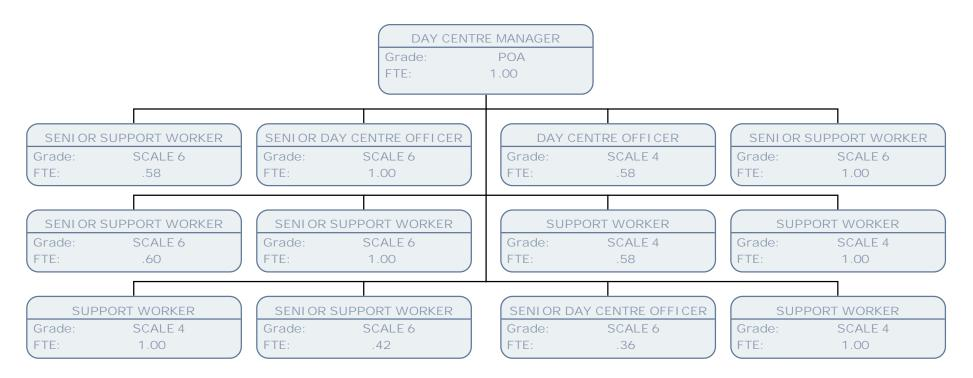




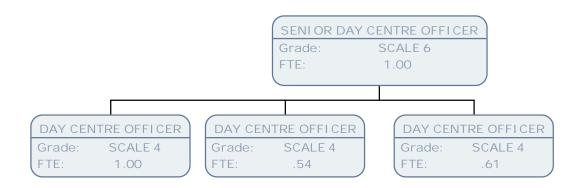




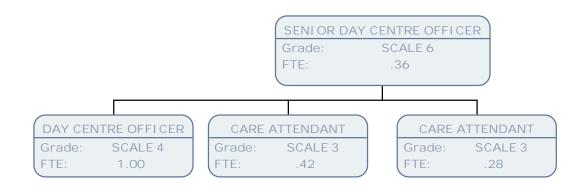




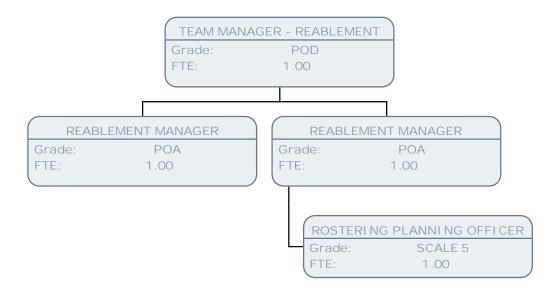




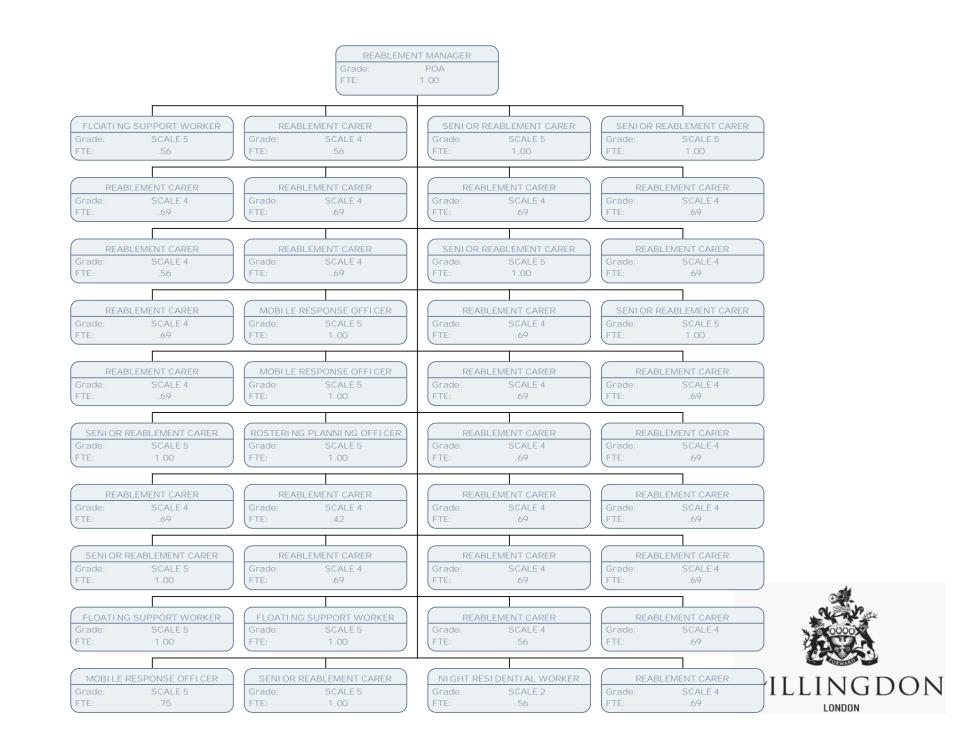












TEAM MANAGER - RESOURCES

Grade: POD FTE: 1.00

REGISTERED CARE HOME MANAGER

Grade: POA FTE: 1.00

REGISTERED MANAGER

Grade: POB FTE: 1.00

SUPPORTED HOUSING MANAGER

Grade: POA FTE: 1.00

REGISTERED CARE HOME MANAGER

Grade: POA FTE: 1.00

REGISTERED CARE HOME MANAGER

Grade: POB FTE: 1.00



REGISTERED CARE HOME MANAGER POA Grade: FTE: 1.00 NIGHT RESIDENTIAL WORKER RESI DENTI AL CARE WORKER RESIDENTIAL CARE WORKER RESIDENTIAL CARE WORKER SCALE 2 SCALE 4 SCALE 4 SCALE 4 Grade: Grade: Grade: FTE: FTE: FTE: .69 .69 .56 FTE: RESIDENTIAL CARE WORKER RESIDENTIAL CARE WORKER NI GHT RESI DENTI AL WORKER TEAM LEADER Grade: SCALE 4 Grade: SCALE 4 Grade: SCALE 2 Grade: SCALE 6 FTE: 1.00 FTE: .17 FTE: .83 FTE: 1.00 TEAM LEADER RESI DENTI AL CARE WORKER RESIDENTIAL CARE WORKER RESIDENTIAL CARE WORKER SCALE 6 SCALE 4 SCALE 4 SCALE 4 Grade: Grade: Grade: Grade: FTE: 1.00 FTE: 1.00 FTE: 1.00 FTE: .56 NIGHT RESIDENTIAL WORKER NIGHT RESIDENTIAL WORKER RESIDENTIAL CARE WORKER RESIDENTIAL CARE WORKER Grade: SCALE 2 Grade: SCALE 4 Grade: SCALE 2 Grade: SCALE 4 FTE: FTE: .69 FTE: FTE: 1.00 RESIDENTIAL CARE WORKER RESIDENTIAL CARE WORKER RESIDENTIAL CARE WORKER RESIDENTIAL CARE WORKER Grade: SCALE 4 SCALE 4 SCALE 4 SCALE 4 Grade: Grade: Grade: FTE: .69 FTE: 1.00 FTE: 1.00 FTE: 1.00 NI GHT RESI DENTI AL WORKER TEAM LEADER TEAM LEADER RESIDENTIAL CARE WORKER Grade: SCALE 6 SCALE 6 SCALE 4 Grade: SCALE 2 Grade: Grade:

FTE:

.69

FTE:

1.00

FTE:

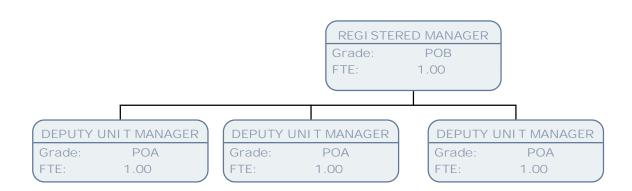
RESI DENTI AL CARE WORKER

1.00

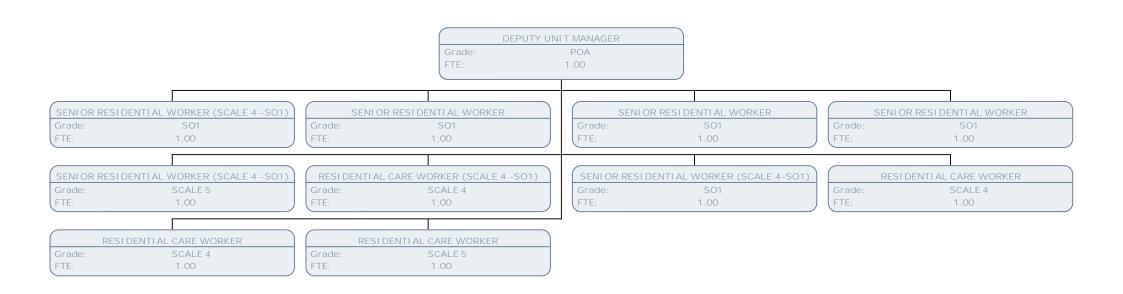
Grade: SCALE 4 FTE: 1.00

FTE:

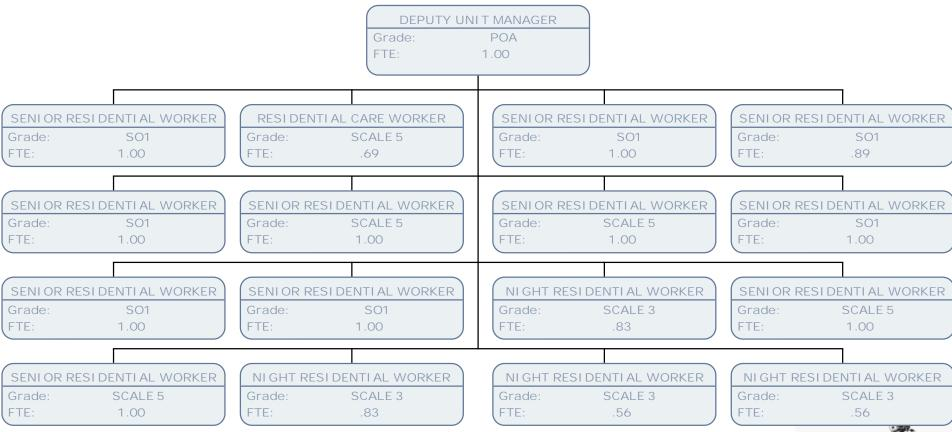




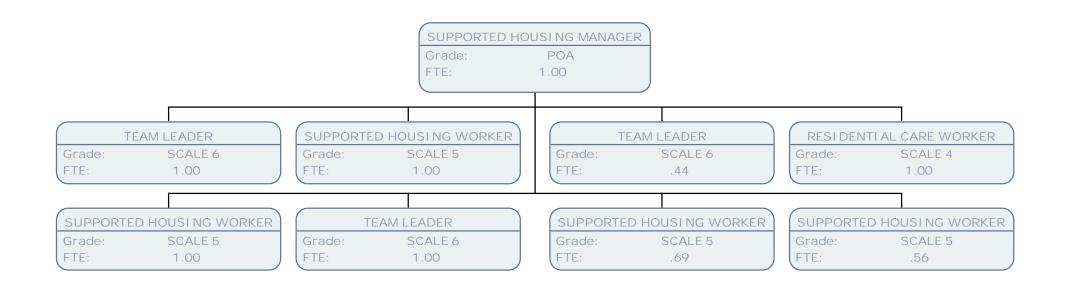














REGISTERED CARE HOME MANAGER

POA Grade: FTE: 1.00

TEAM LEADER

SCALE 6 Grade:

FTE: 1.00 RESIDENTIAL CARE WORKER

Grade: SCALE 4

FTE: .83 TEAM LEADER

SCALE 6 Grade:

FTE: 1.00 NIGHT RESIDENTIAL WORKER

Grade: SCALE 2

FTE: .56

RESIDENTIAL CARE WORKER

Grade: SCALE 4

FTE: .83 RESIDENTIAL CARE WORKER

Grade: SCALE 4

FTE: 1.00 RESIDENTIAL CARE WORKER

Grade: SCALE 4

FTE: .83 RESIDENTIAL CARE WORKER

Grade: SCALE 4 FTE: 1.00

RESIDENTIAL CARE WORKER

SCALE 4 Grade:

FTE: .64 RESIDENTIAL CARE WORKER

Grade: SCALE 4

FTE: 1.00 TEAM LEADER

Grade: SCALE 6

FTE: .44 RESIDENTIAL CARE WORKER

Grade: SCALE 4

FTE: 1.00

RESIDENTIAL CARE WORKER

SCALE 4 Grade:

FTE: 1.00 RESIDENTIAL CARE WORKER

Grade: SCALE 4

FTE: 1.00 TEAM LEADER

SCALE 6 Grade:

FTE: .69 RESIDENTIAL CARE WORKER

SCALE 4 Grade: FTE: 1.00

NIGHT RESIDENTIAL WORKER

SCALE 2 Grade:

FTE:

.83

NIGHT RESIDENTIAL WORKER

Grade: SCALE 2

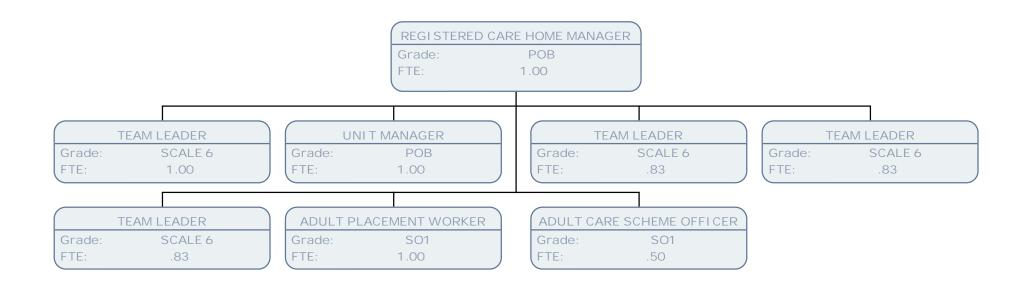
FTE: .56 TEAM LEADER

SCALE 6 Grade:

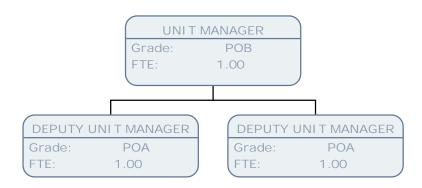
FTE: 1.00 NIGHT RESIDENTIAL WORKER

SCALE 2 Grade: FTE:

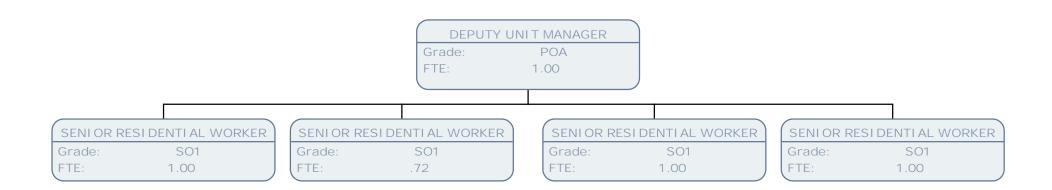




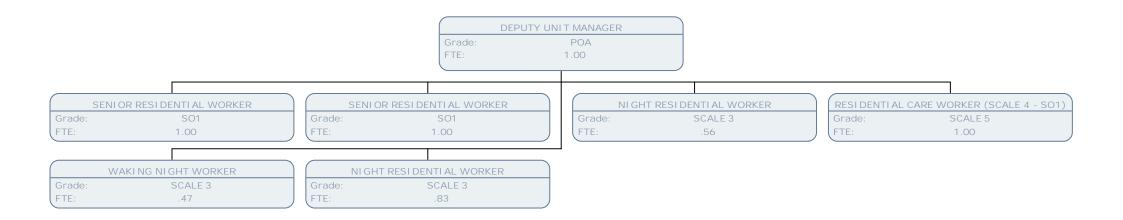




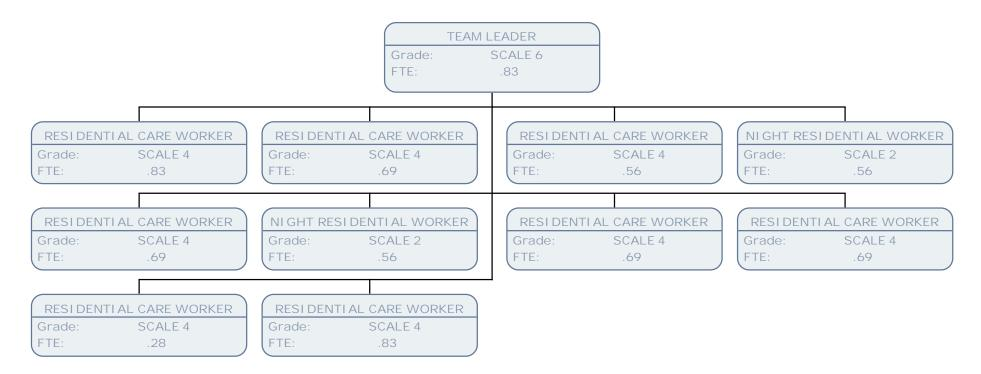









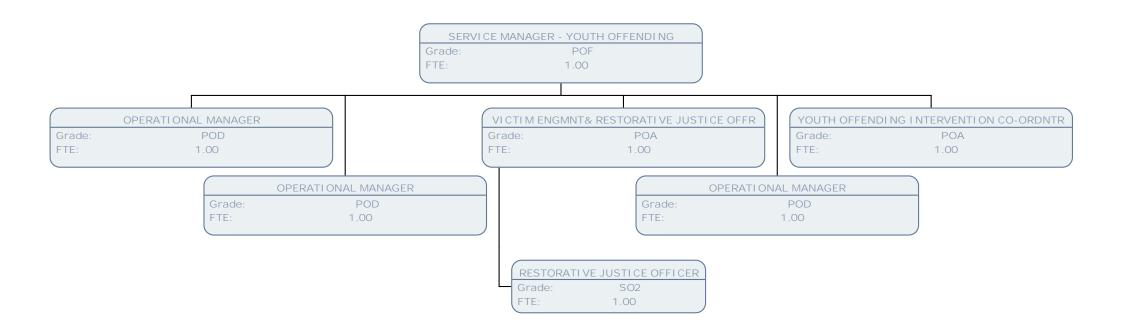




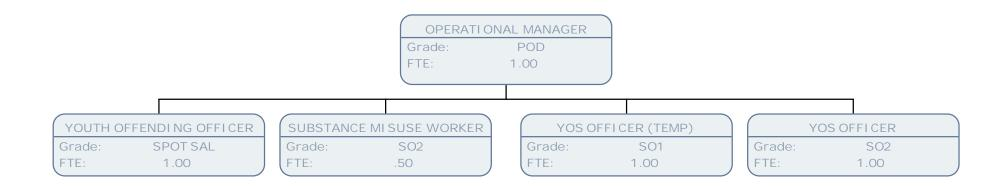




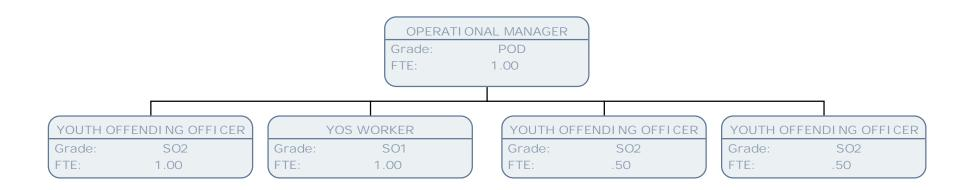




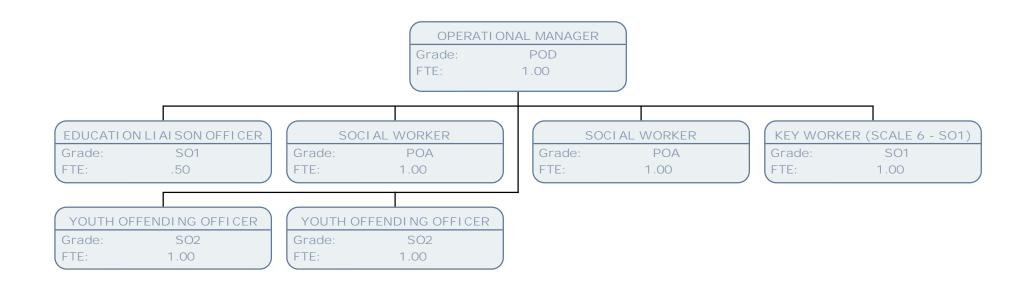














SERVICE MANAGER - KEY WORKING

Grade: POF

FTE: 1.00

EARLY SUPPORT OFFICER - KEY WORKING

Grade: POA FTE: 1.00

TEAM LEADER - PARTICIPATION KEY WORKING

Grade: POB FTE: 1.00

TEAM LEADER - INTENSIVE KEY WORKING

Grade: POB FTE: 1.00

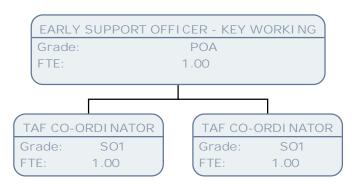
TEAM LEADER - PREVENTI ON 2 KEY WORKING

FTE: 1.00

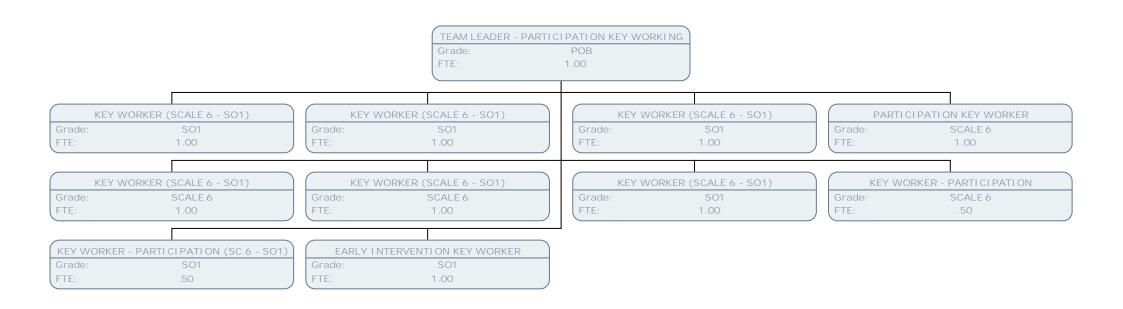
TEAM LEADER - PREVENTI ON 1 KEY WORKING

Grade: POB FTE: 1.00

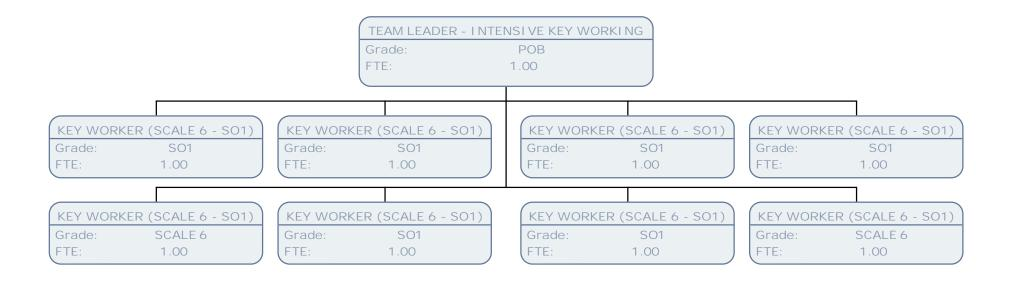




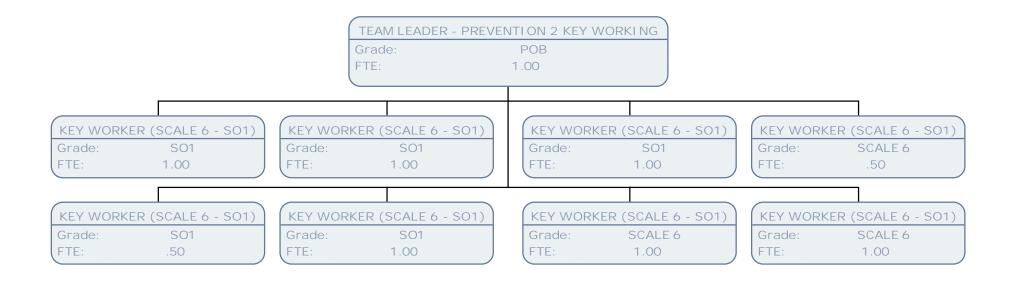




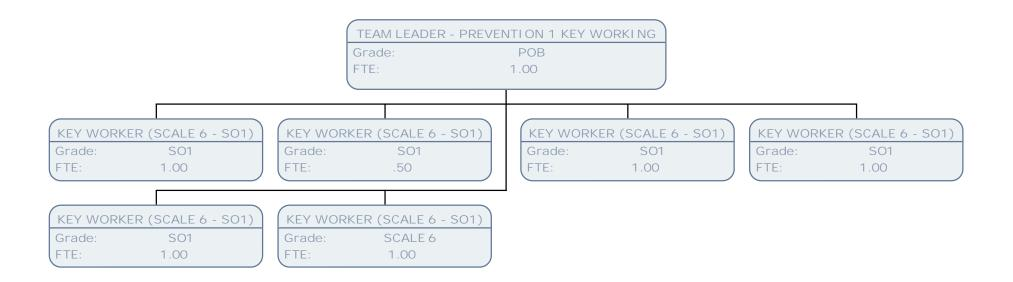




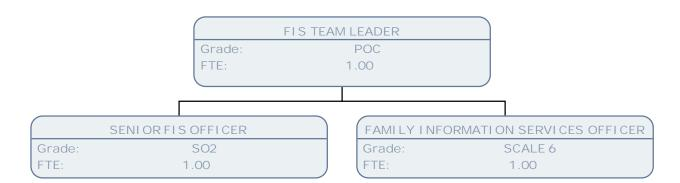














FAMILY INFORMATION SERVICES OFFICER

Grade: SCALE 6

FTE: 1.00

FAMILY INFORMATION SERVICES OFFICER

Grade: SCALE 6
FTE: .58

INFORMATION OFFICER
Grade: SCALE 6

Grade: SCALE FTE: .81

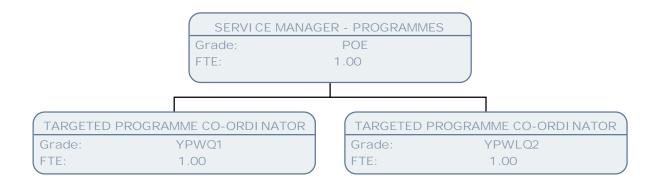
FAMILY INFORMATION SERVICES OFFICER

Grade: SCALE 6 FTE: .58 PARENTAL CHILDCARE ADVISER

Grade: SCALE 6

FTE: 1.00

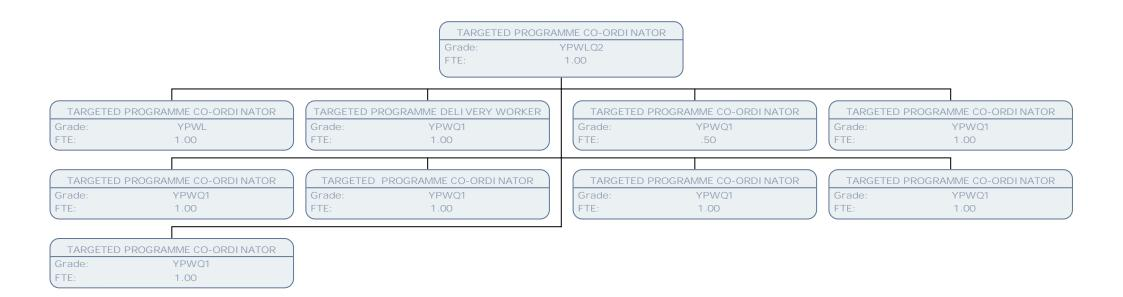






TARGETED PROGRAMME CO-ORDI NATOR YPWQ1 Grade: FTE: 1.00 PROGRAMME DELIVERY WORKER PROGRAMME DELIVERY WORKER PROGRAMME DELIVERY WORKER PROGRAMME DELIVERY WORKER YSW1 YSW Grade: Grade: YSW1 Grade: Grade: YSW1 .25 FTE: FTE: .25 FTE: .25 FTE: .25







Grade: YPWL FTE: 1.00

TARGETED PROGRAMME CO-ORDI NATOR

TARGETED PROGRAMME DELIVERY COUNSELLOR

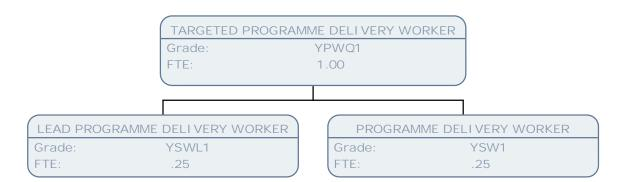
Grade: YSTAC5

FTE: .50

LEAD PROGRAMME DELIVERY COUNSELLOR

Grade: YSTAC5 FTE: .50







TARGETED PROGRAMME CO-ORDI NATOR
Grade: YPWQ1
FTE: .50

TARGETED LEAD PROGRAMME DELI VERY WORKER
Grade: YSTAC2
FTE: .50

FTE: .50

TARGETED PROGRAMME CO-ORDI NATOR
Grade: YSTAC2
FTE: .50

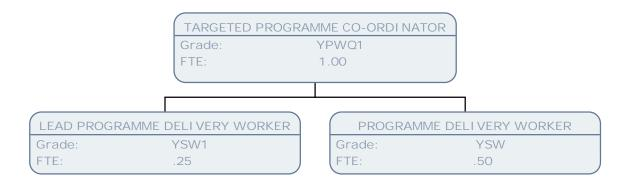
FTE: .25

FTE: .25











Grade: YPWQ1 FTE: 1.00

PROGRAMME DELIVERY WORKER

Grade: YSW1

FTE: .25

LEAD PROGRAMME DELIVERY WORKER

Grade: YSWL2

FTE: .25

PROGRAMME DELIVERY WORKER

Grade: YSW1 FTE: .25

PROGRAMME DELIVERY WORKER

Grade: YSW1 FTE: .25



Grade: YPWQ1 FTE: 1.00

DRI VER

Grade: SCALE 5 FTE: 1.00

LEAD PROGRAMME DELIVERY WORKER

Grade: YSTAC2 FTE: .25 PROGRAMME DELIVERY WORKER

Grade: YSW1 FTE: .25

PROGRAMME DELI VERY WORKER

Grade: YSW1 FTE: .25

PROGRAMME DELI VERY WORKER

Grade: YSW FTE: .25



Grade: YPWQ1 FTE: 1.00

LEAD PROGRAMME DELIVERY WORKER

Grade: YSWL2

FTE: .25

PROGRAMME DELIVERY WORKER

Grade: YSW1 FTE: .25

PROGRAMME DELIVERY WORKER

Grade: YSW1 FTE: .25

PROGRAMME DELIVERY WORKER

Grade: YSW FTE: .25



Grade: YPWQ1 FTE: 1.00

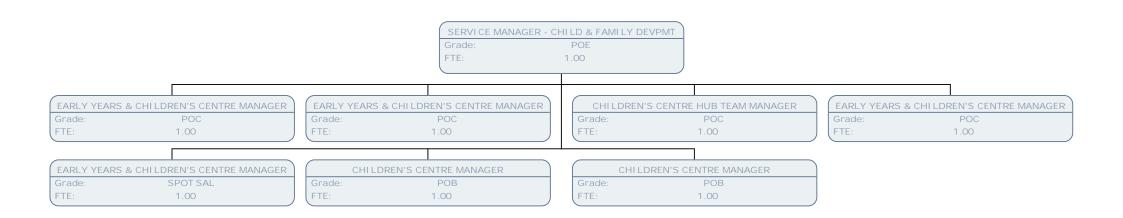
TARGETED PROGRAMME DELIVERY WORKER

Grade: YSW1 FTE: .25 PROGRAMME DELI VERY WORKER

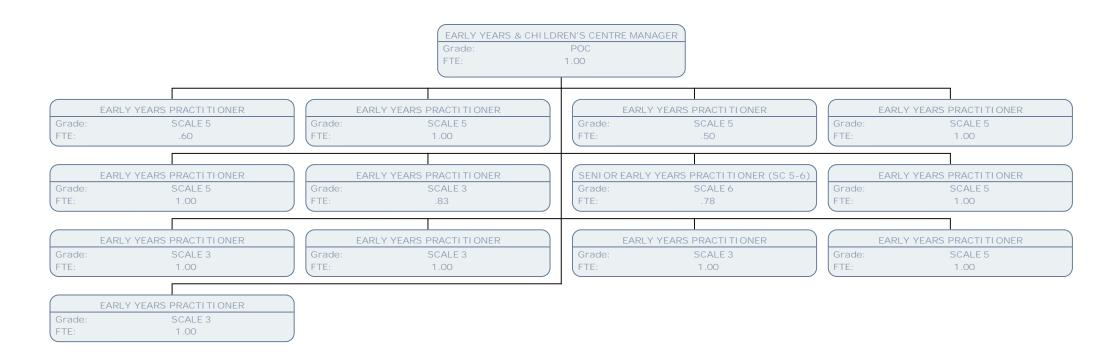
Grade: YSW1 FTE: .25 PROGRAMME DELIVERY WORKER

Grade: YSW FTE: .25

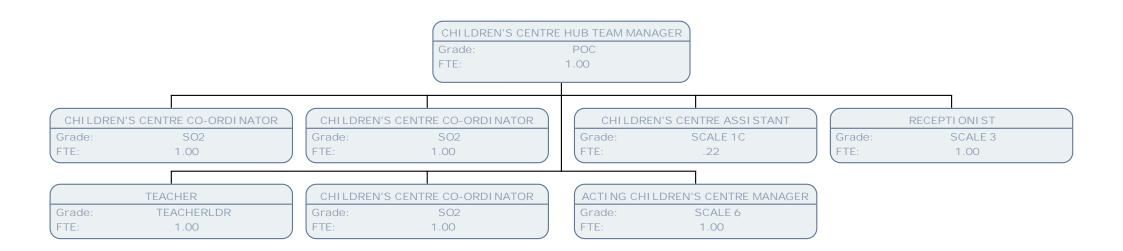




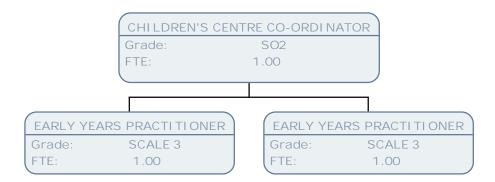








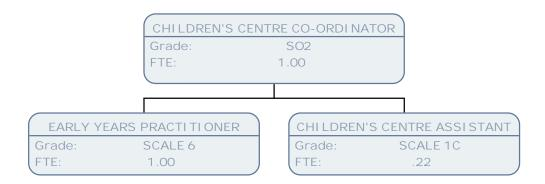




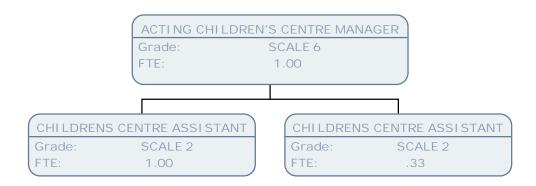


CHILDREN'S CENTRE CO-ORDI NATOR S02 Grade: FTE: 1.00 RECEPTION/OUTREACH WORKER EARLY YEARS PRACTITIONER EARLY YEARS PRACTITIONER EARLY YEARS PRACTITIONER SCALE 4 SCALE 3 SCALE 3 SCALE 3 Grade: Grade: Grade: Grade: FTE: 1.00 FTE: 1.00 FTE: .56 FTE: 1.00

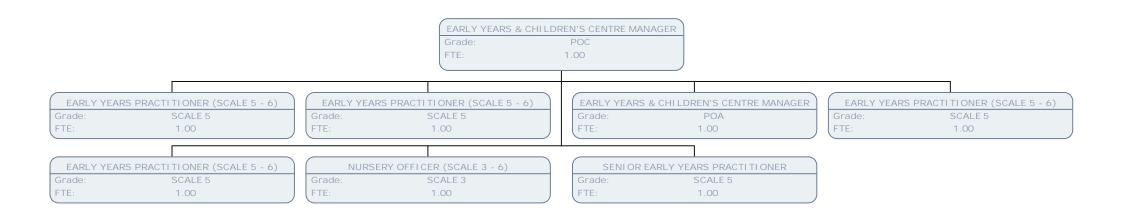




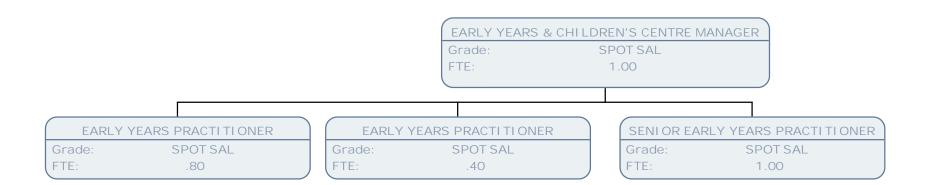


















SERVICE MANAGER - SOCIAL WORK

POF Grade: 1.00 FTE:

TEAM MANAGER - (REVIEWING) TEAM MANAGER - DISABILITIES ADULTS

POD Grade: FTE: 1.00

Grade: POD FTE: 1.00

TEAM MANAGER - SOCI AL WORK

POD Grade: FTE: 1.00

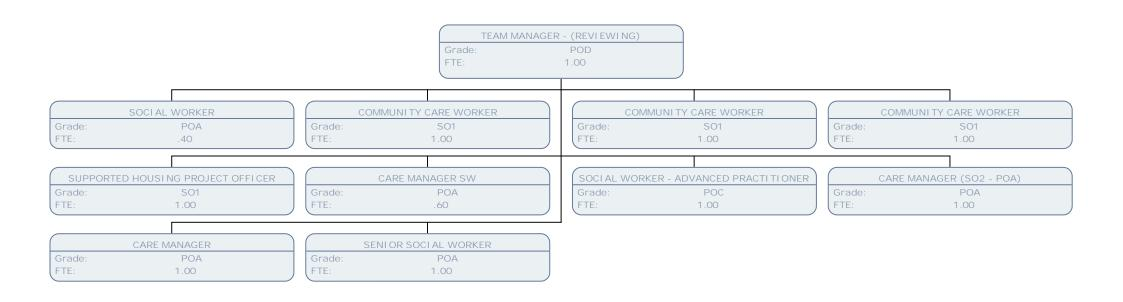
TEAM MANAGER - (SOCIAL CARE 18+)

POD Grade: FTE: 1.00

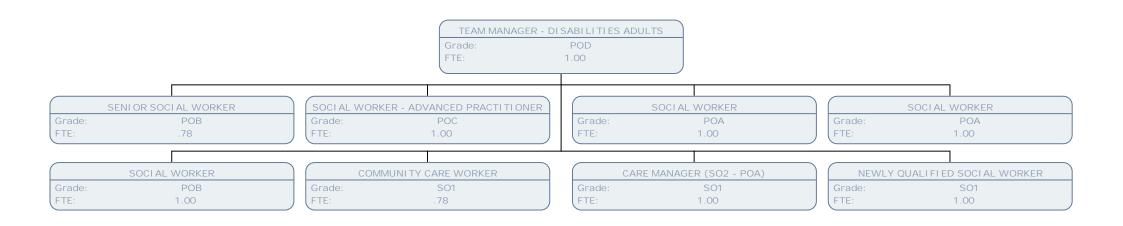
TEAM MANAGER - SOCIAL WORK

POD Grade: FTE: 1.00

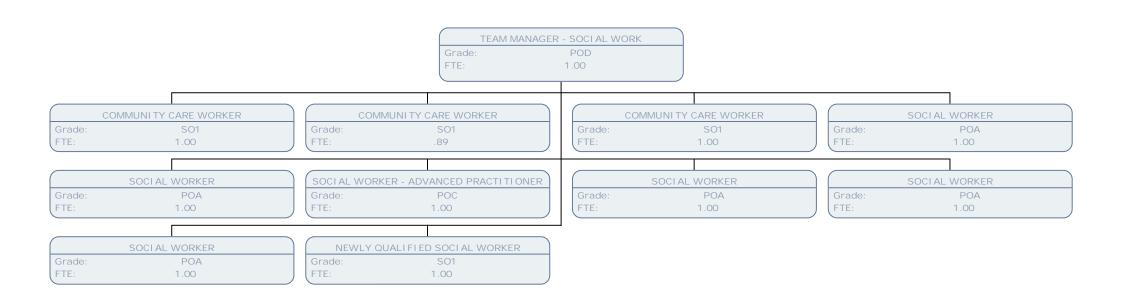




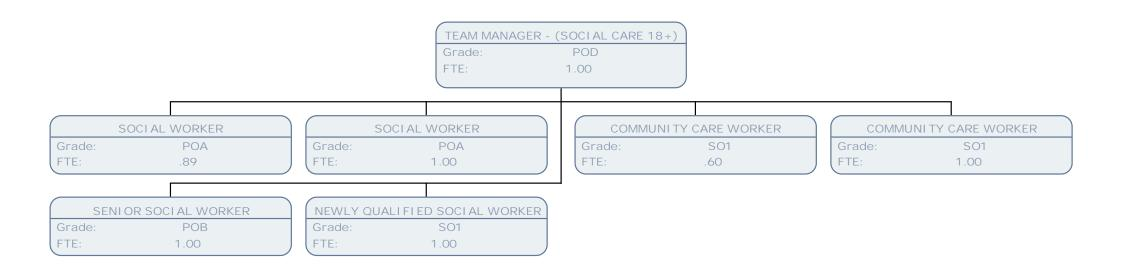


















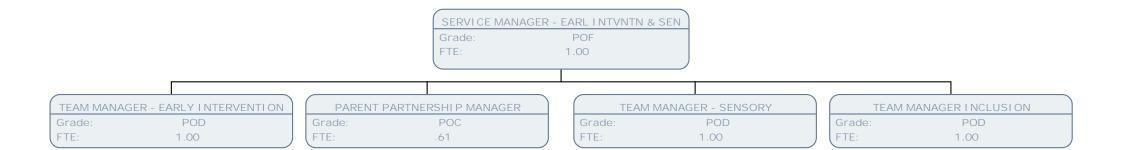


JACQUELI NE WRI GHT HEAD OF DISABILITY SERVICES Grade: 1.00 FTE: TEAM MANAGER - PASSENGER TRANSPORT SERVICE MANAGER - EARL INTVNTN & SEN TEAM MANAGER - SEN POF POD Grade: Grade: Grade: FTE: FTE: 1.00 FTE: 1.00 1.00

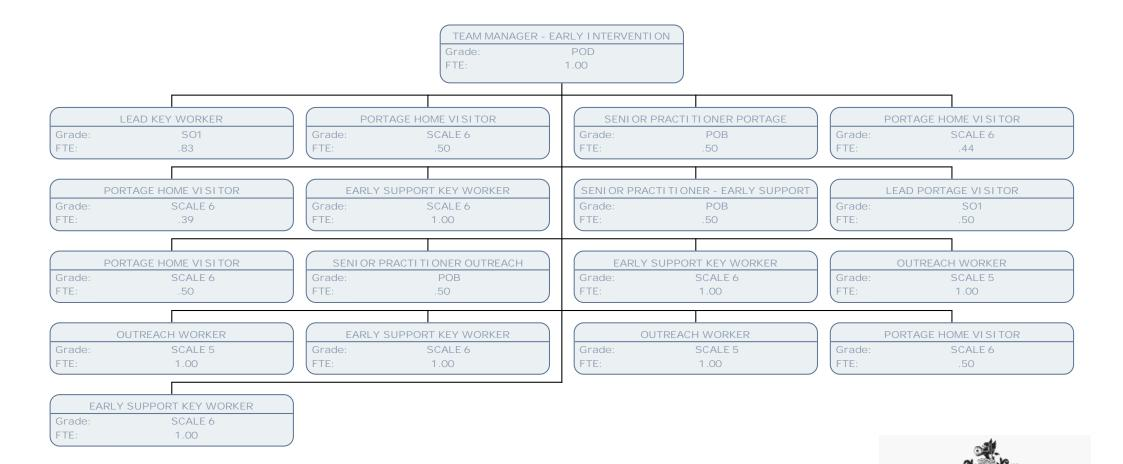


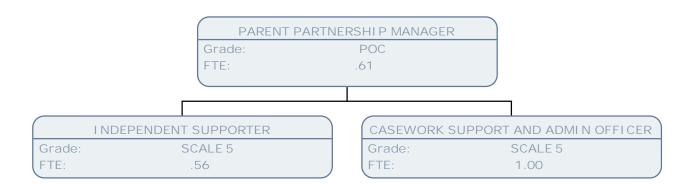





















Grade: POB FTE: 1.00

COMMUNITY CARE WORKER

Grade: SO1 FTE: .39 COMMUNITY CARE WORKER

Grade: SO1 FTE: .44 COMMUNITY CARE WORKER

Grade: SO1 FTE: .50

REHABILITATION OFFICER

Grade: SO2 FTE: 1.00

SENIOR REHABILITATION OFFICER

Grade: POA FTE: 1.00



SENI OR PRACTI TI ONER (SENSORY)

Grade: SEADV FTE: 1.00

SPECIALIST VI ASSISTANT

Grade: SO1
FTE: .83

VI SUAL IMPAIRMENT SPECIALIST TEACHER

Grade: SEADV
FTE: 1.00

VI SUAL I MPAI RMENT SPECIALI ST TEACHER

Grade: SEADV

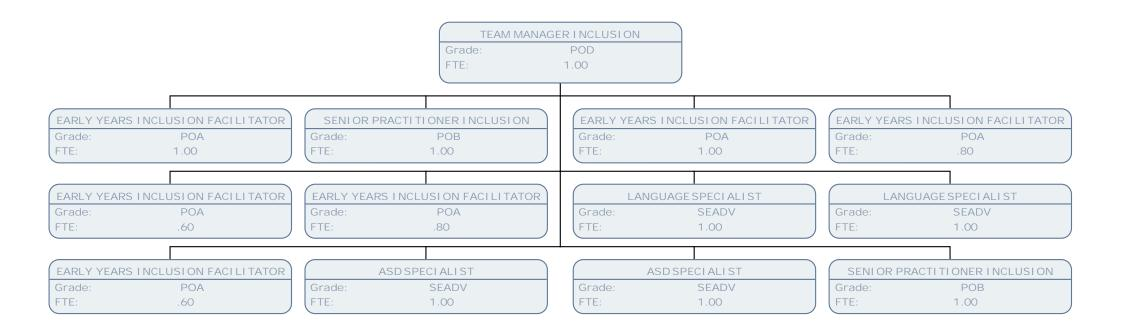
FTE: 1.00

HI SPECIALIST TEACHER

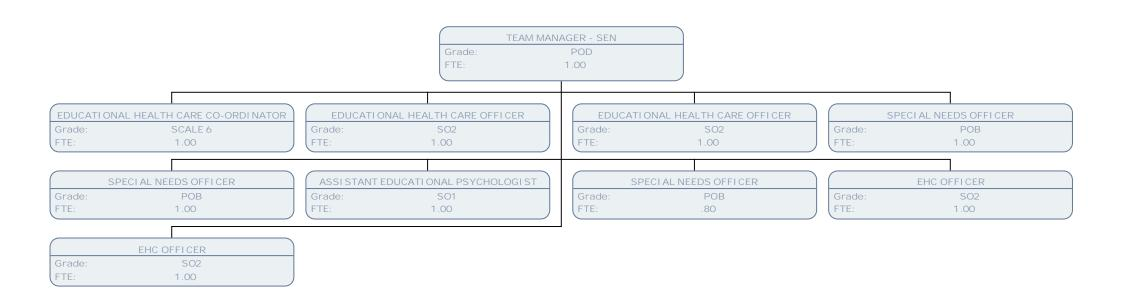
Grade: SEADV

FTE: .60

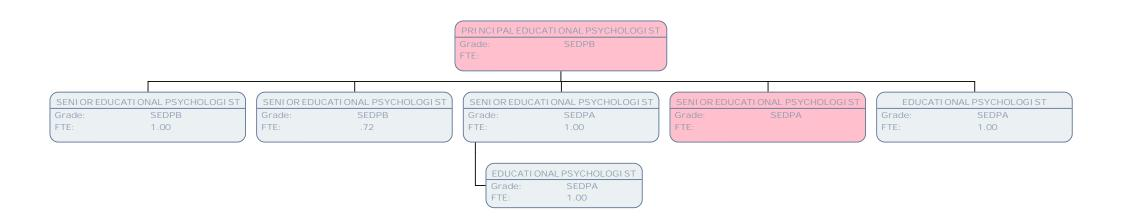




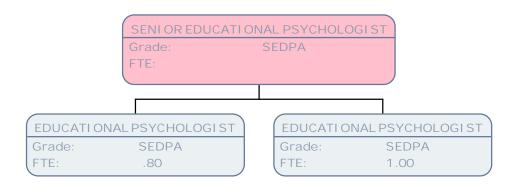




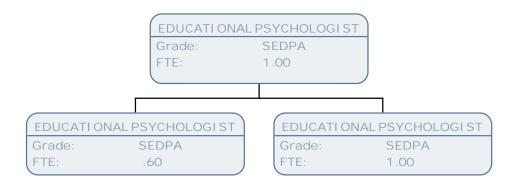














NI NA DURNFORD

HEAD OF SOCI AL WORK

Grade: CO3

FTE:

TEAM MANAGER

SERVI CE MANAGER - OPS

Grade: POF

Grade: POF

Grade: POF

Grade: POF

1.00

FTE:

FTE:

FTE:

1.00



1.00

TEAM MANAGER

Grade: POD

FTE: 1.00

CARE MANAGER OT

Grade: POA
FTE: 1.00

CCCUPATIONAL THERAPIST PRACTICE SUPVSR

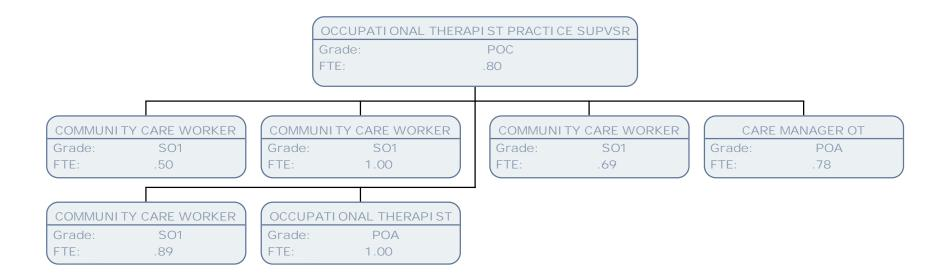
Grade: POC
FTE: .80

OCCUPATIONAL THERAPIST PRACTICE SUPERVSR

Grade: POC
FTE: 1.00









SERVICE MANAGER - OPS

Grade: POF FTE: 1.00

TEAM MANAGER - SOCIAL WORK

Grade: POD

FTE: 1.00

TEAM MANAGER - SOCIAL WORK

Grade: POD

FTE: .89

TEAM MANAGER - SOCI AL WORK

Grade: POD

FTE: 1.00

TEAM MANAGER - SOCIAL WORK

Grade: POD FTE: 1.00

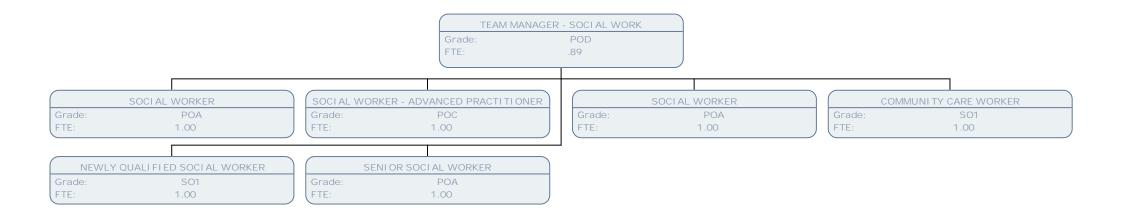
TEAM MANAGER - SOCIAL WORK

Grade: POD FTE: 1.00

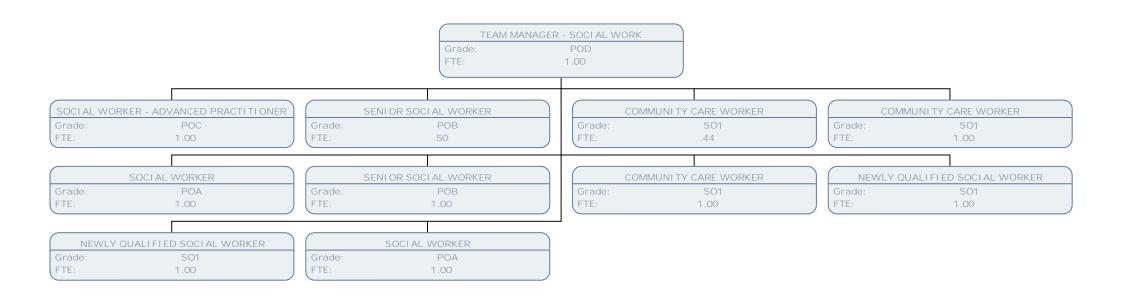




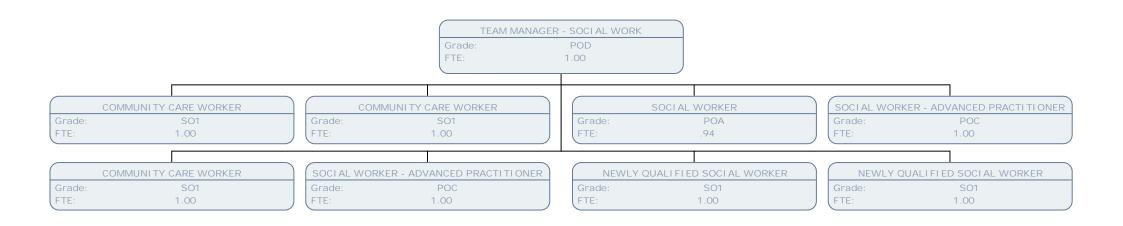








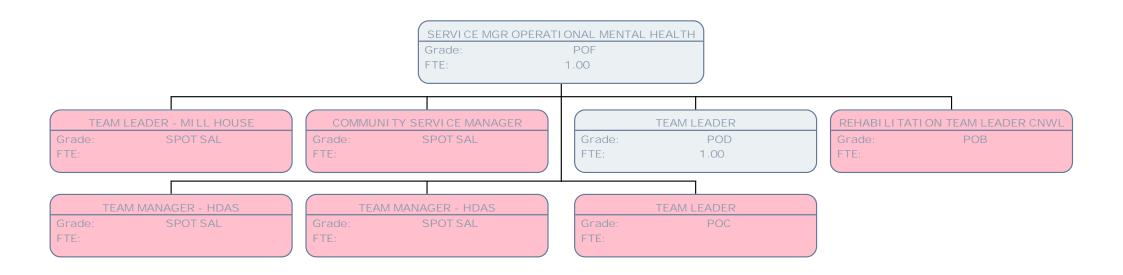




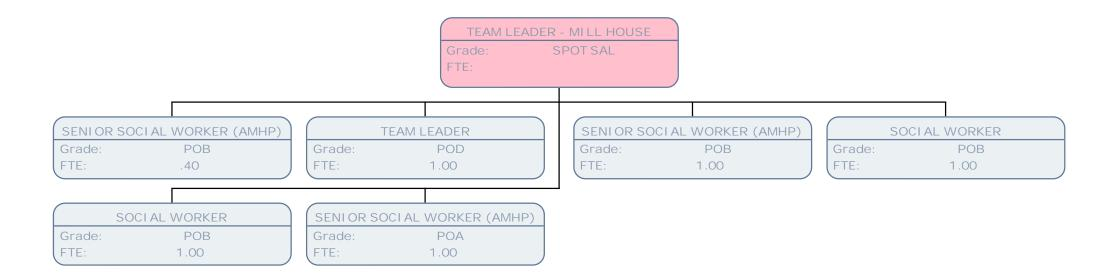














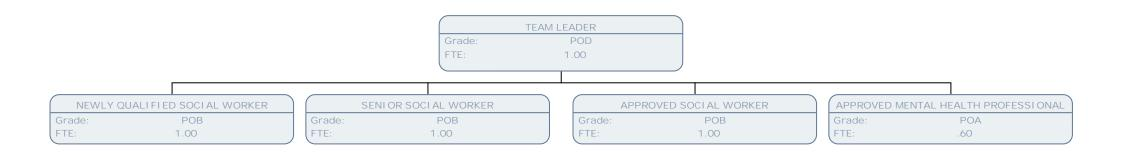


Grade: POD FTE: 1.00

SENIOR SOCIAL WORKER (AMHP)

Grade: S01 FTE: 1.00

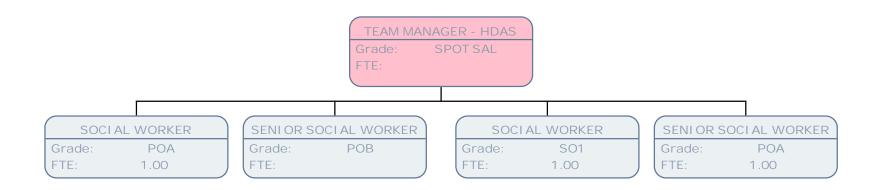




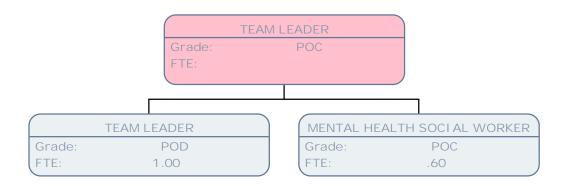


REHABILITATION TEAM LEADER CNWL FTE: NEWLY QUALIFIED SOCIAL WORKER SENIOR SOCIAL WORKER (AMHP) SENIOR SOCIAL WORKER (AMHP) NEWLY QUALIFIED SOCIAL WORKER Grade: POA POB POA S01 Grade: Grade: Grade: FTE: .62 FTE: FTE: FTE: 1.00 1.00 1.00

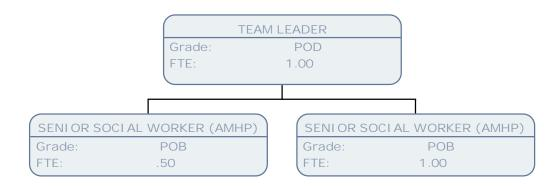




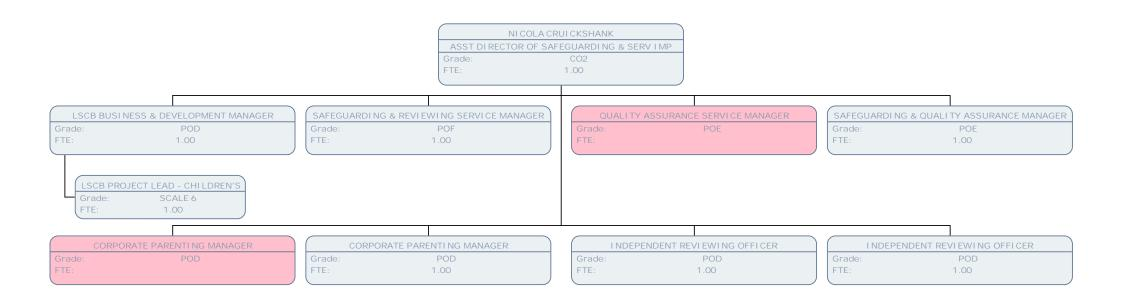




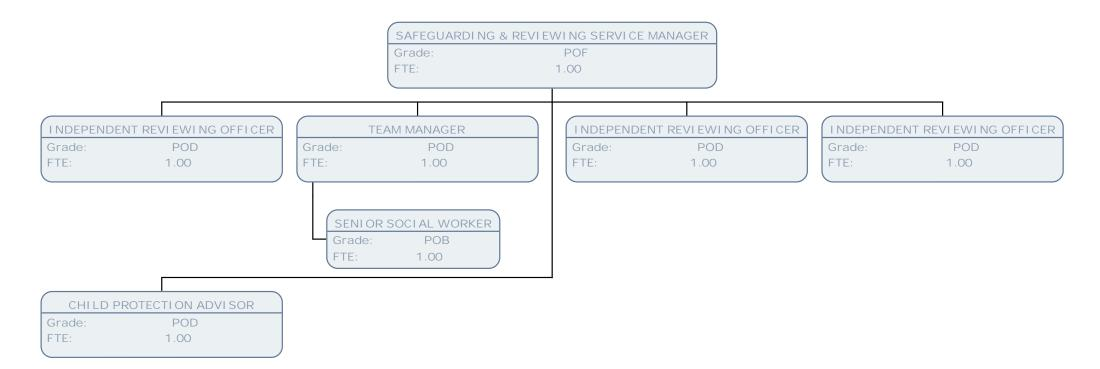




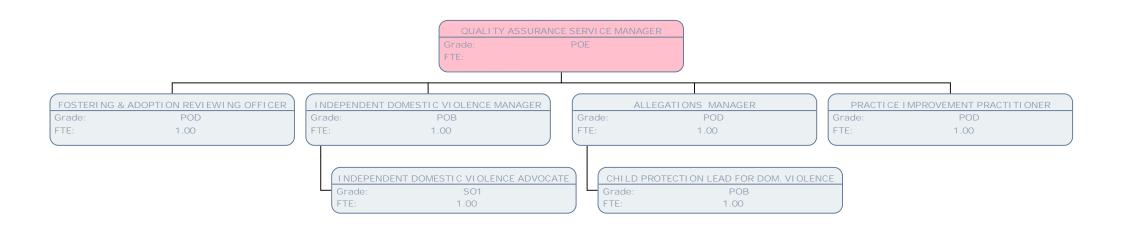









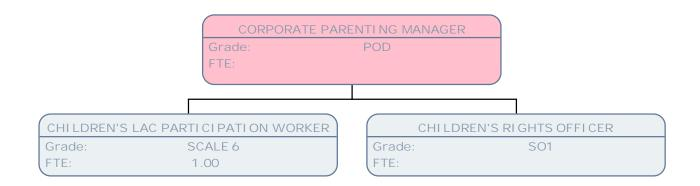














ANAMARI A POPOVI CI

ASSISTANT DI RECTOR CHI LDREN'S SERVI CES

CO4 Grade: FTE: 1.00

JANI CE ALTENOR

SERVICE MANAGER - CHILDREN'S SOCIAL WORK

FTE: 1.00 VANESSA STRANG

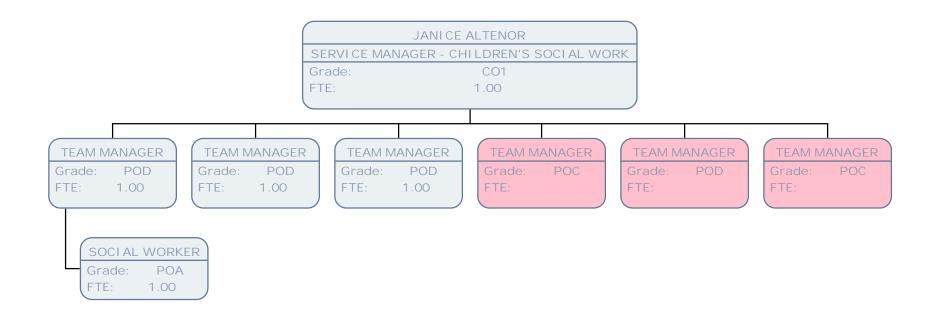
SERVICE MANAGER - FOSTERING & ADOPTION

Grade: FTE: 1.00 ZAFER YILKAN

SERVICE MANAGER - CHILDREN IN CARE

Grade: FTE: 1.00







TEAM MANAGER

Grade: POD

FTE: 1.00

SENIOR SOCIAL WORKER

Grade: POB FTE: 1.00

SOCIAL WORKER - ADVANCED PRACTITIONER

Grade: POC FTE: 1.00

NEWLY QUALIFIED SOCIAL WORKER

 Grade:
 SO1

 FTE:
 1.00



TEAM MANAGER

Grade: POD

FTE: 1.00

SOCIAL WORKER - ADVANCED PRACTITIONER

Grade: POC FTE: .75 SENIOR SOCIAL WORKER

Grade: POA FTE: 1.00 SENI OR SOCI AL WORKER

Grade: POB FTE: 1.00 SENI OR SOCI AL WORKER

Grade: POB FTE: 1.00

SENI OR SOCI AL WORKER

Grade: POB FTE: 1.00



