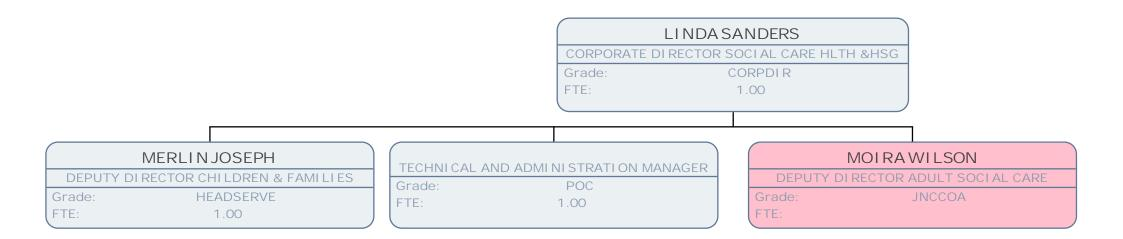
# Social Care & Health Chart March 13

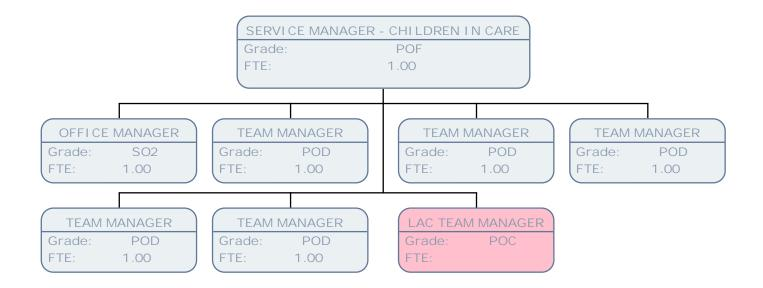
# **Social Care and Health**



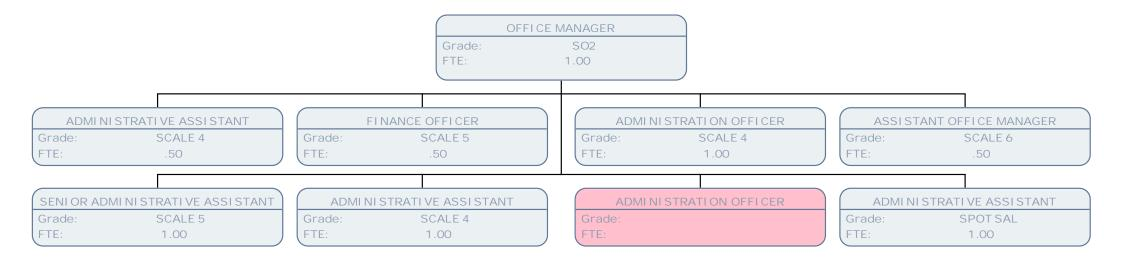


MERLI N JOSEPH DEPUTY DI RECTOR CHILDREN & FAMILIES Grade: HEADSERVE FTE: 1.00 SERVICE MANAGER - CHILDREN IN CARE SERVICE MANAGER - SAFEGUARDING CHILDREN SERVICE MANAGER - YOUTH OFFENDING SERVICE MANAGER - FOSTERING & ADOPTION POF Grade: Grade: POF Grade: Grade: FTE: 1.00 FTE: 1.00 FTE: 1.00 FTE: 1.00 SERVICE MANAGER - HILLINGDON FAMILIES FTE: 1.00 INTENSIVE FAMILY SUPPORT WORKER Grade: FTE: 1.00

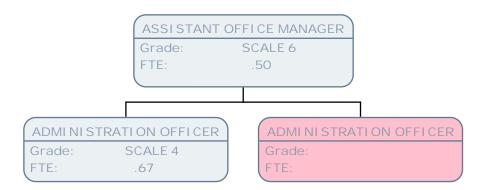




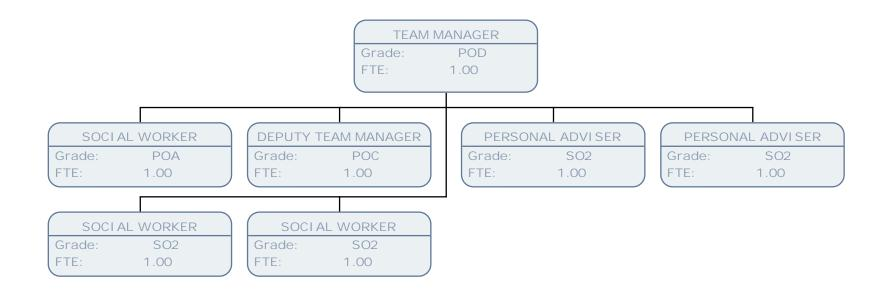














### DEPUTY TEAM MANAGER

POC Grade: FTE: 1.00

SOCIAL SERVICES OFFICER

Grade: SO1 1.00

FTE:

SOCIAL WORKER

Grade: SO1 1.00 FTE:

PERSONAL ADVISER

Grade: SO2

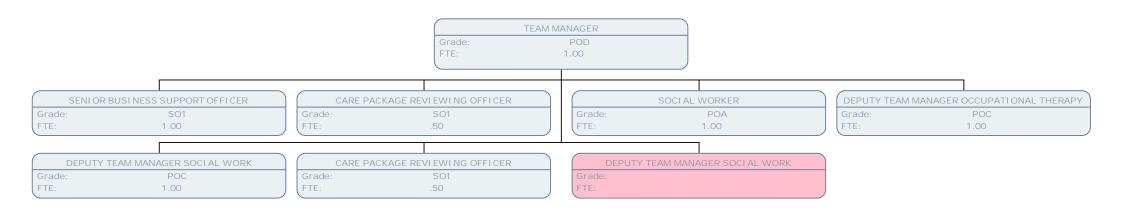
FTE: .50 SOCIAL WORKER (SO1 - SO2)

Grade: S01 FTE: 1.00

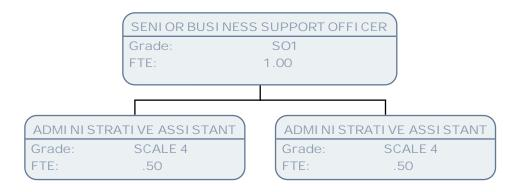
PERSONAL ADVISOR

SO2 Grade: FTE: 1.00













1.00

FTE:



DEPUTY TEAM MANAGER SOCI AL WORK

POC

Grade: FTE: 1.00

SENI OR SOCI AL WORKER POA 1.00

SOCIAL WORKER Grade: POA

FTE: 1.00 SOCIAL WORKER

S02 Grade: FTE: 1.00

REGISTERED MANAGER CHILDREN'S SERVICES

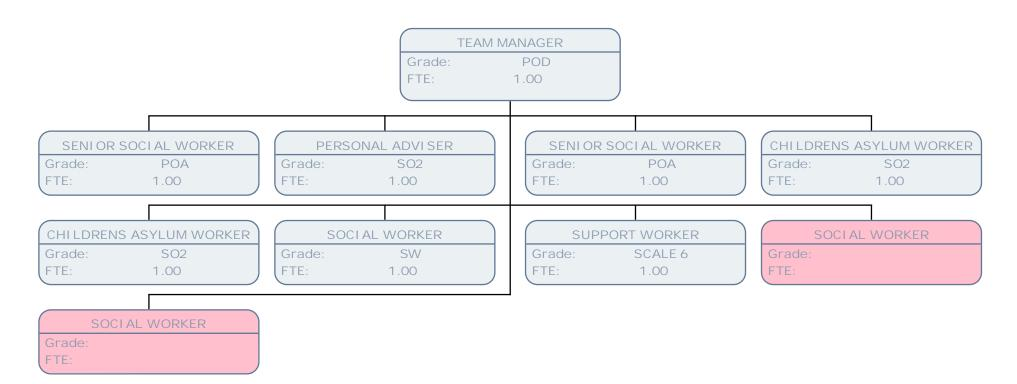
Grade: FTE: .50

SOCIAL WORKER POA Grade: FTE: 1.00

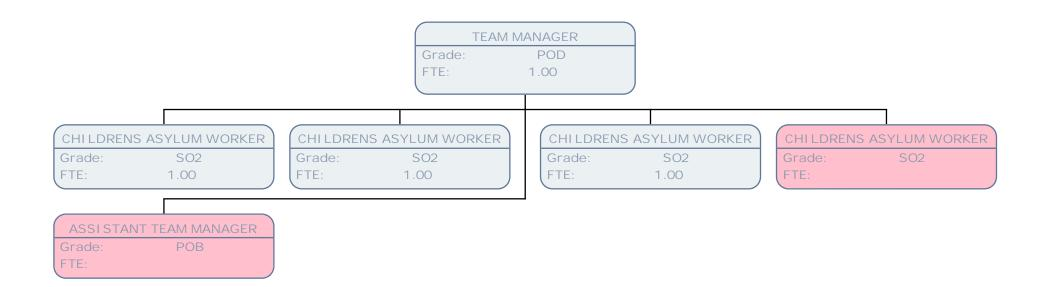
Grade:

FTE:











ASSISTANT TEAM MANAGER

FTE:

CHILDRENS ASYLUM WORKER

Grade: SO2 FTE:

1.00

PERSONAL ADVISER

Grade: SO2 FTE: 1.00

CHILDRENS ASYLUM WORKER

Grade: SO2

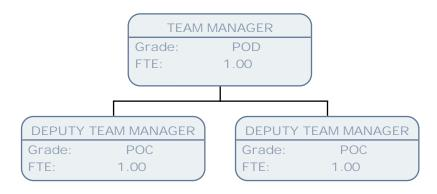
FTE: 1.00 PERSONAL ADVISER

Grade: SO2 FTE: 1.00

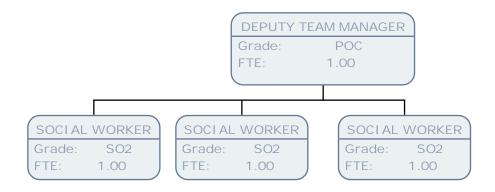
SUPPORT WORKER

SO2 Grade: FTE: 1.00

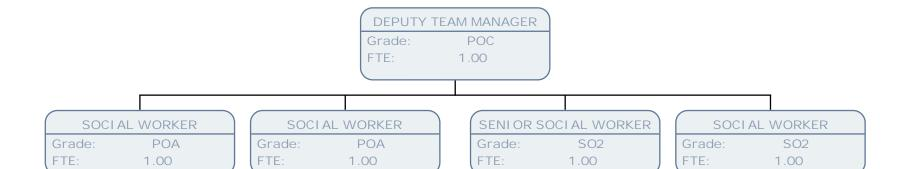




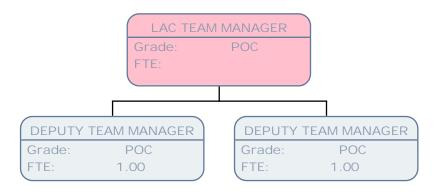




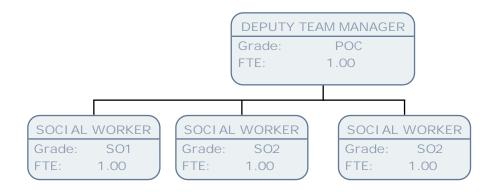




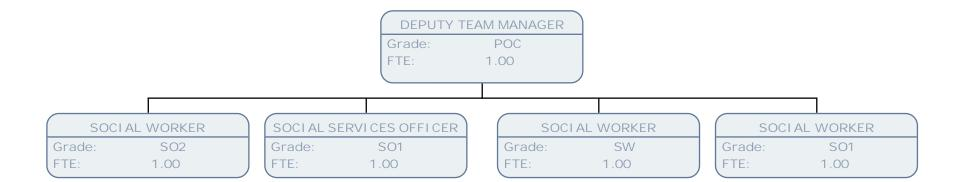




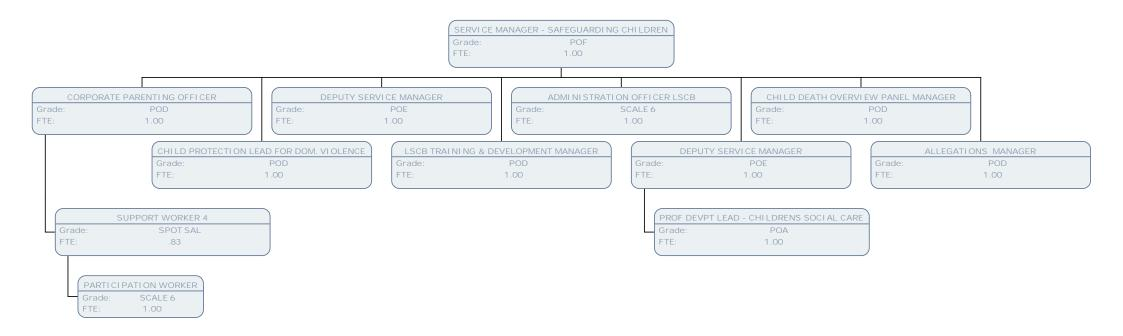














### CHILD PROTECTION LEAD FOR DOM. VIOLENCE

Grade: POD FTE: 1.00

### DOMESTIC VIOLENCE CO-ORDINATOR

Grade: POB FTE: 1.00

## INDEPENDENT DOMESTIC VIOLENCE ADVOCATE

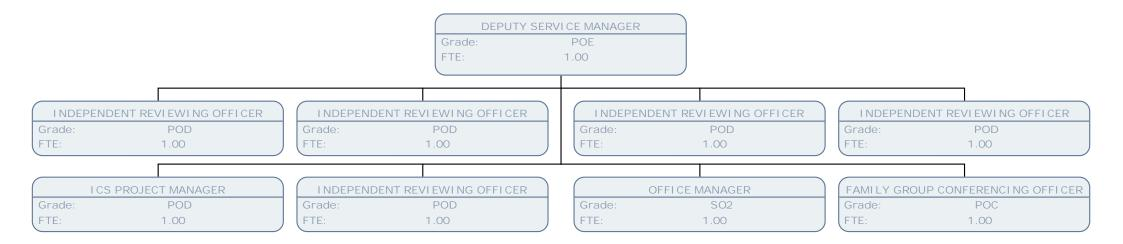
 Grade:
 SO2

 FTE:
 1.00

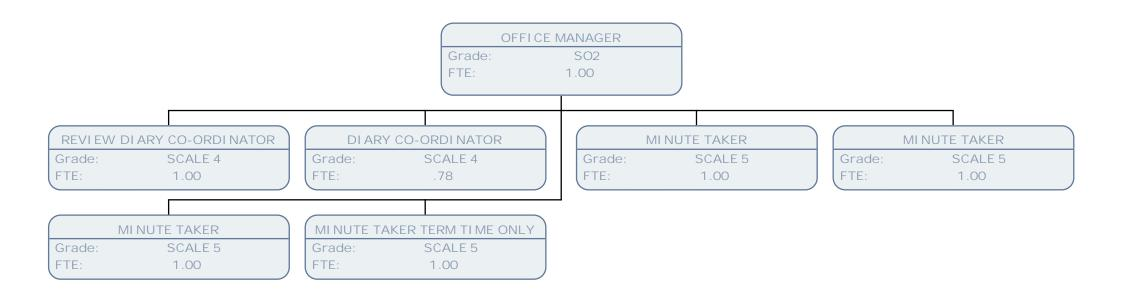
DOMESTIC VIOLENCE SUPPORT WORKER

Grade: SO1 FTE: 1.00

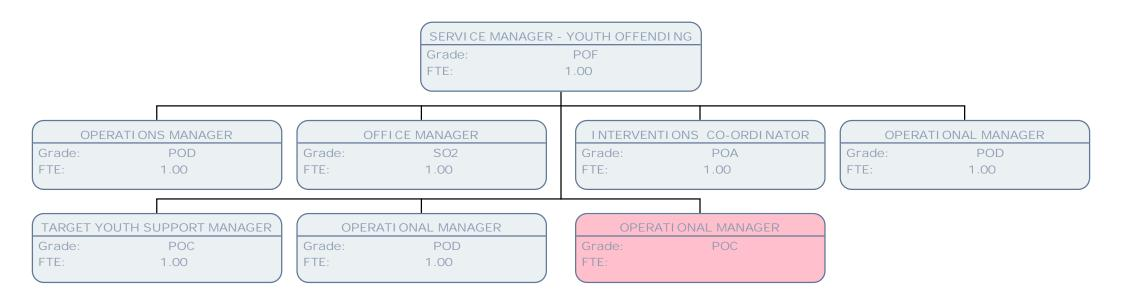




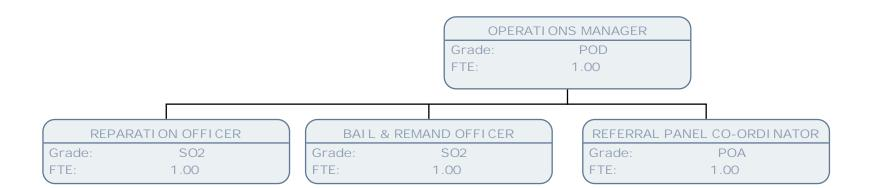




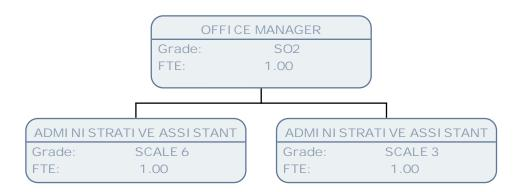




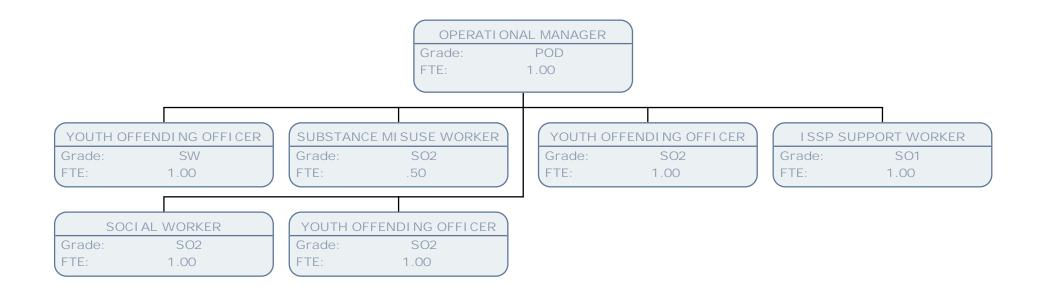




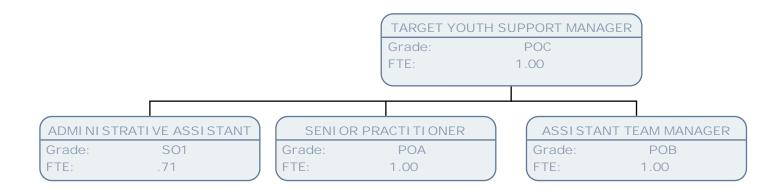




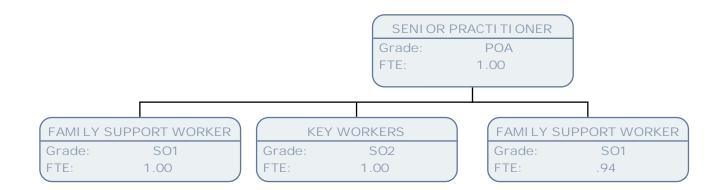




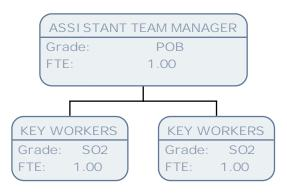




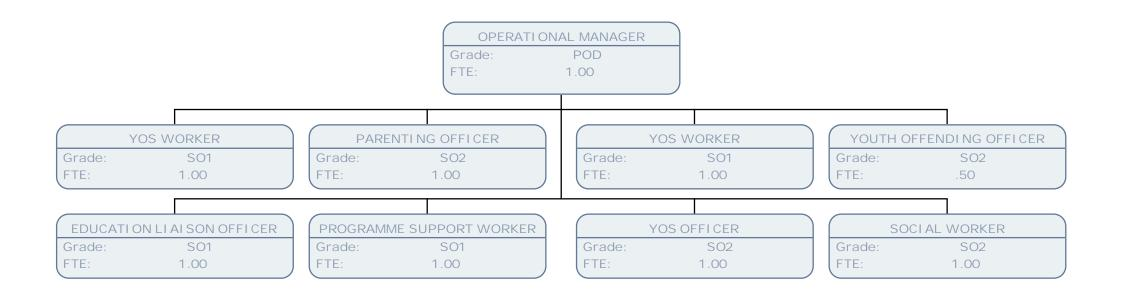








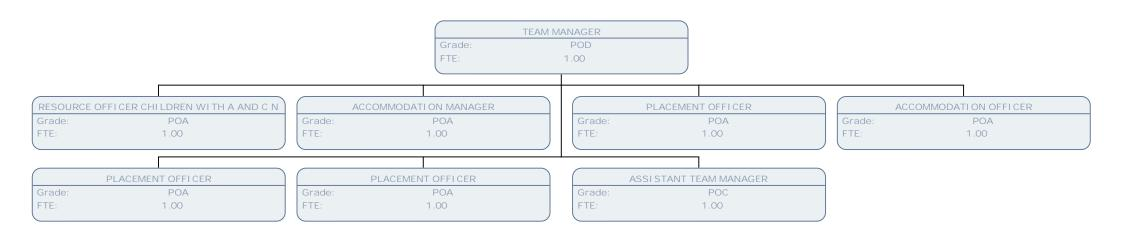




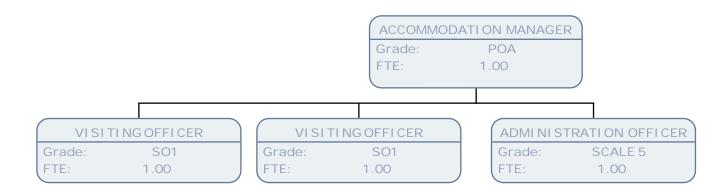




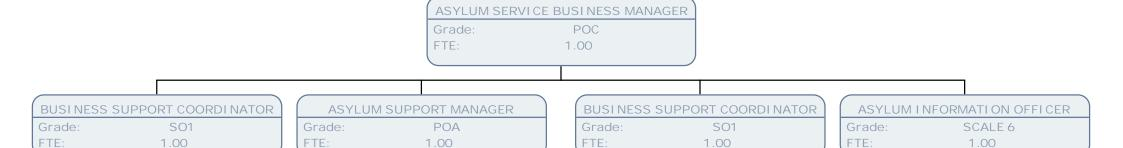



















ASSISTANT OFFICE MANAGER

Grade: SCALE 6 FTE: 1.00

PLACEMENT PANEL ADMINSTRATOR

Grade: SCALE 5

FTE: .50

ADMINISTRATIVE ASSISTANT

Grade: SCALE 4

FTE: 1.00

PANEL ADMINISTRATOR

Grade: SCALE 5

FTE: .50

ADMINISTRATION OFFICER

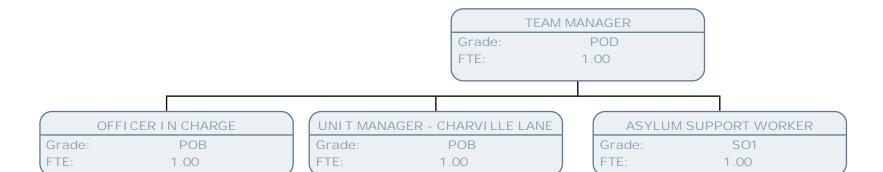
Grade: SCALE 4

FTE: 1.00

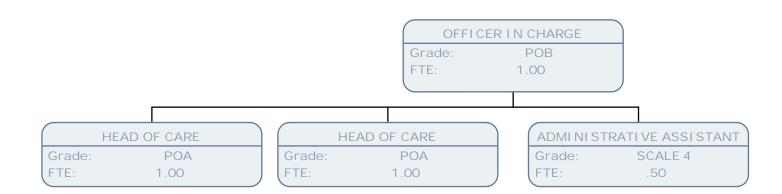
TEAM ADMINISTRATIVE ASSISTANT

Grade: SCALE 4 FTE: 1.00











HEAD OF CARE
Grade: POA

FTE: 1.00

SENIOR RESIDENTIAL WORKER

Grade: SO1

FTE: 1.00

SENIOR RESIDENTIAL WORKER

Grade: S01 FTE: 1.00 SENI OR RESI DENTI AL WORKER

Grade: SCALE 5

FTE: 1.00

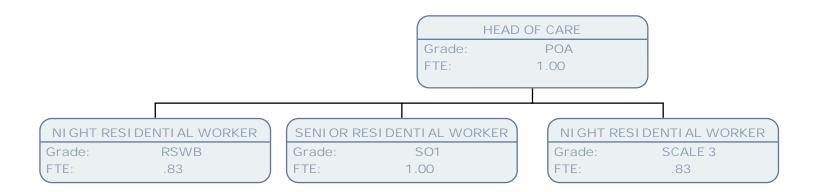
SENI OR RESIDENTI AL WORKER

Grade: SO1 FTE: 1.00

SENI OR RESI DENTI AL WORKER

Grade: SO1 FTE: 1.00







UNIT MANAGER - CHARVILLE LANE

POB Grade: FTE: 1.00

**DEPUTY UNIT MANAGER** 

POA Grade:

FTE: 1.00 SENI OR RESIDENTI AL WORKER

SCALE 5 Grade:

FTE: 1.00 SENI OR RESIDENTIAL WORKER

SCALE 5 Grade:

FTE: .50 SENIOR RESIDENTIAL WORKER

SO1 Grade:

FTE: 1.00

DEPUTY OFFICER IN CHARGE

POA Grade:

FTE: 1.00 SENIOR RESIDENTIAL WORKER

SO1 Grade:

FTE: 1.00 RESIDENTIAL CARE WORKER

SO1 Grade:

FTE: 1.00 SENI OR RESIDENTI AL WORKER

SCALE 5 Grade: FTE: 1.00

SENIOR RESIDENTIAL WORKER

Grade: SCALE 5

FTE: 1.00 **RESIDENTIAL WORKER** 

Grade: SCALE 4

FTE: 1.00 SENI OR RESIDENTIAL WORKER

SCALE 4 Grade:

FTE: 1.00 SENI OR RESIDENTIAL WORKER

SCALE 5 Grade: FTE: 1.00


**RESIDENTIAL WORKER** 

FTE:

SENI OR RESI DENTI AL WORKER

Grade: SO1 FTE: 1.00





SUPPORT WORKER

Grade: SCALE 6

FTE: .89

SUPPORT WORKER

Grade: SCALE 6

FTE: 1.00

SUPPORT WORKER

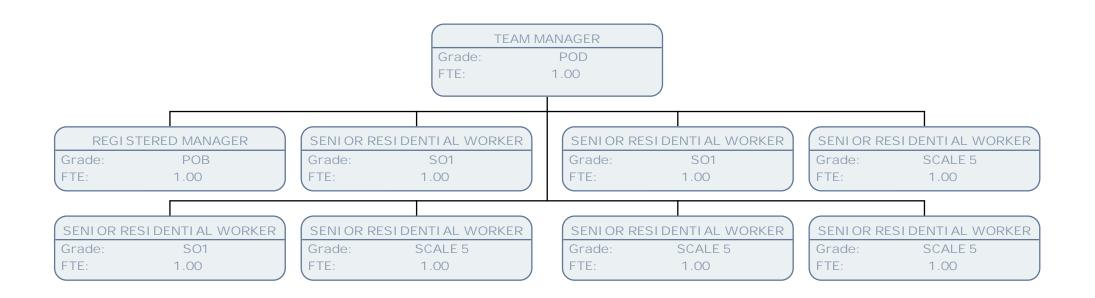
Grade: SCALE 6

FTE: 1.00

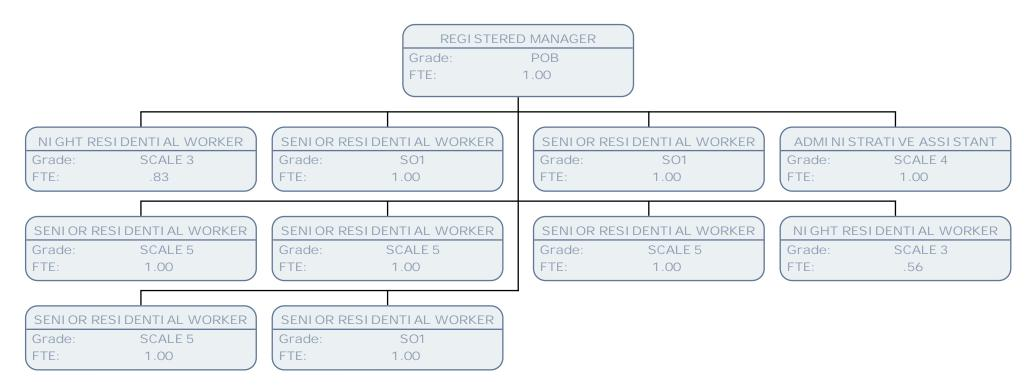
ADMINISTRATION OFFICER

Grade: SCALE 4 FTE: 1.00

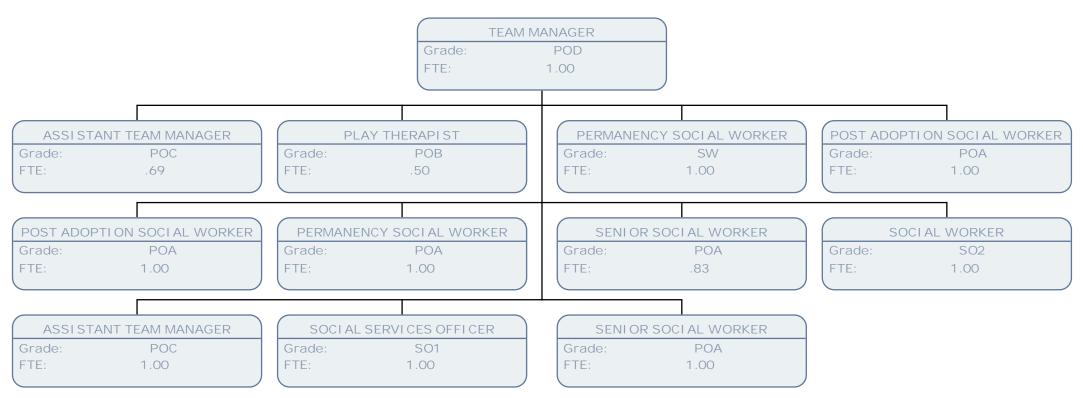




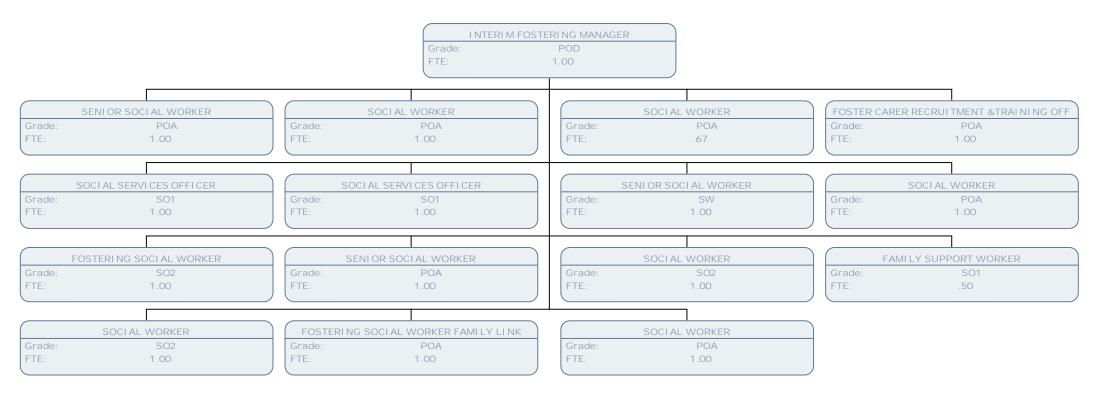




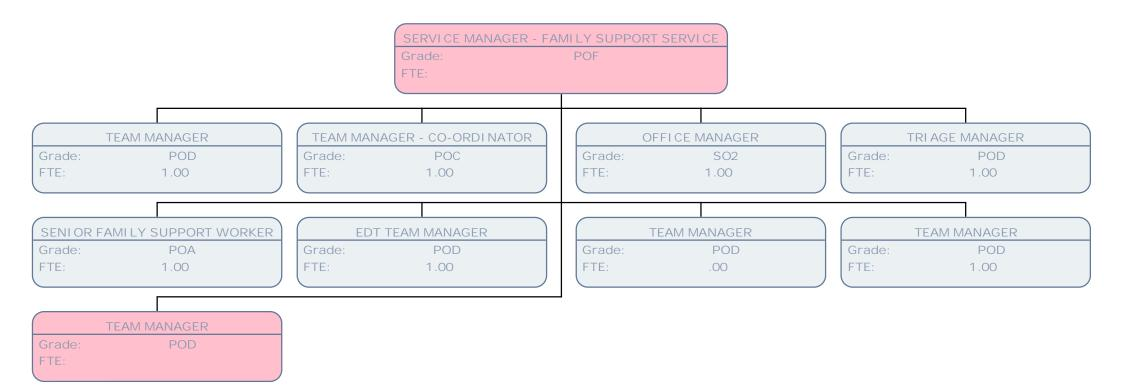


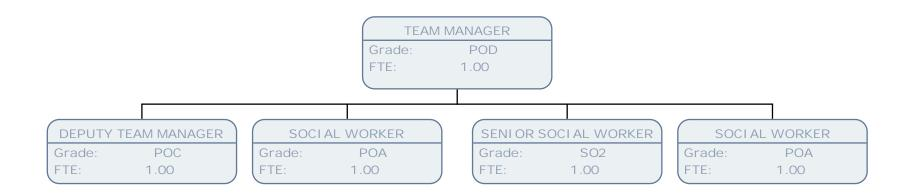




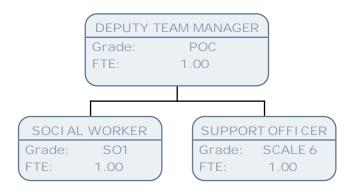








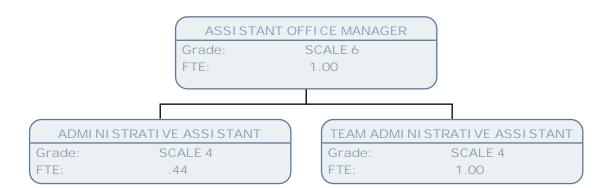




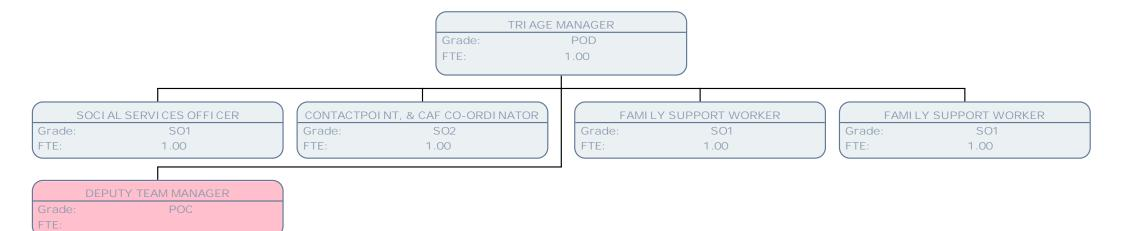


OFFICE MANAGER Grade: SO2 1.00 FTE: PA TO ASYLUM SERVICE MANAGER ADMINISTRATIVE ASSISTANT ASSISTANT OFFICE MANAGER ADMINISTRATION OFFICER SCALE 4 SCALE 6 SCALE 6 SCALE 4 Grade: Grade: Grade: Grade: FTE: FTE: FTE: FTE: .44 1.00 1.00 1.00 ADMINISTRATIVE ASSISTANT TEAM ADMINISTRATIVE ASSISTANT ADMINISTRATIVE ASSISTANT BUSINESS SUPPORT OFFICER (IA TEAM) Grade: SCALE 4 FTE: FTE: FTE: FTE: 1.00














Grade: POA FTE: 1.00

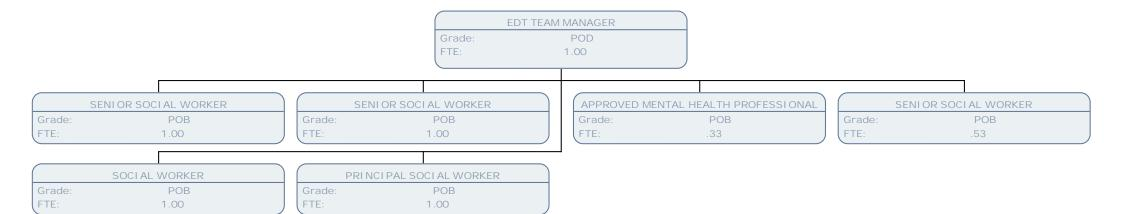
INTENSIVE FAMILY SUPPORT WORKER

Grade: SO1 FTE: 1.00 SOCIAL SERVICES OFFICER

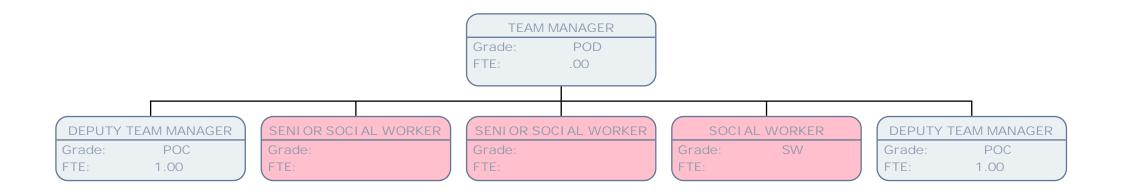
 Grade:
 SO1

 FTE:
 1.00

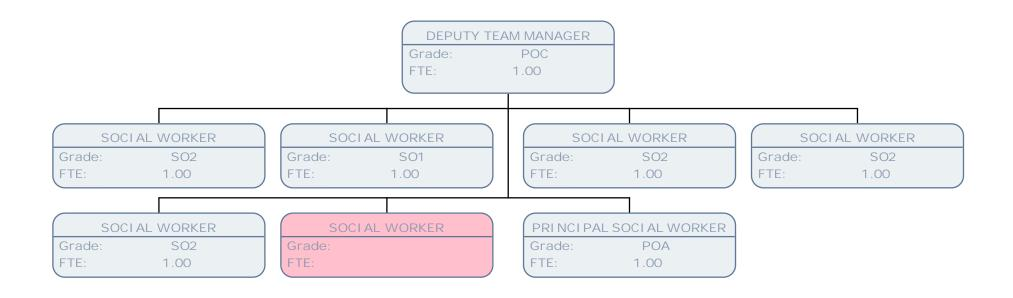




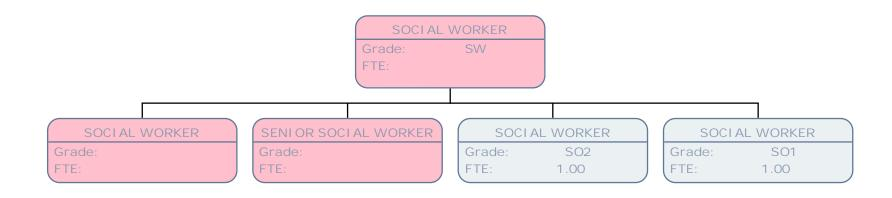




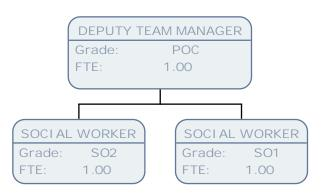




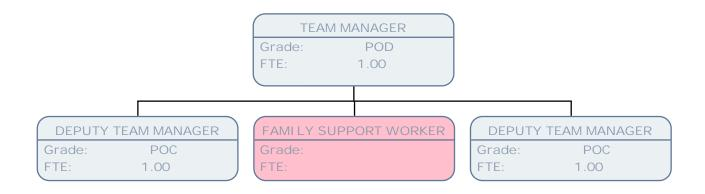




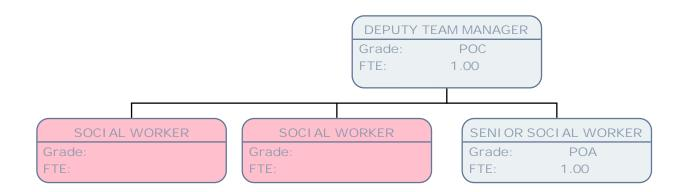




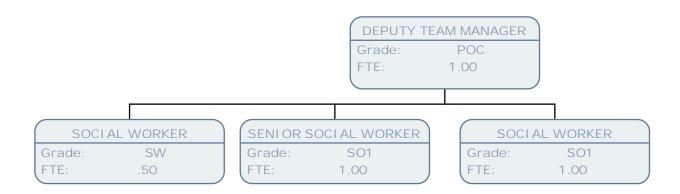














TECHNICAL AND ADMINISTRATION MANAGER

Grade: POC FTE: 1.00

HEALTH & SAFETY TEAM MANAGER

Grade: POC FTE: 1.00

BUSINESS SUPPORT TEAM MANAGER

Grade: POB FTE: 1.00 BUSINESS MANAGER

Grade: POB

FTE:



BUSINESS SUPPORT TEAM MANAGER

Grade: POB FTE: 1.00

BUSINESS SUPPORT OFFICER

Grade: SCALE 6 FTE: 1.00 BUSINESS SUPPORT OFFICER

Grade: SCALE 6 FTE: .67 DI RECTORATE SUPPORT TEAM MANAGER

Grade: POA FTE: 1.00 BUSINESS SUPPORT OFFICER

Grade: SCALE 6 FTE: 1.00



DI RECTORATE SUPPORT TEAM MANAGER

Grade: POA FTE: 1.00


SENIOR DI RECTORATE SUPPORT OFFICER

Grade: SO1 FTE: 1.00 SENIOR DI RECTORATE SUPPORT OFFI CER

Grade: S01 FTE: 1.00 SENIOR DI RECTORATE SUPPORT OFFI CER

Grade: SO1 FTE: 1.00







PERFORMANCE ADMIN MANAGER SO2 Grade: FTE: 1.00 DEPUTY PERFORMANCE ADMIN OFFICER DEPUTY PERFORMANCE ADMIN OFFICER ADMINISTRATION MANAGEMENT SUPPORT DEPUTY PERFORMANCE ADMIN OFFICER SCALE 6 SCALE 6 Grade: Grade: SCALE 6 Grade: FTE: 1.00 FTE: 1.00 FTE: FTE: 1.00 TEAM ADMINSTRATION ASSISTANT TEAM ADMINSTRATION ASSISTANT SCALE 4 SCALE 4 Grade: Grade: FTE: 1.00 FTE: 1.00



DEPUTY PERFORMANCE ADMIN OFFICER

Grade: SCALE 6 FTE: 1.00

TEAM ADMINSTRATION ASSISTANT

Grade: SCALE 4

FTE: .50

TEAM ADMINSTRATION ASSISTANT

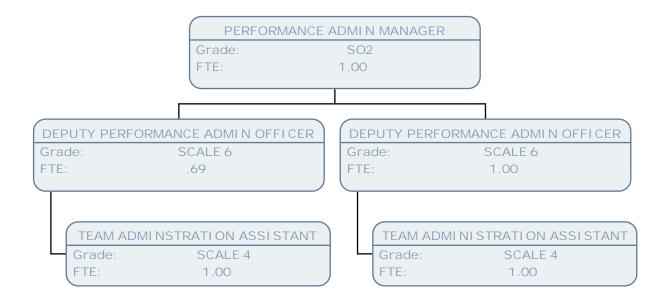
Grade: SCALE 4

FTE: .72

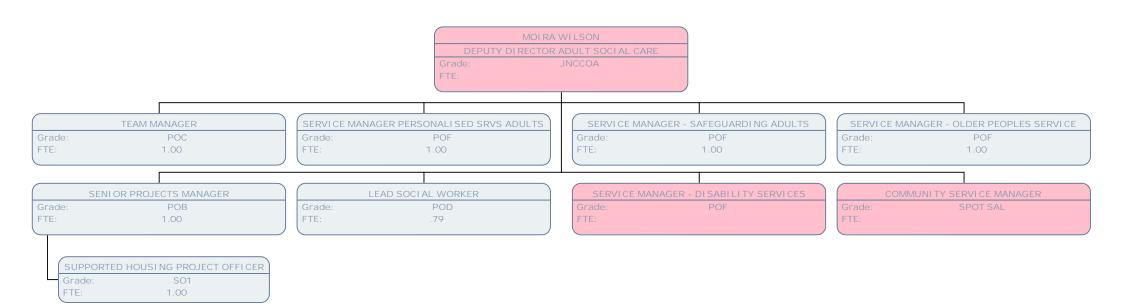
TEAM ADMINSTRATION ASSISTANT

Grade: FTE:











TEAM MANAGER

Grade: POC

FTE: 1.00

SOCIAL WORKER

Grade: SO1 FTE: .89 MACMILLAN SENIOR SOCIAL WORKER

Grade: POA FTE: 1.00

PALLI ATI VE CARE COUNSELLOR

Grade: SO1 FTE: .67



MACMILLAN SENIOR SOCIAL WORKER

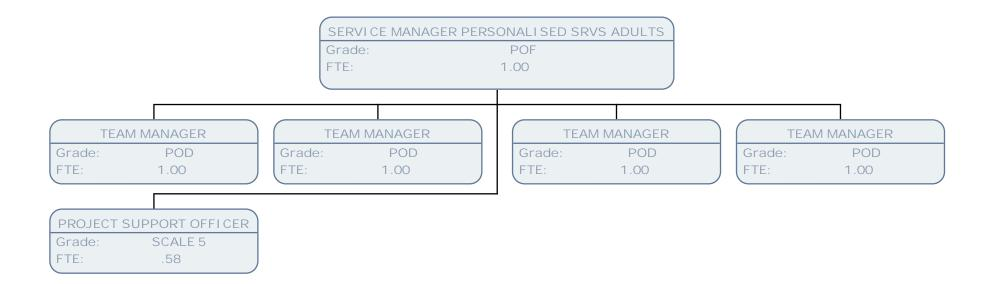
Grade: POA FTE: 1.00

MACMILLAN SOCIAL WORK ASSISTANT

Grade: SCALE 5 FTE: .21 MACMILLAN SOCIAL WORK ASSISTANT

Grade: SCALE 5 FTE: .79







TEAM MANAGER

POD Grade:

FTE: 1.00

REGISTERED CARE MANAGER

POB Grade: FTE:

1.00

CARE HOME MANAGER

RSW9 Grade:

FTE: 1.00 CARE HOME MANAGER

RSW9 Grade:

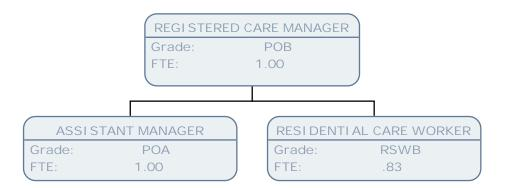
FTE: 1.00 SENIOR RESIDENTIAL WORKER

SO2 Grade: .56 FTE:

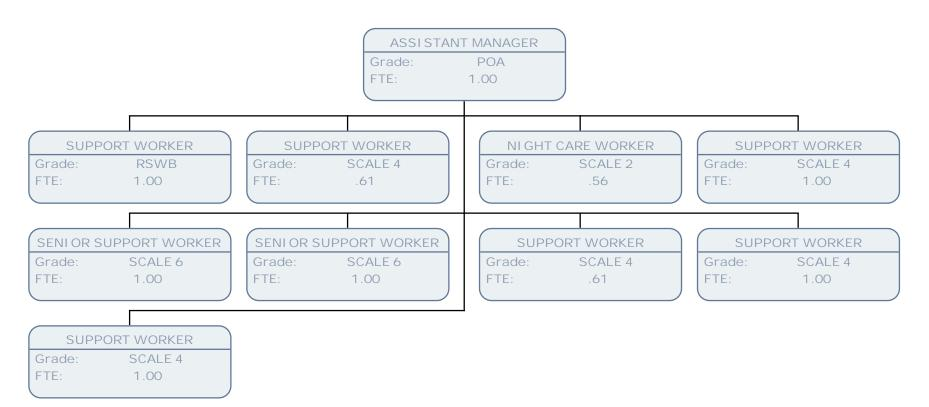
SENI OR RESI DENTI AL WORKER

SCALE 6 Grade: FTE: 1.00

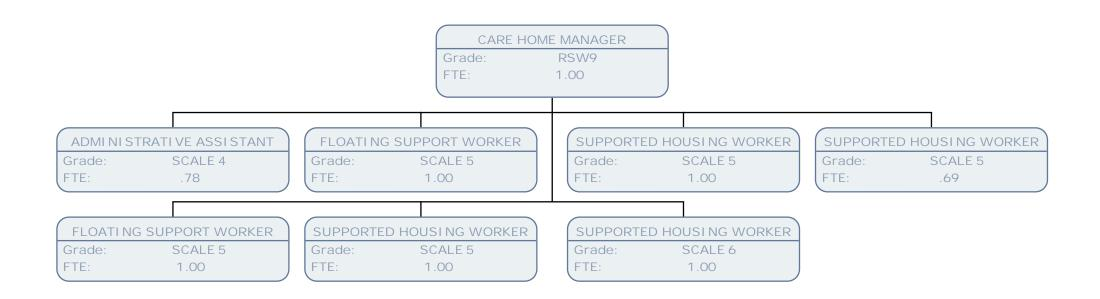




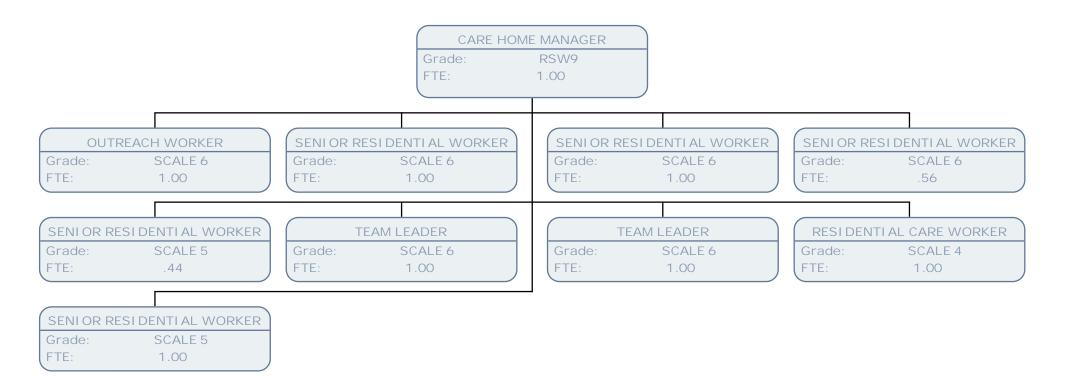




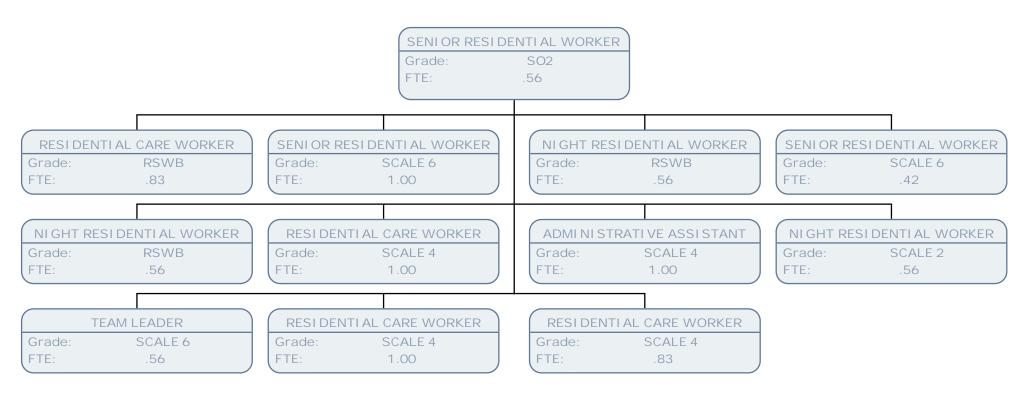














TEAM MANAGER

POD Grade: FTE: 1.00

DAY CENTRE MANAGER

POA Grade: FTE:

1.00

DAY CENTRE MANAGER

POA Grade:

FTE: .80 RESIDENTIAL CARE WORKER

SCALE 4 Grade:

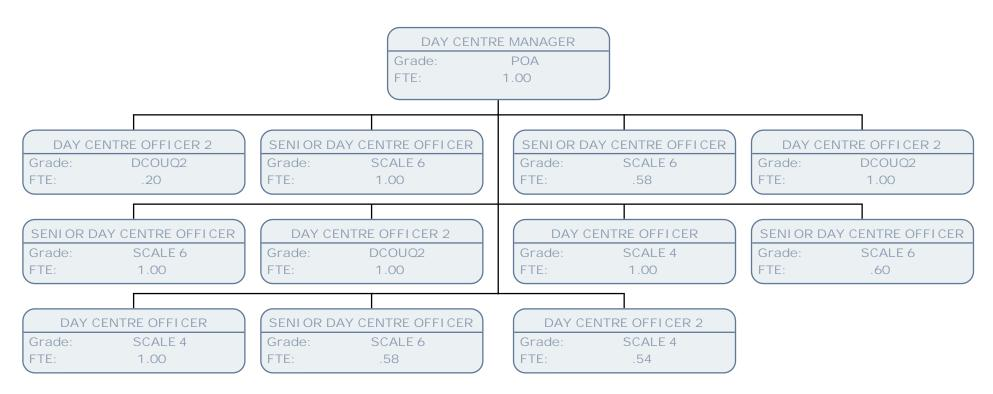
FTE: 1.00 RESIDENTIAL CARE WORKER

SCALE 4 Grade: FTE: 1.00

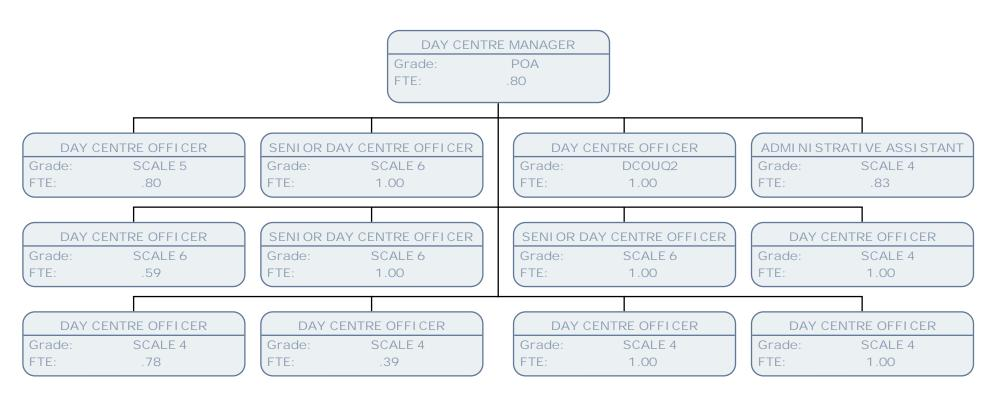
RESIDENTIAL CARE WORKER

SCALE 4 Grade: FTE: 1.00











Grade: POD FTE: 1.00

DI RECT PAYMENTS SUPPORT & MONITORING

Grade: SO2 FTE: 1.00 ADMINISTRATIVE ASSISTANT

Grade: SCALE 4 FTE: .58 DAY CENTRE MANAGER

Grade: POA FTE: 1.00 DIRECT PAYMENTS OFFICER

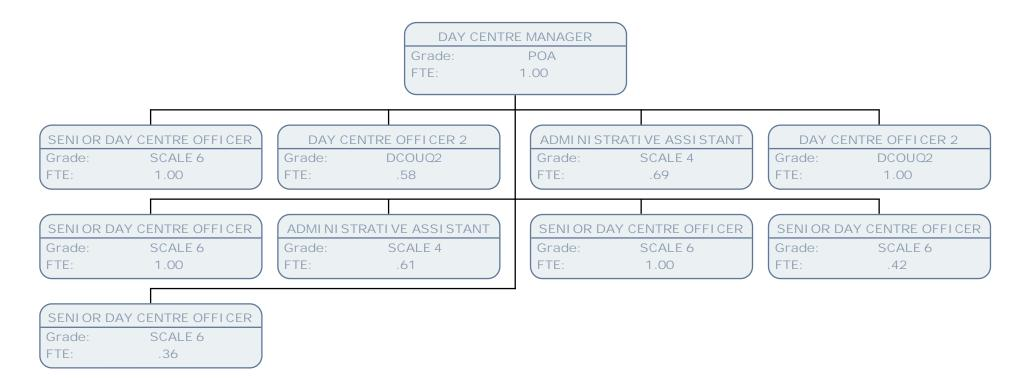
 Grade:
 SO2

 FTE:
 1.00

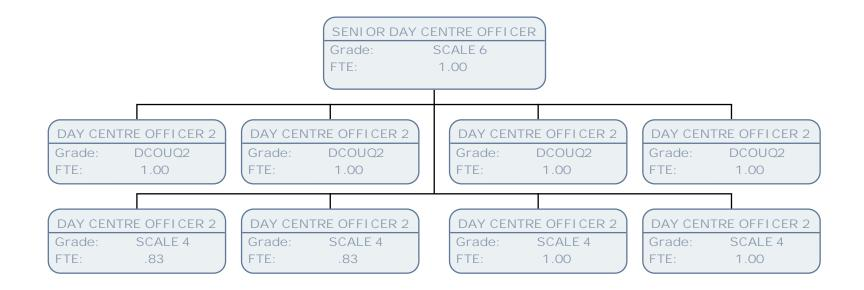
ADMI NI STRATI VE ASSI STANT

Grade:

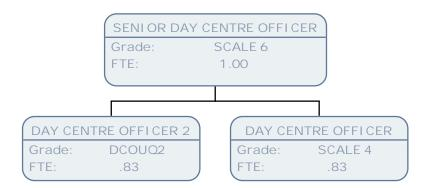








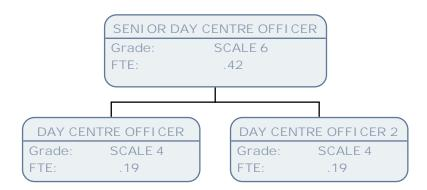




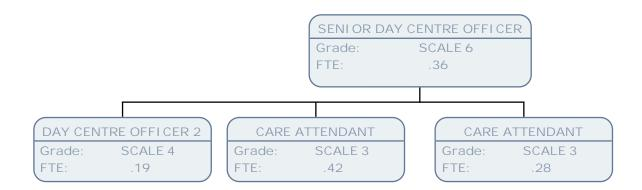


## SENI OR DAY CENTRE OFFI CER Grade: SCALE 6 FTE: 1.00 DAY CENTRE OFFICER DAY CENTRE OFFICER DAY CENTRE OFFICER 2 CARE ATTENDANT Grade: SCALE 5 Grade: DCOUQ2 Grade: SCALE 4 Grade: SCALE 3 1.00 FTE: .53 .28 FTE: 1.00 FTE: FTE: DAY CENTRE OFFICER **APPRENTICE** Grade: FTE: .97

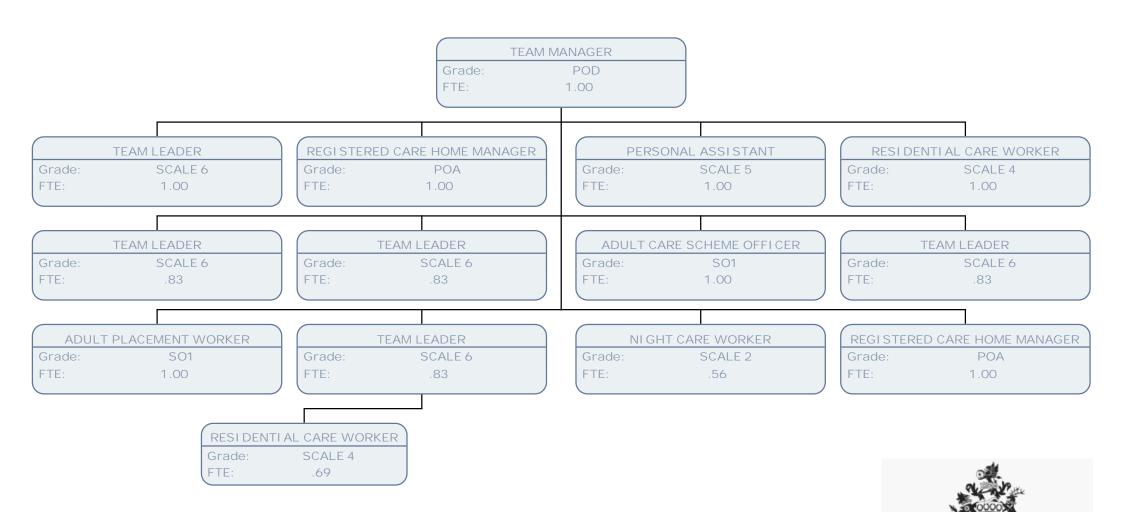


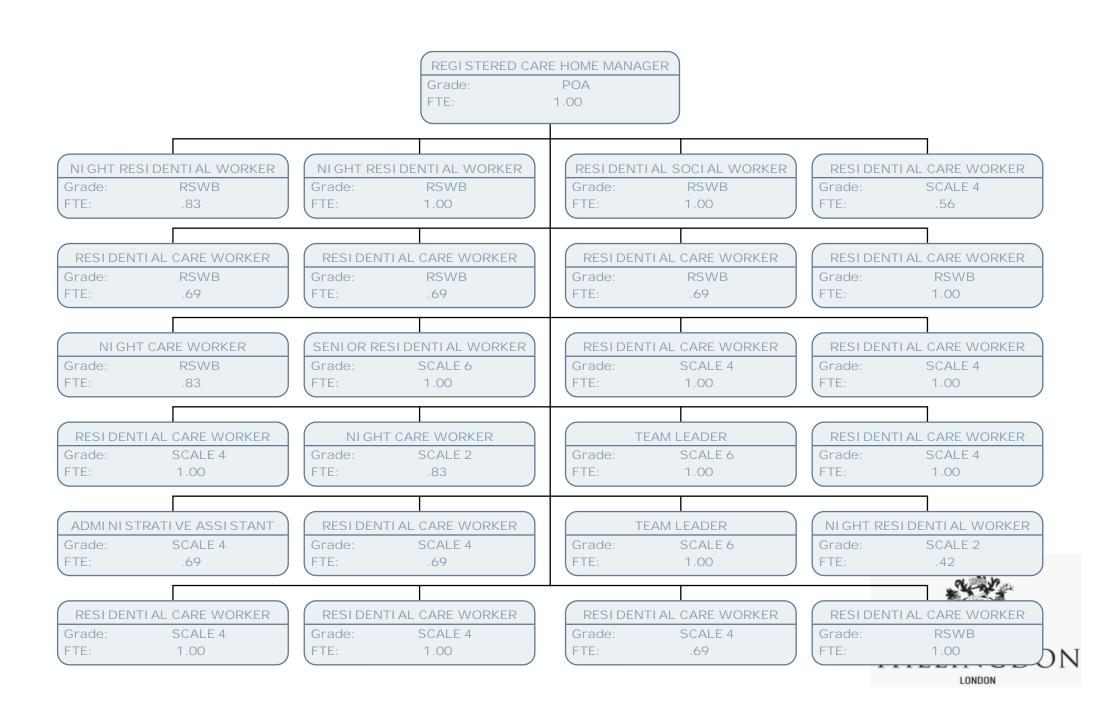


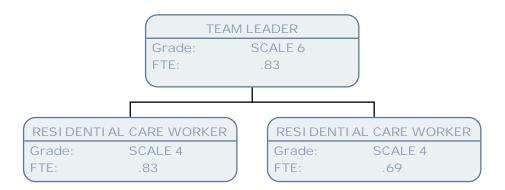




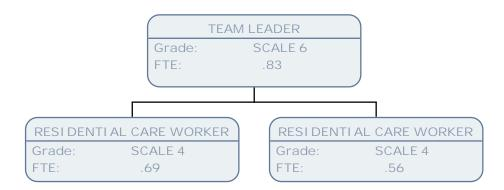




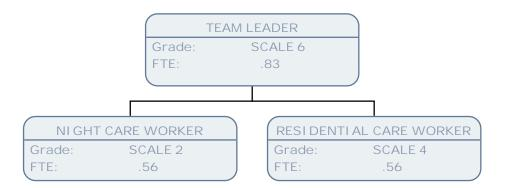




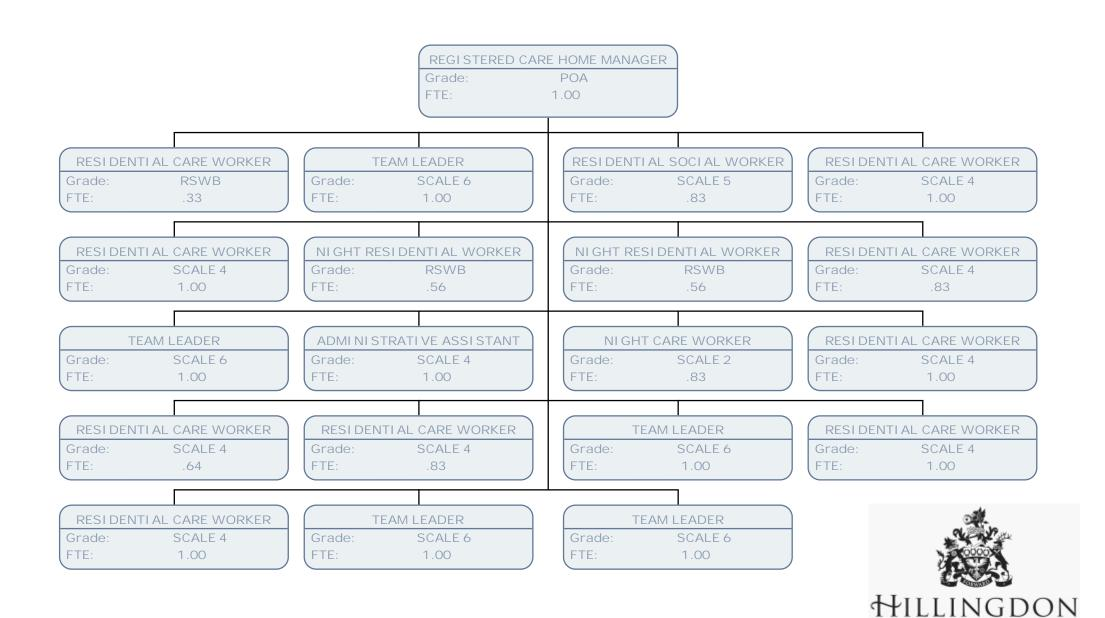


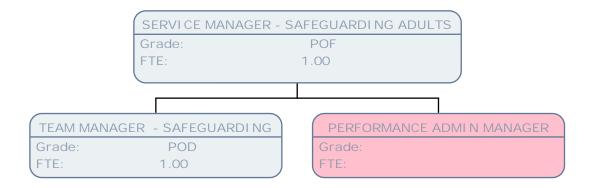




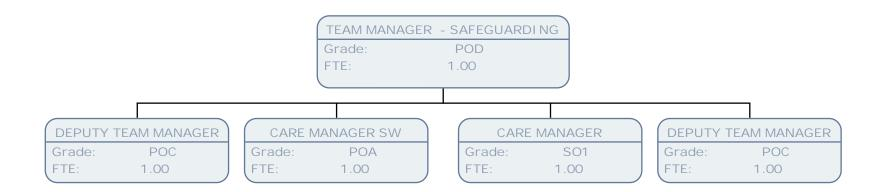




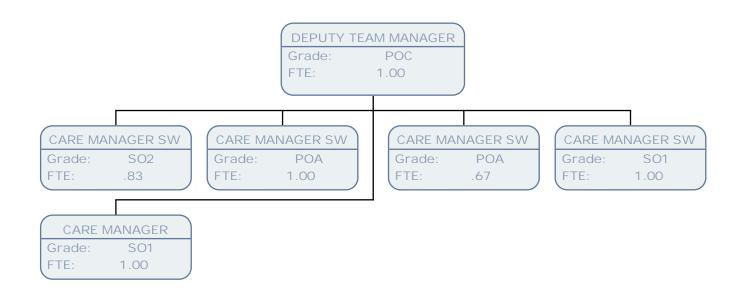




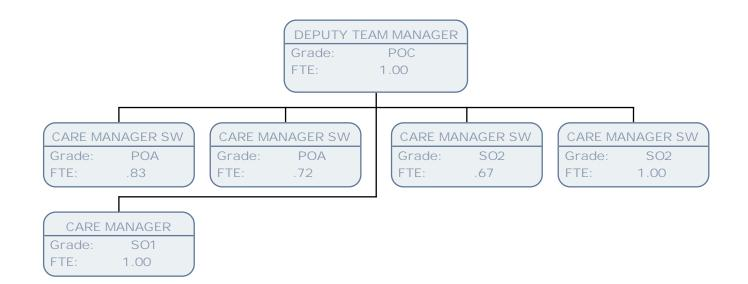




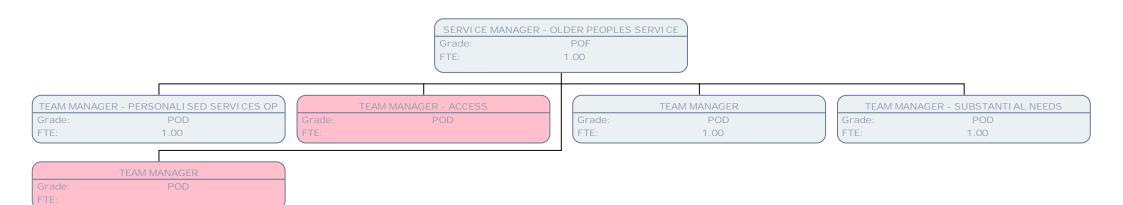






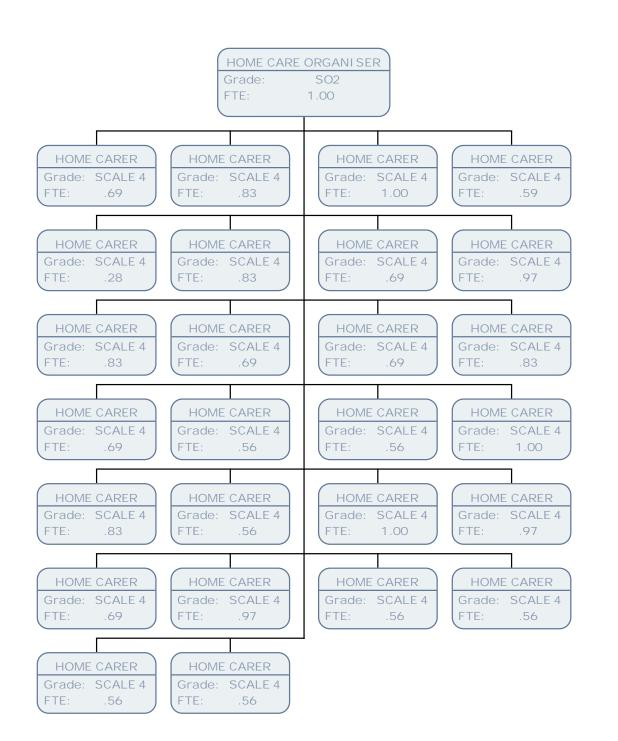




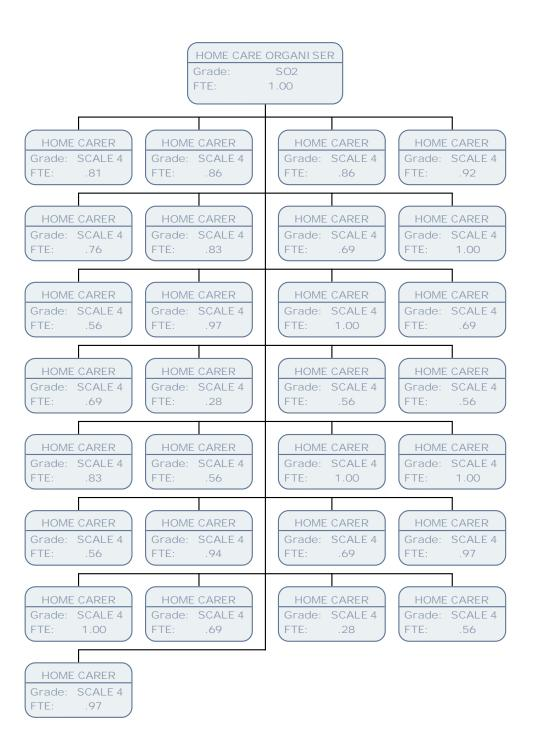




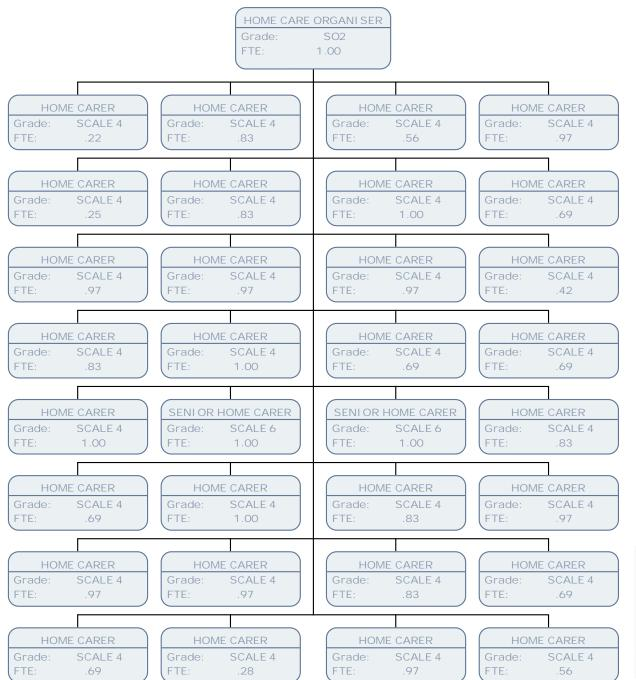




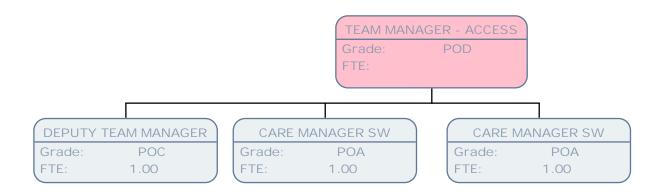




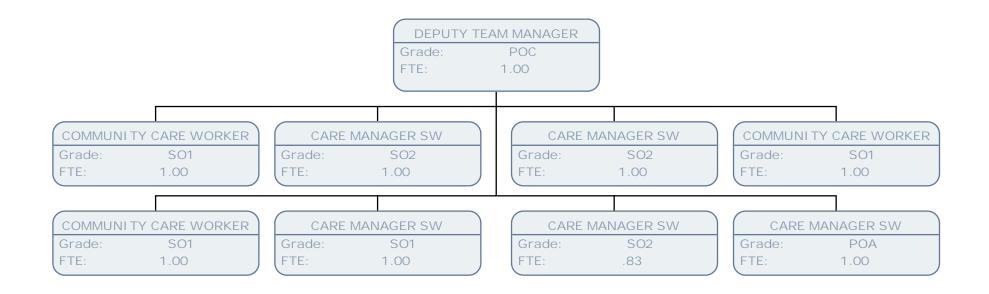














TEAM MANAGER

Grade: POD

FTE: 1.00

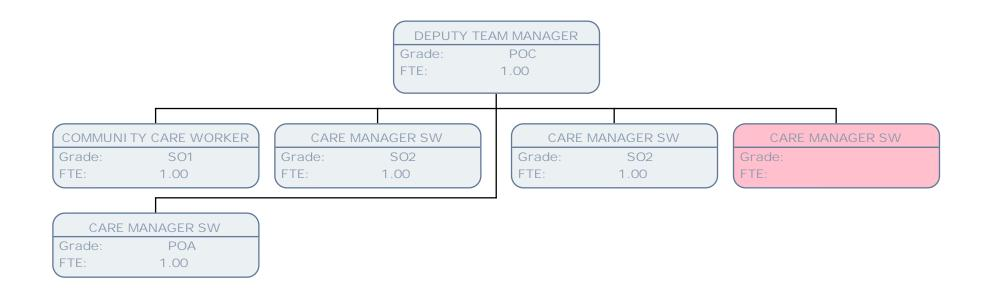
APPROVED MENTAL HEALTH PROFESSIONAL

Grade: POB FTE: .50 APPROVED MENTAL HEALTH PROFESSIONAL

Grade: POA FTE: .50 DEPUTY TEAM MANAGER

Grade: POC FTE: 1.00 Grade: SO1
FTE: 1.00

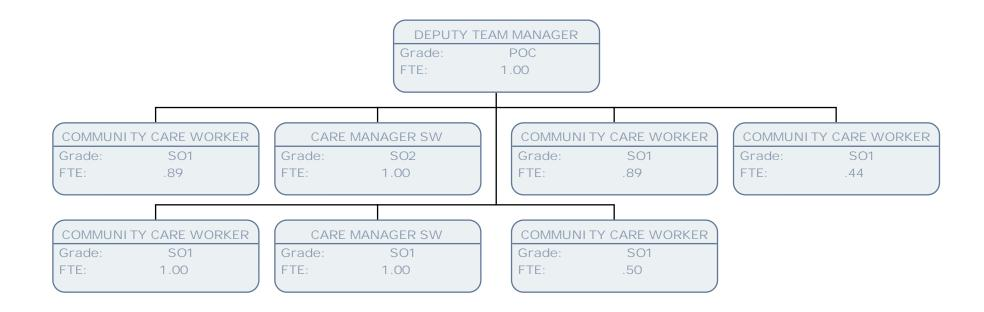




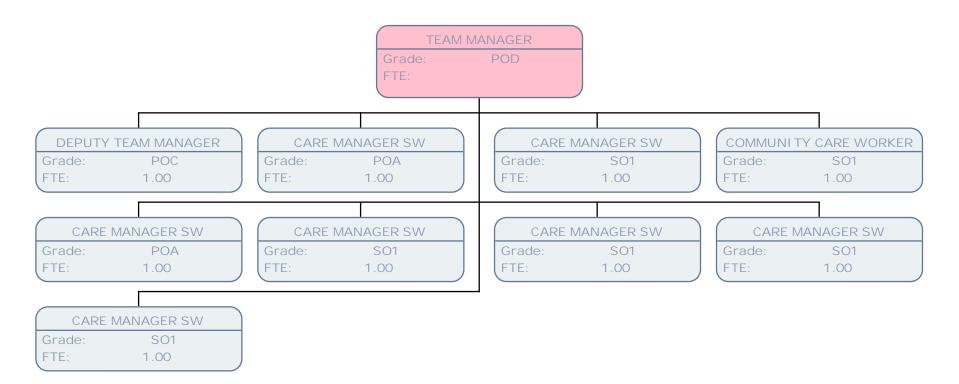








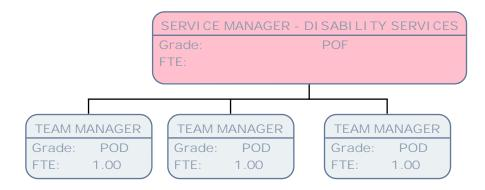









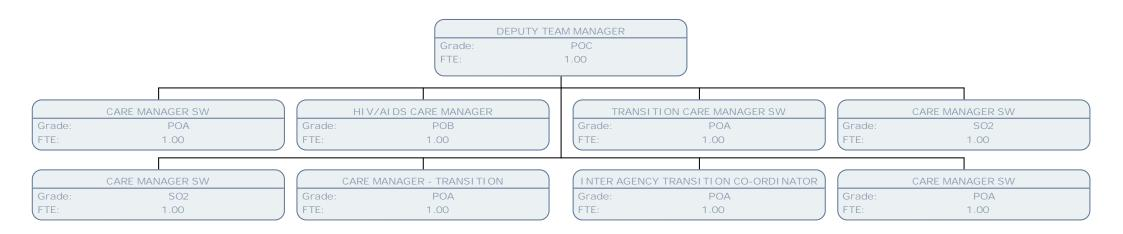




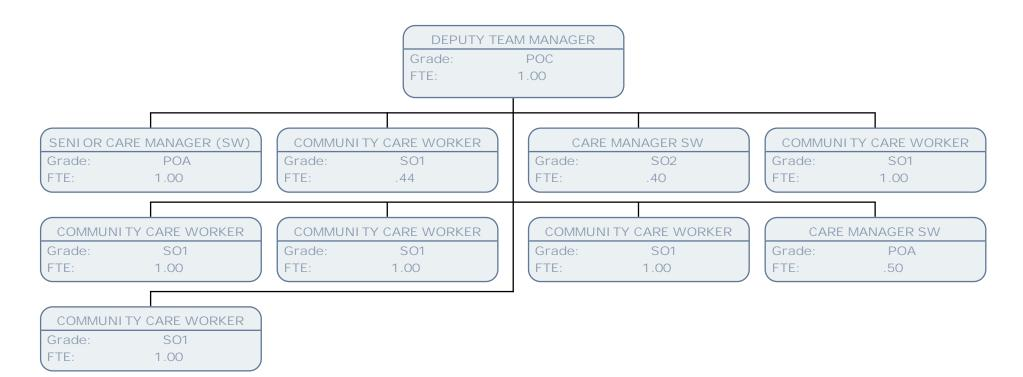




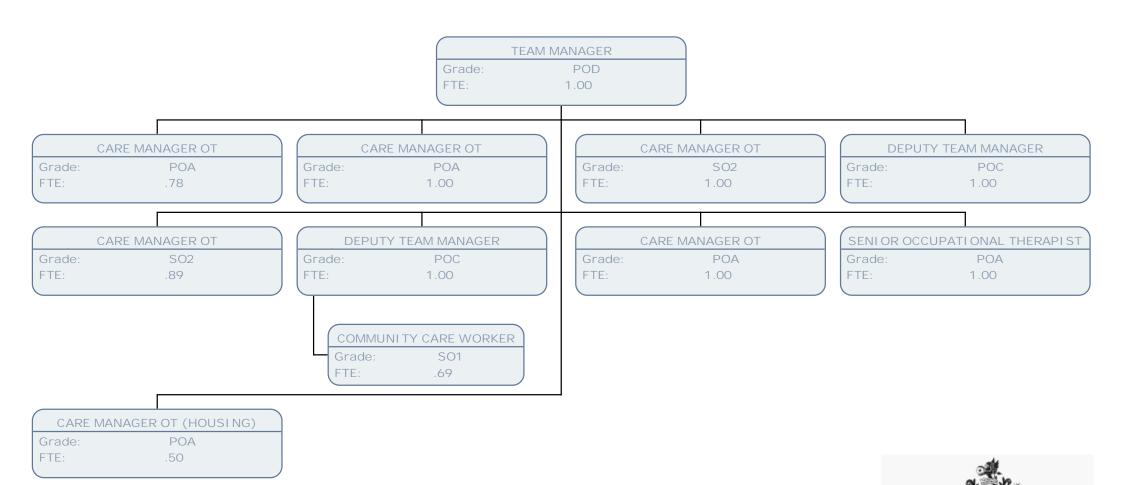


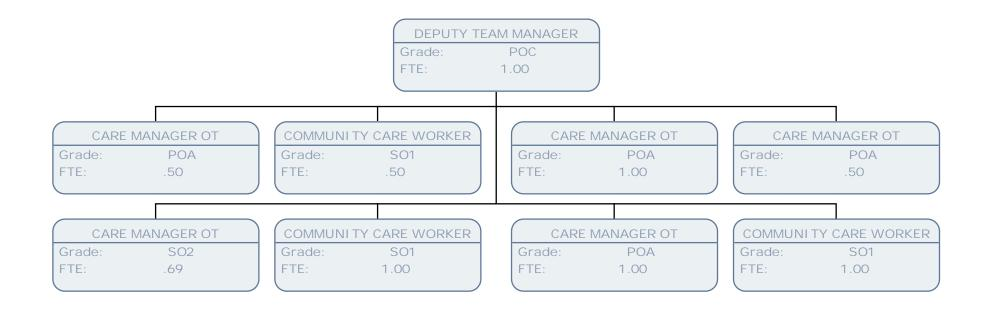




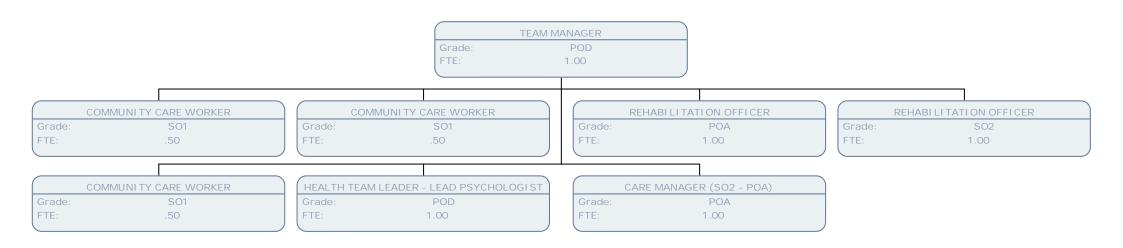




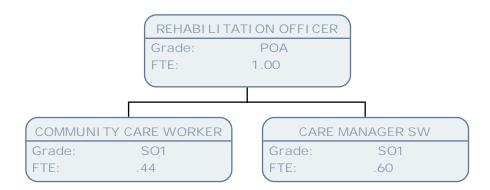














HEALTH TEAM LEADER - LEAD PSYCHOLOGIST

Grade: POD FTE: 1.00

LEAD SPEECH AND LANGUAGE THERAPIST

Grade: POB

FTE: 1.00

ASSISTANTPSYCHOLOGIST

Grade: SO1 FTE: .58

CLINICAL PSYCHOLOGIST

Grade: POB FTE: .67

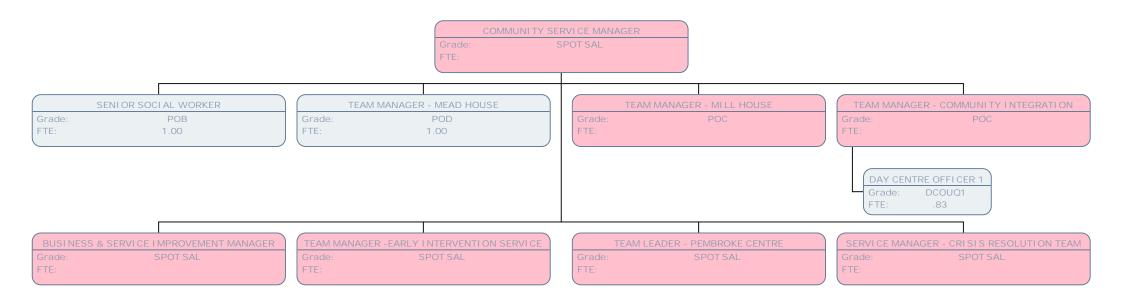
LEAD NURSE

Grade: POB FTE: 1.00

SPEECH & LANGUAGE THERAPIST

Grade: POA FTE: .58







SENIOR SOCIAL WORKER

Grade: POB FTE: 1.00

SOCIAL WORKER

Grade: SO1

FTE: 1.00

ADMINISTRATI VE MANAGER

Grade: SCALE 6

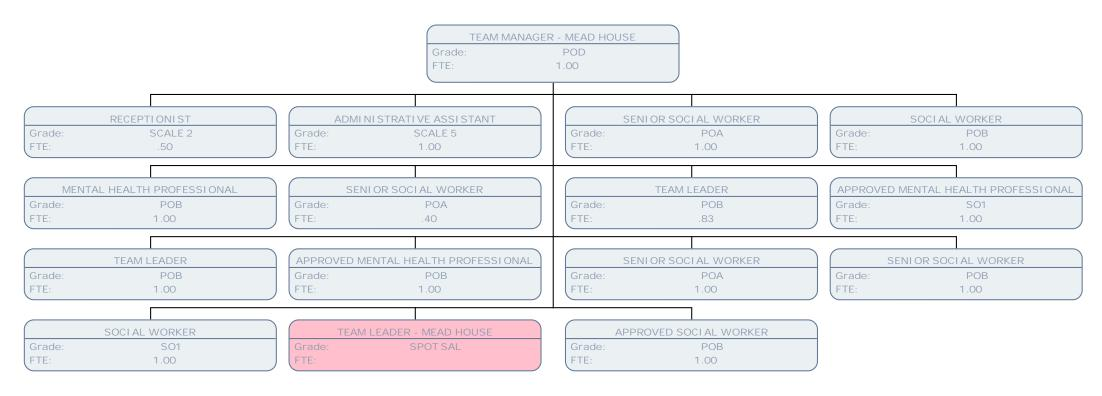
FTE: 1.00

SOCIAL WORKER

Grade: POA FTE: 1.00 SOCIAL WORKER

Grade: SO1 FTE: 1.00







APPROVED SOCIAL WORKER

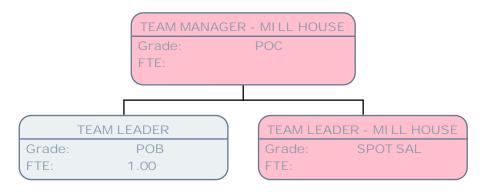
Grade: POB
FTE: APPROVED MENTAL HEALTH PROFESSIONAL
Grade: POB
FTE: 1.00

TEAM LEADER

APPROVED MENTAL HEALTH PROFESSIONAL

Grade: POB
FTE: 1.00







TEAM LEADER

Grade: POB FTE: 1.00

APPROVED MENTAL HEALTH PROFESSIONAL

Grade: POB FTE: 1.00 APPROVED MENTAL HEALTH PROFESSIONAL

Grade: POB FTE: .80 APPROVED MENTAL HEALTH PROFESSIONAL

Grade: POB FTE: 1.00 ADMINISTRATI VE ASSISTANT

Grade: SCALE 4 FTE: 1.00



SERVICE MANAGER - CRISIS RESOLUTION TEAM
Grade: SPOT SAL
FTE:

TEAM LEADER - CRISIS RESOLUTION TEAM
Grade: SPOT SAL
FTE:

TEAM LEADER - CRISIS RESOLUTION TEAM
Grade: SPOT SAL
FTE:

FTE:

SPOT SAL
FTE:

TEAM LEADER - CRISIS RESOLUTION TEAM
Grade: SPOT SAL
FTE:

FTE:

