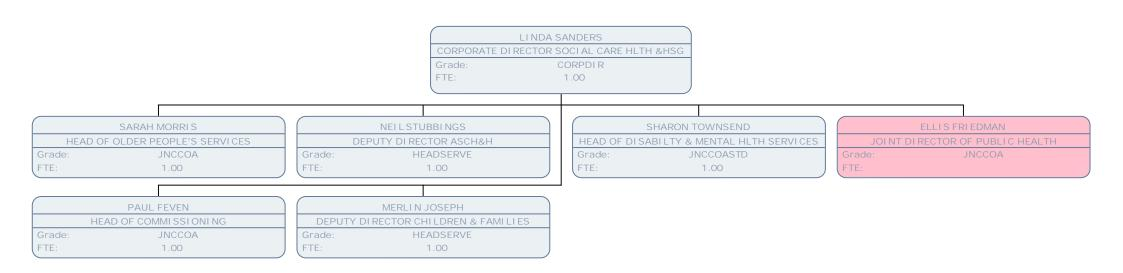
# Social Care Health & Housing Chart March 12

# Social Care Health and Housing





SARAH MORRI S

HEAD OF OLDER PEOPLE'S SERVICES

Grade: JNCCOA

FTE: 1.00

TEAM MANAGER SERVICE MANAGER - SAFEGUARDING

 Grade:
 POC

 FTE:
 1.00

Grade:
POF
FTE:
1.00

SERVI CE MANAGER - SAFEGUARDI NG

rade: POF SERVI CE MANAGER - ACCESS

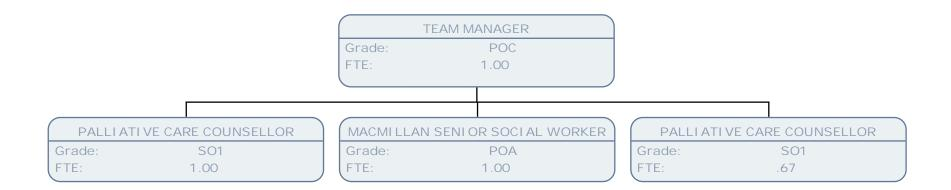
Grade: POF

: 1.00 FTE: 1.00

Grade: POF FTE: 1.00

SERVICE MANAGER PERSONALISED SRV OP







MACMILLAN SENIOR SOCIAL WORKER

Grade: POA FTE: 1.00

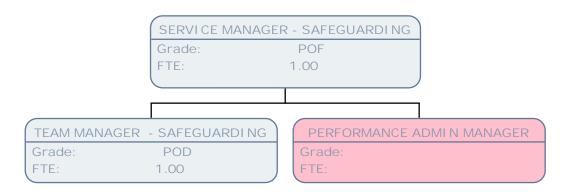
MACMILLAN SOCIAL WORK ASSISTANT

Grade: SCALE 5 FTE: .79

MACMILLAN SOCIAL WORK ASSISTANT

Grade: SCALE 5 FTE: .21







TEAM MANAGER - SAFEGUARDING

Grade: POD FTE: 1.00

DEPUTY TEAM MANAGER

Grade: POC FTE: 1.00

CARE MANAGER SW

Grade: SO1 FTE: 1.00

CARE MANAGER SW

Grade: POA FTE: 1.00

CARE MANAGER SW

Grade: POA FTE: .67

CARE MANAGER SW

Grade: POA FTE: .83

CARE MANAGER

Grade: SO1 FTE: 1.00

CARE MANAGER

Grade: SO1 FTE: 1.00



# DEPUTY TEAM MANAGER

Grade: POC FTE: 1.00

### CARE MANAGER SW

Grade: SO2 FTE: .67

# CARE MANAGER SW

Grade: POA FTE: 1.00

### CARE MANAGER SW

Grade: SO2 FTE: 1.00

# CARE MANAGER SW

Grade: POA FTE: .72

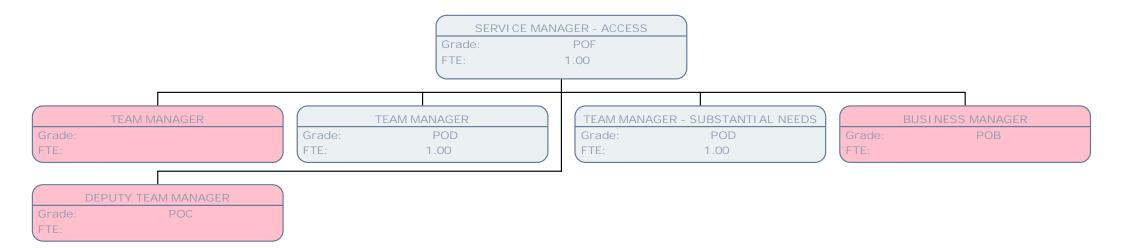
### CARE MANAGER SW

Grade: SO2 FTE: .83

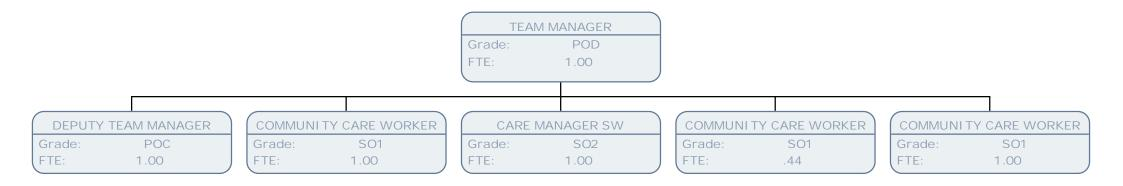
### CARE MANAGER

Grade: SO1 FTE: 1.00

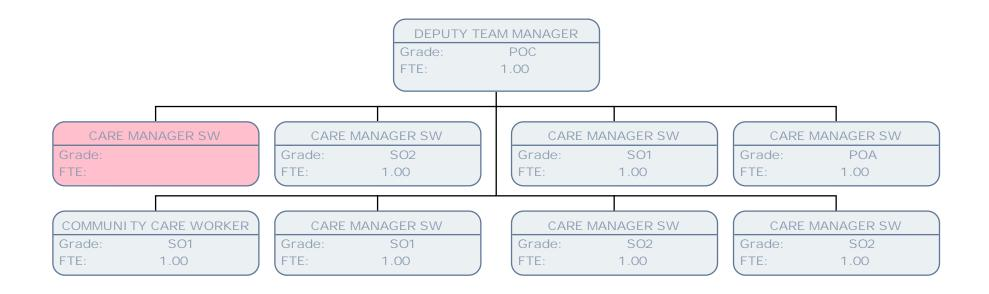




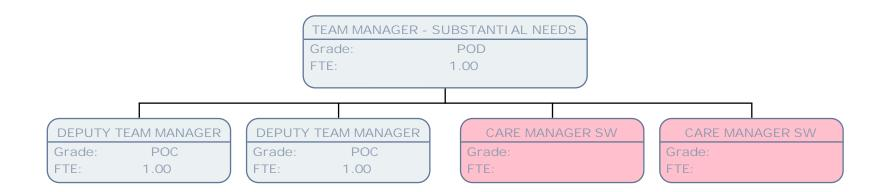




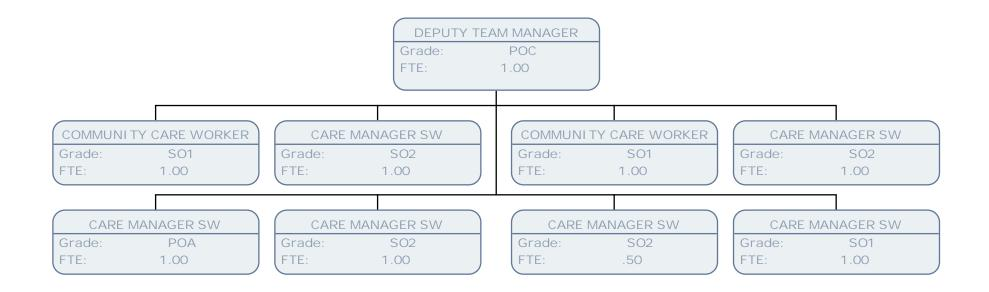














DEPUTY TEAM MANAGER

Grade: POC FTE: 1.00

CARE MANAGER SW

Grade: POA FTE: .89

COMMUNITY CARE WORKER

Grade: SO1 FTE: .50

CARE MANAGER SW

Grade: SO1 FTE: 1.00

CARE MANAGER SW

Grade: POA FTE: 1.00

CARE MANAGER SW

 Grade:
 SO2

 FTE:
 1.00

COMMUNITY CARE WORKER

Grade: SO1 FTE: 1.00



**BUSINESS MANAGER** 

Grade: POB

FTE:

PERFORMANCE ADMI N MANAGER

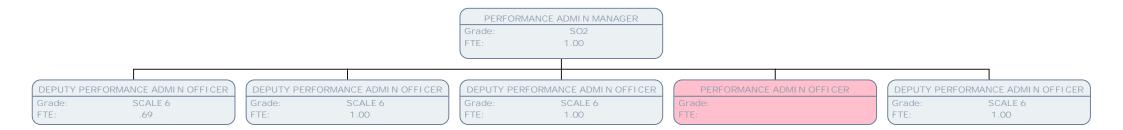
Grade: SO2 FTE: 1.00

PERFORMANCE ADMIN MANAGER

 Grade:
 SO2

 FTE:
 1.00







DEPUTY PERFORMANCE ADMIN OFFICER

Grade: SCALE 6

FTE: .69


TEAM ADMINSTRATION ASSISTANT

Grade: SCALE 4 FTE: 1.00

TEAM ADMINISTRATION ASSISTANT

Grade: SCALE 4 FTE: 1.00











DEPUTY PERFORMANCE ADMIN OFFICER

Grade: SCALE 6 FTE: 1.00

TEAM ADMINSTRATION ASSISTANT

FTE:

TEAM ADMINSTRATION ASSISTANT

Grade: SCALE 4

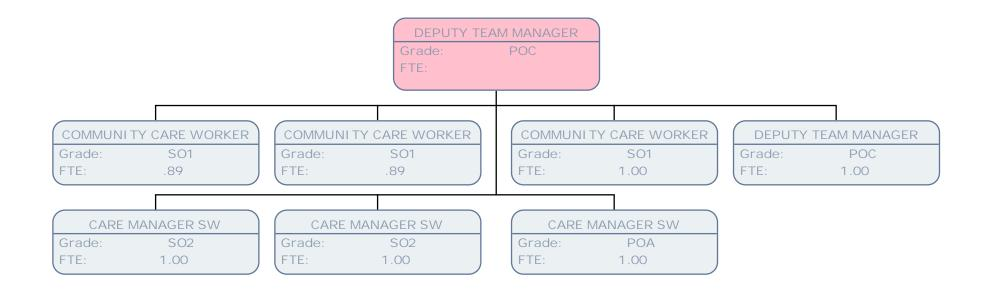
FTE: .50

TEAM ADMINSTRATION ASSISTANT

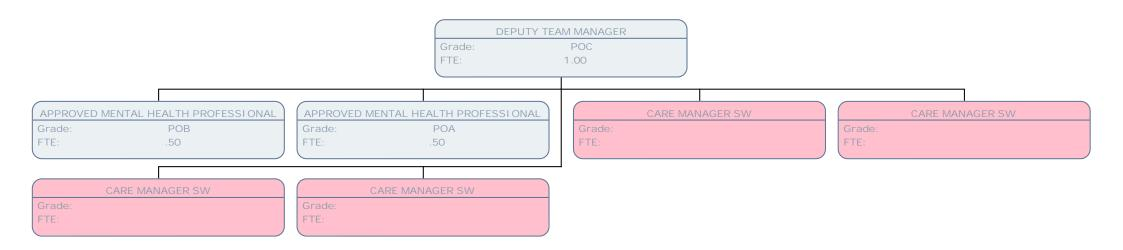
Grade: SCALE 4

FTE: .72











# SERVICE MANAGER PERSONALISED SRV OP

Grade: POF FTE: 1.00

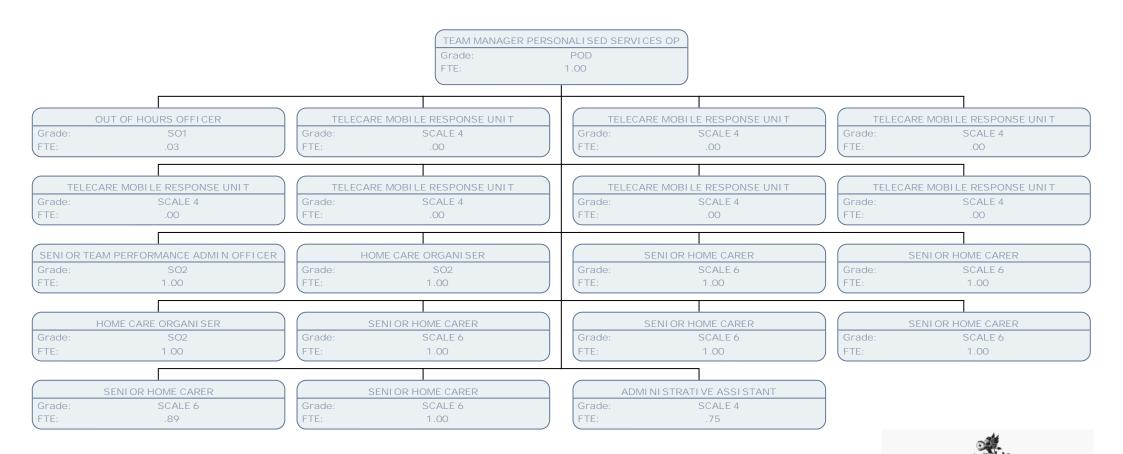
TEAM MANAGER PERSONALI SED SERVI CES OP

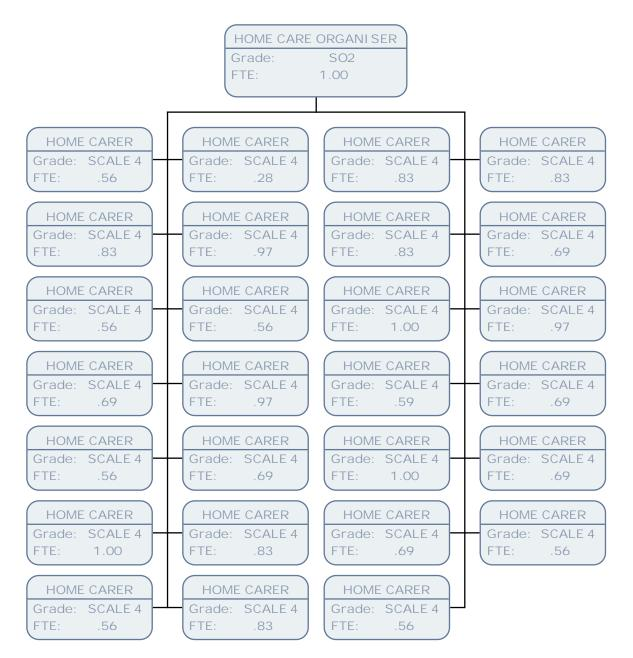
Grade: POD FTE: 1.00

TEAM MANAGER

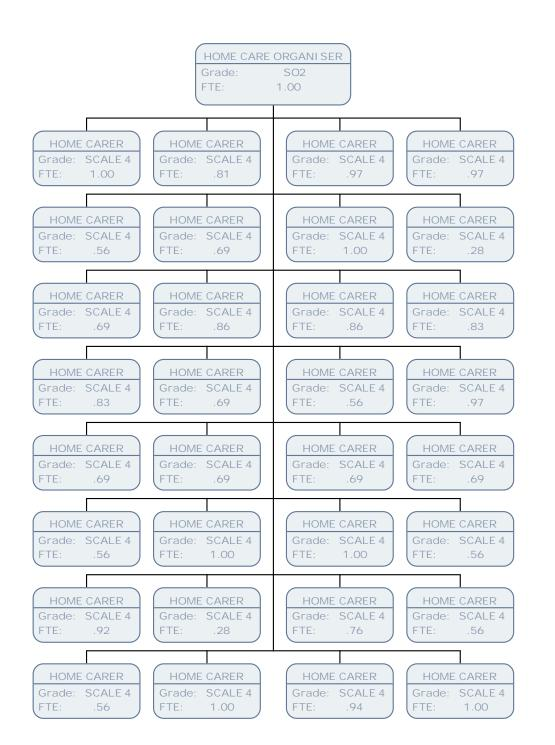
Grade: POD FTE: 1.00













TEAM MANAGER

Grade: POD

FTE: 1.00

DI RECT PAYMENTS SUPPORT & MONITORING

 Grade:
 SO2

 FTE:
 1.00

PERSONAL ASSISTANT

Grade: SCALE 5 FTE: 1.00 DAY CENTRE MANAGER

FTE: POA 1.00

DIRECT PAYMENTS OFFICER

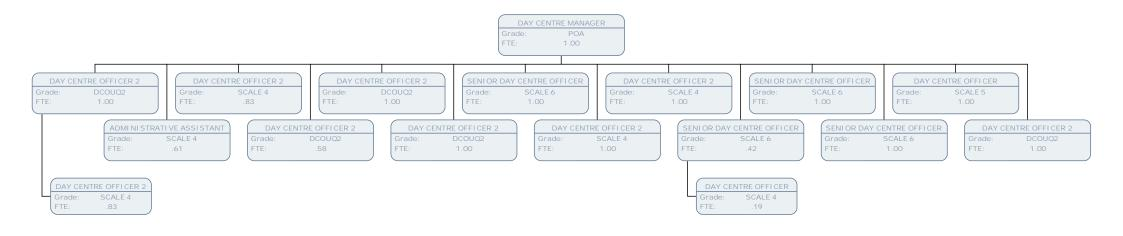
 Grade:
 SO2

 FTE:
 1.00

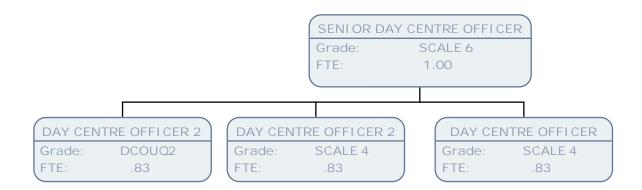
ADMINISTRATI VE ASSISTANT

Grade: FTF:

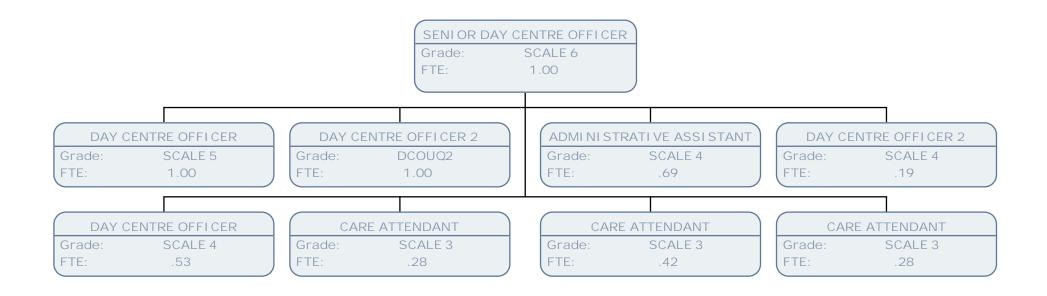




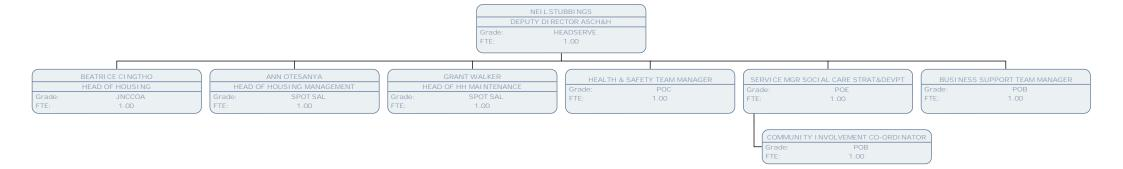














BEATRICE CINGTHO

HEAD OF HOUSING

Grade: JNCCOA

FTE: 1.00

SERVICE MANAGER BENEFITS

Grade: POF FTE: 1.00 SERVICE MANAGER HOUSING NEEDS

Grade: POE FTE: 1.00 ENFORCEMENT OFFICER DIVISIONAL EHO

Grade: POC FTE: 1.00 GRANT MANAGER
POC
1.00

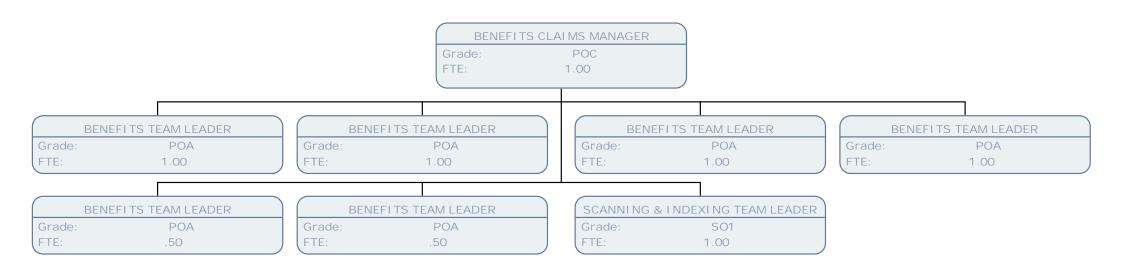
Grade:

FTE:

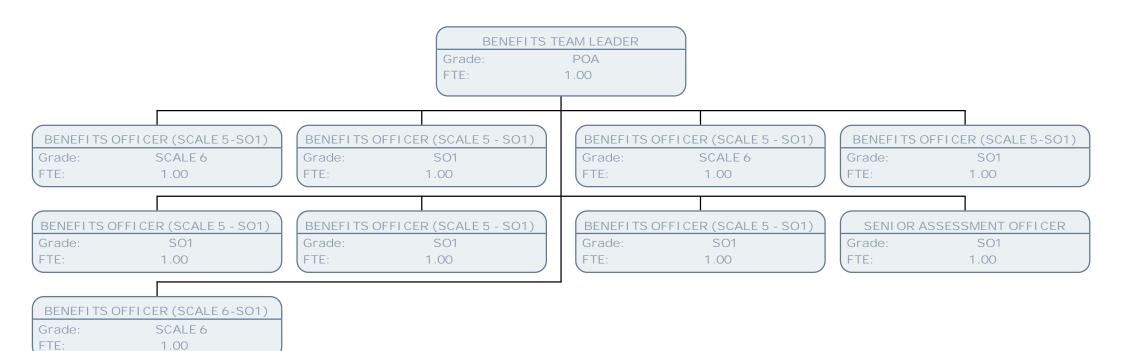




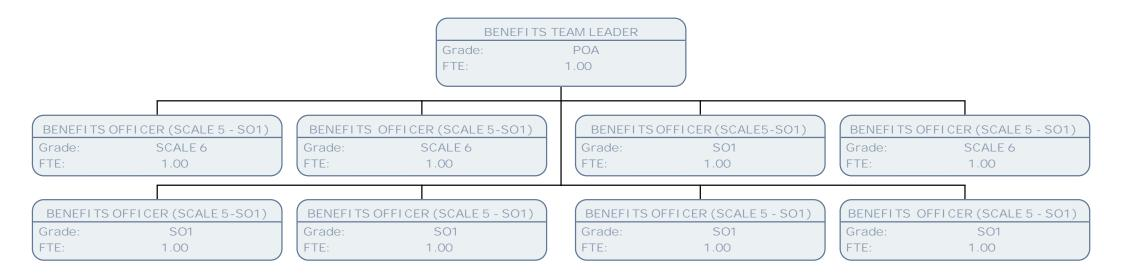




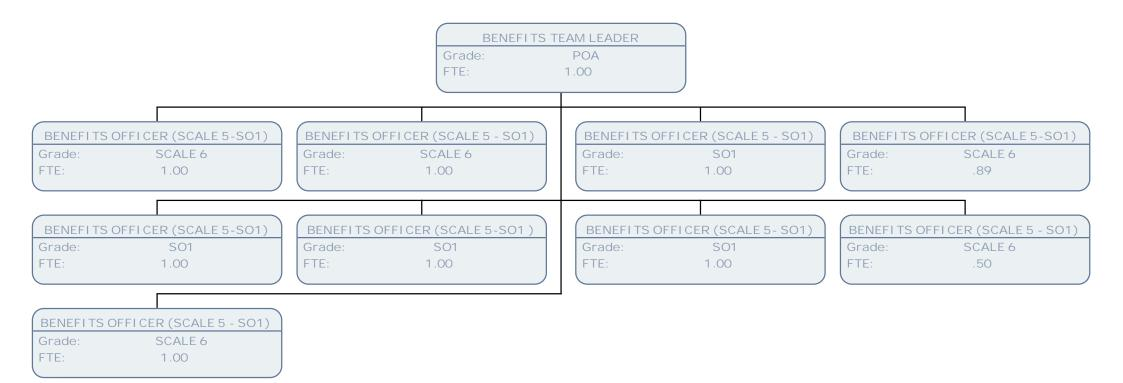












HILLINGDON

#### BENEFITS TEAM LEADER POA Grade: 1.00 FTE: BENEFITS OFFICER (SCALE 5 - SO1) SCALE 6 SO1 SCALE 6 Grade: SCALE 6 Grade: Grade: Grade: 1.00 1.00 FTE: 1.00 FTE: 1.00 FTE: FTE: BENEFITS OFFICER (SCALE 5 - SO1) BENEFITS OFFICER (SCALE 5 - SO1) SO1 SCALE 6 Grade: Grade: FTE: 1.00 FTE: 1.00



BENEFITS TEAM LEADER

Grade: POA FTE: .50

BENEFITS OFFICER (SCALE 5 - SO1)

Grade: SCALE 6

FTE: .50

BENEFITS OFFICER (SCALE 5 - SO1)

Grade: SCALE 6

FTE: .50

BENEFITS OFFICER (SCALE5 - SO1)

Grade: SCALE 6

FTE: .50

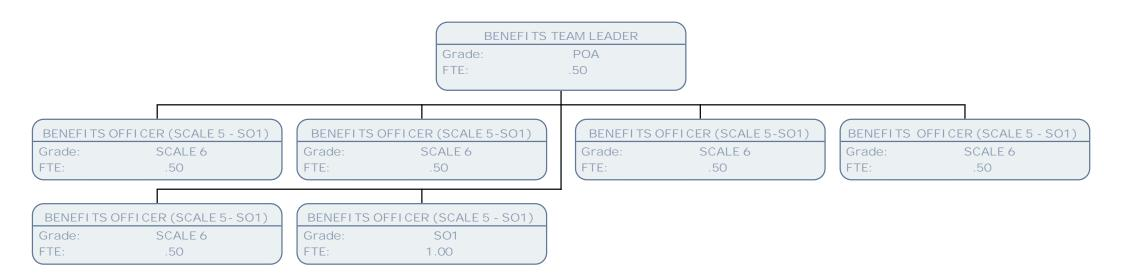
BENEFITS OFFICER (SCALE 5 - SO1)

Grade: SO1 FTE: .50

BENEFITS OFFICER (SCALE 5 - SO1)

Grade: SCALE 6 FTE: .50







## SCANNING & INDEXING TEAM LEADER SO1 Grade: FTE: 1.00 SCANNING & INDEXING OFFICER SCANNING & INDEXING OFFICER SCANNING & INDEXING OFFICER SCANNING & INDEXING OFFICER SCALE 3 Grade: SCALE 3 Grade: Grade: SCALE 3 Grade: SCALE 3 FTE: 1.00 FTE: 1.00 FTE: 1.00 FTE: 1.00 SCANNING & INDEXING OFFICER SCANNING & INDEXING OFFICER SCALE 3 SCALE 3 Grade: Grade: FTE: FTE: 1.00 1.00



QUALITY CONTROL & GOVERNANCE MANAGER

FTE: 1.00

 QUALITY CONTROL AND POLICY OFFICER
 QUALITY CONTROL AND POLICY OFFICER

 Grade:
 POA

 FTE:
 1.00

 FTE:
 1.00

APPEALS AND COMPLAINTS OFFICER

Grade: POA

FTE: 1.00

APPEALS AND COMPLAINTS OFFICER


Grade: POA

FTE: 1.00

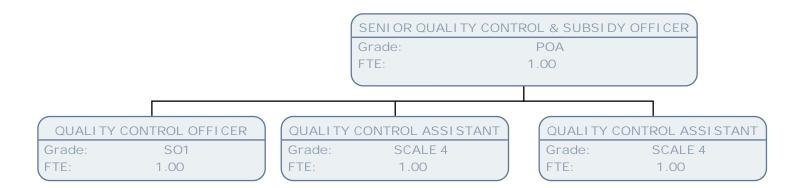
SENIOR QUALITY CONTROL & SUBSIDY OFFICER
Grade: POA
FTE: 1.00

SENI OR QUALITY CONTROL & SUBSI DY OFFI CER
Grade: POA
FTE: 1.00

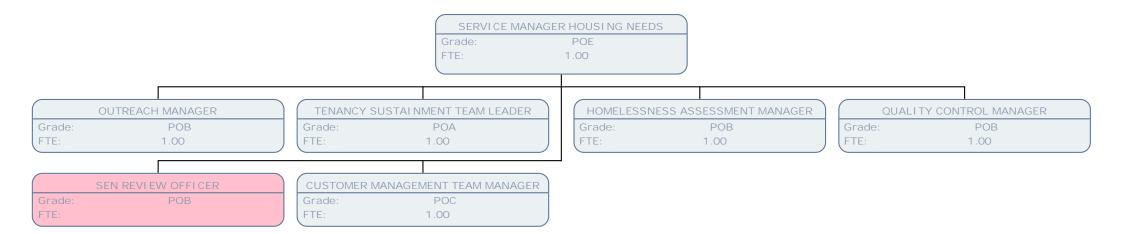




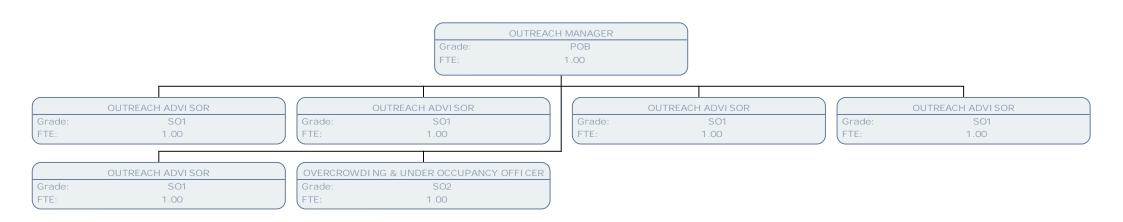














TENANCY SUSTAI NMENT TEAM LEADER

Grade: POA FTE: 1.00

Grade: SO1 Grade: FTE: 1.00 FTE:

Grade: SO1

1.00

.00

TENANCY SUSTAINMENT OFFICER

Grade: SO1 FTE: 1.00 ALLOCATIONS OFFICER

Grade: SO1 FTE: 1.00

SENI OR PROCUREMENT OFFI CER

Grade: POA FTE: 1.00

ALLOCATIONS OFFICER

Grade: SO1 FTE: 1.00



HOMELESSNESS ASSESSMENT MANAGER

Grade: POB FTE: 1.00

HOMELESSNESS ASSESSMENT OFFICER

Grade: SO2 FTE: 1.00 HOMELESSNESS ASSESSMENT OFFICER

Grade: SO2 FTE: 1.00 HOMELESSNESS ASSESSMENT OFFI CER

Grade: POA FTE: 1.00

HOMELESSNESS ASSESSMENT OFFI CER

Grade: S02 FTE: 1.00







CUSTOMER MANAGEMENT TEAM MANAGER

Grade: POC FTE: 1.00

CUSTOMER MANAGEMENT TEAM LEADER

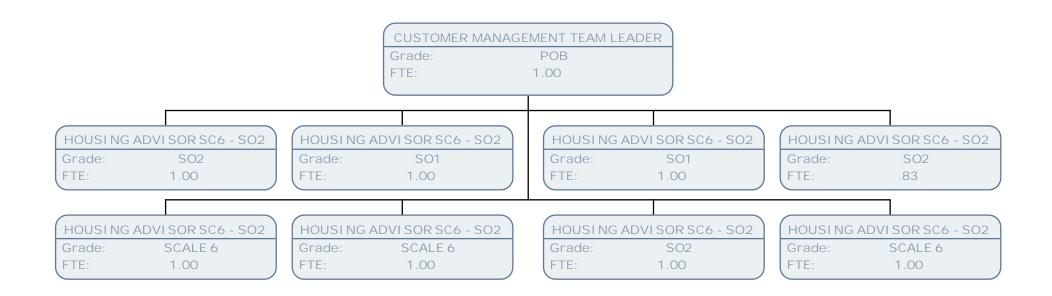
Grade: POB FTE: 1.00 CUSTOMER MANAGEMENT TEAM MANAGER

Grade: POB FTE: 1.00 CUSTOMER MANAGEMENT TEAM MANAGER

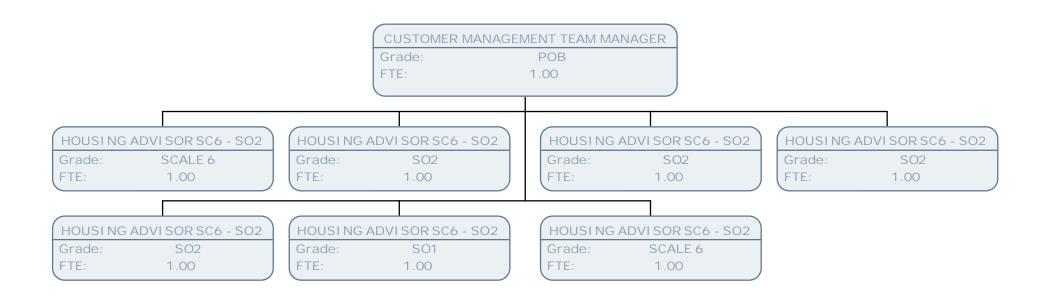
Grade: POB FTE: 1.00 CUSTOMER MANAGEMENT TEAM MANAGER

Grade: POB FTE: 1.00





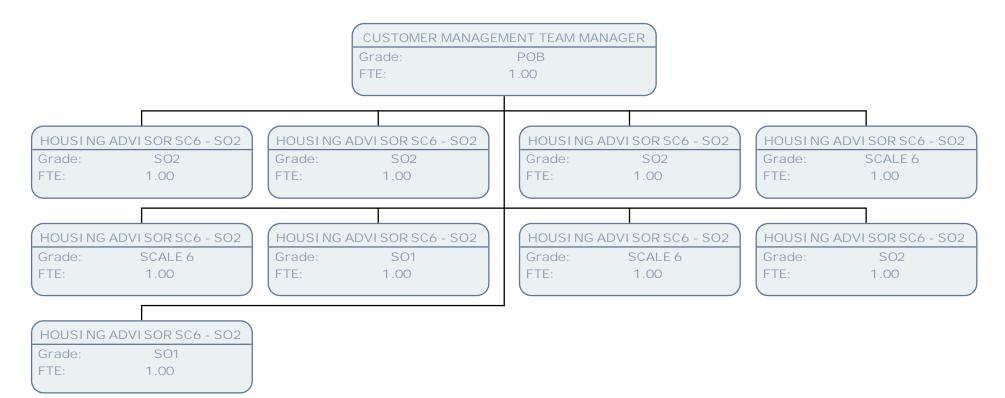






## CUSTOMER MANAGEMENT TEAM MANAGER POB Grade: FTE: 1.00 HOUSING ADVISOR SC6 - SO2 Grade: SCALE 6 SO2 Grade: SO2 Grade: SO2 Grade: FTE: 1.00 FTE: 1.00 FTE: 1.00 FTE: 1.00 HOUSING ADVISOR SC6 - SO2 HOUSING ADVISOR SC6 - SO2 SCALE 6 Grade: SO2 Grade: FTE: 1.00 FTE: 1.00







ENFORCEMENT OFFICER DIVISIONAL EHO

Grade: FTE:

POC 1.00

SENIOR PRINCIPAL EHO OFFICER

POB Grade: FTE: 1.00

PRINCIPAL ENVIRONMENTAL HEALTH OFFICER

Grade: POB FTE: 1.00

PRINCIPAL HOUSING SURVEYOR

POB Grade: FTE: 1.00

PRINCIPAL ENVIRONMENTAL HEALTH OFFICER

Grade: POB FTE: .50

SENIOR HOUSING ENFORCEMENT OFFICER

Grade: POA FTE: 1.00



PRINCIPAL HOUSING SURVEYOR

Grade: FTE: POB 1.00

TEMPORARY ACCOMMODATION SURVEYOR

Grade: POA

FTE: .69

SENIOR HOUSING SURVEYOR

Grade: POA

FTE: 1.00

SENIOR HOUSING SURVEYOR

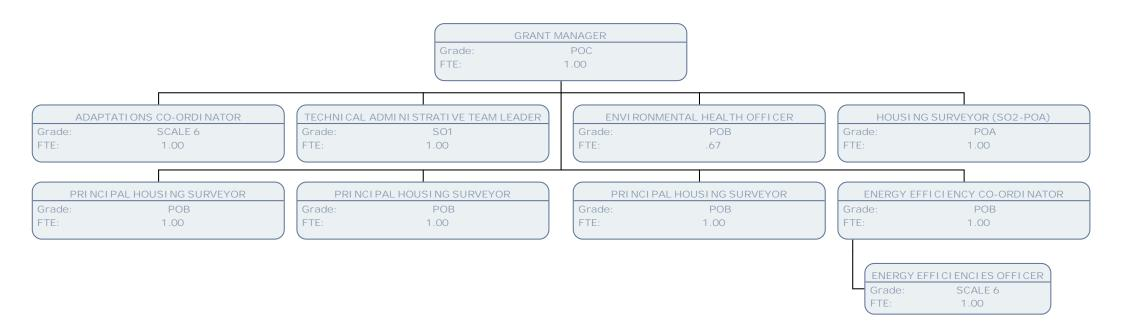
Grade: POA FTE: 1.00

EMPTY PROPERTY ENFORCEMENT OFFICER

 Grade:
 SO2

 FTE:
 1.00







TECHNICAL ADMINISTRATIVE TEAM LEADER

Grade: SO1 FTE: 1.00

TECHNICAL ADMINISTRATION OFFICER

Grade: SCALE 5

FTE: .67

TECHNI CAL ADMINI STRATI ON OFFI CER

Grade: SCALE 5 FTE: .85

TECHNICAL ADMINISTRATION OFFICER

Grade: SCALE 5 FTE: 1.00



ANN OTESANYA

HEAD OF HOUSING MANAGEMENT

Grade: SPOT SAL FTE: 1.00

HOUSING MANAGER HOME OWNERSHIP

Grade: POD FTE: 1.00

HEAD OF ESTATE MANAGEMENT

Grade: POE FTE: 1.00 CUSTOMER ENGAGEMENT MANAGER

Grade: POB FTE: 1.00

HOUSING MANAGER INCOME

Grade: POD FTE: 1.00

TELECARE CO-ORDI NATOR

Grade: POA FTE: 1.00



HOUSING MANAGER HOME OWNERSHIP

Grade: POD FTE: 1.00

SENIOR SALES ADVISOR

Grade: SCALE 6

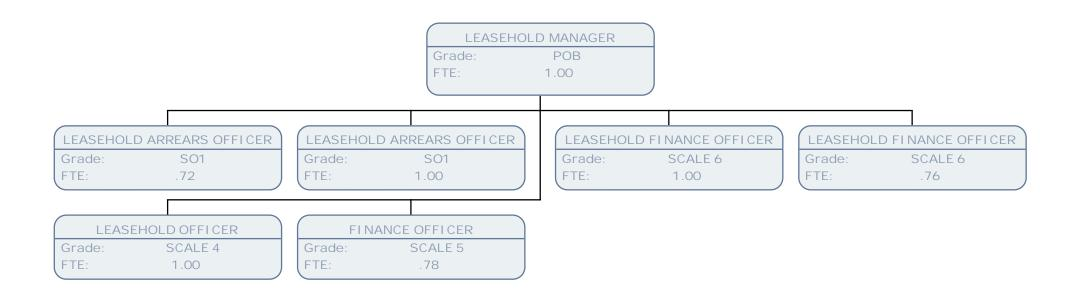
FTE: 1.00

LEASEHOLD DEVELOPMENT OFFICER

Grade: SO2 FTE: 1.00 LEASEHOLD MANAGER

Grade: POB FTE: 1.00







HEAD OF ESTATE MANAGEMENT

Grade: POE FTE: 1.00

HOUSING MANAGER

Grade: POD

FTE: 1.00

COMMUNITY HOUSING TEAM LEADER

Grade: POB

FTE: 1.00

HOUSING ADVISER

Grade: SCALE 4

1.00

SCALE 4

1.00

HOUSING ADVISER

FTE:

Grade: FTE:

COMMUNITY HOUSING OFFICER

Grade: SO1

FTE: 1.00

COMMUNITY HOUSING OFFICER

Grade: SO1

ESTATES SERVICES MANAGER

POC

1.00

1.00

Grade:

FTE:

FTE:

COMMUNITY HOUSING TEAM LEADER
Grade: POB
FTE: 1.00

RECEPTIONIST

RECEPTIONIST

Grade: SCALE 4

FTE: 1.00

COMMUNITY HOUSING OFFICER

Grade: SO1

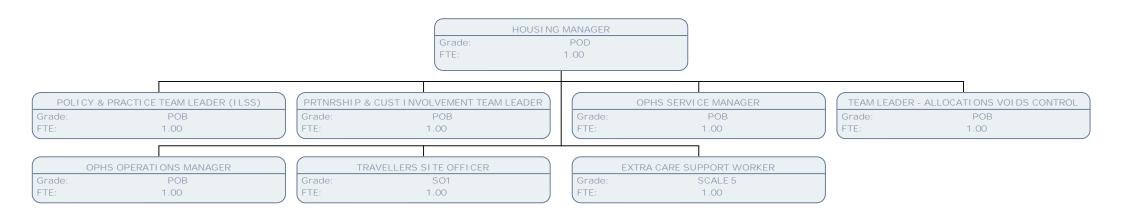
FTE: 1.00

Grade: POB
FTE: 1.00

COMMUNITY HOUSING OFFICER
Grade: SO1
FTE: 1.00

Grade: SO1
FTE: 1.00







## POLICY & PRACTICE TEAM LEADER (ILSS) POB Grade: FTE: 1.00 SUPPORT WORKER TEAM ADMINISTRATOR SUPPORT WORKER SUPPORT WORKER SPOT SAL SCALE 5 SPOT SAL SO2 Grade: Grade: Grade: Grade: FTE: 1.00 FTE: 1.00 FTE: .83 FTE: 1.00 SUPPORT WORKER SO2 Grade: FTE: .83



# PRTNRSHIP & CUST I NVOLVEMENT TEAM LEADER

POB Grade: FTE: 1.00

SUPPORT WORKER

Grade: .83 FTE:

SO2

SUPPORT WORKER

Grade: SO2 FTE: 1.00

SUPPORT WORKER

Grade: SO2 FTE: 1.00


SUPPORT WORKER

SO2 Grade: FTE: 1.00

## TENANCY SUPPORT WORKER

SO2 Grade: FTE: 1.00





TEAM LEADER - ALLOCATIONS VOIDS CONTROL

Grade: POB FTE: 1.00

ALLOCATIONS OFFICER

Grade: SCALE 6

FTE: 1.00

ALLOCATIONS OFFICER

Grade: SCALE 6

FTE: 1.00

VOIDS OFFICER

Grade: SCALE 6

FTE: 1.00

ALLOCATIONS OFFICER

Grade: SCALE 6 FTE: 1.00

ALLOCATIONS SUPPORT OFFICER

Grade: SCALE 4 FTE: 1.00



ESTATES SERVICES MANAGER

Grade: POC FTE: 1.00

ESTATE SERVICES SUPERVISOR

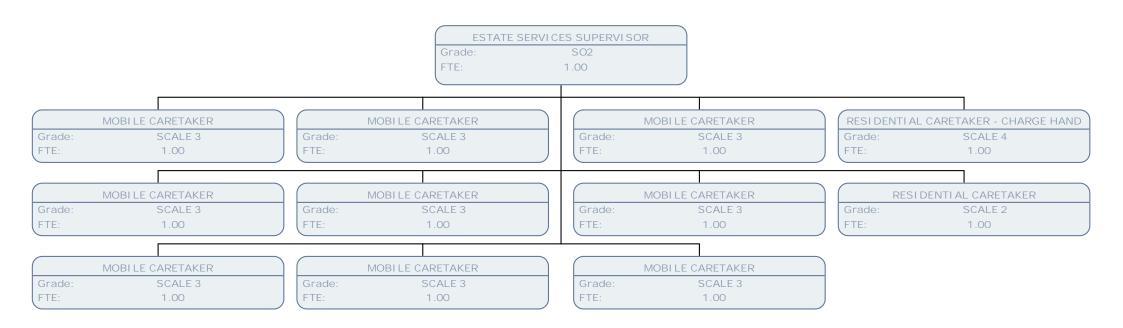
Grade: \$02 FTE: 1.00 ESTATES SERVICES SUPERVISOR

Grade: SO2 FTE: 1.00 SERVICE ADMINISTRATOR

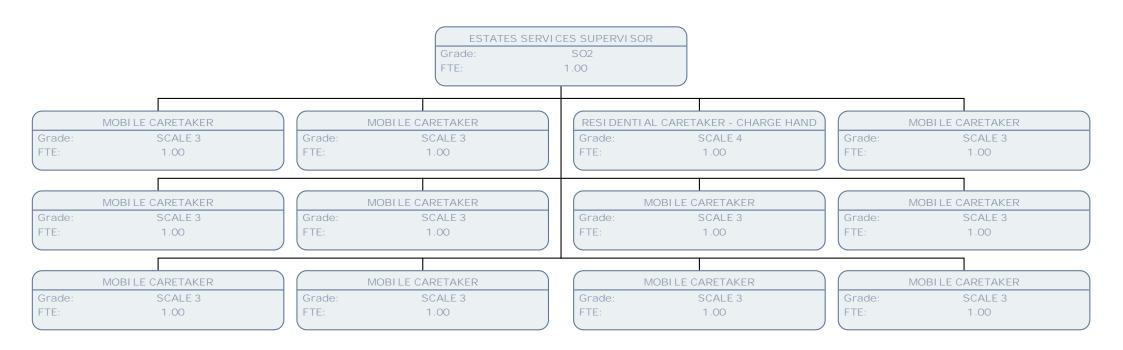
Grade: SCALE 5 FTE: 1.00 ESTATES SERVICES SUPERVISOR

Grade: SO2 FTE: 1.00











ESTATES SERVICES SUPERVISOR

Grade: SO2

FTE: 1.00

MOBILE CARETAKER

Grade: SCALE 3

FTE: 1.00

MOBILE CARETAKER

Grade: SCALE 3
FTE: 1.00

MOBILE CARETAKER

Grade: SCALE 3

FTE: 1.00

MOBI LE CARETAKER SCALE 3

Grade: SCALE TI.00

RESIDENTIAL CARETAKER - CHARGE HAND

Grade: SCALE 4 FTE: 1.00

MOBILE CARETAKER

Grade: SCALE 3

FTE: 1.00

MOBI LE CARETAKER

Grade: SCALE 3 FTE: 1.00

RESIDENTIAL CARETAKER

Grade: SCALE 2

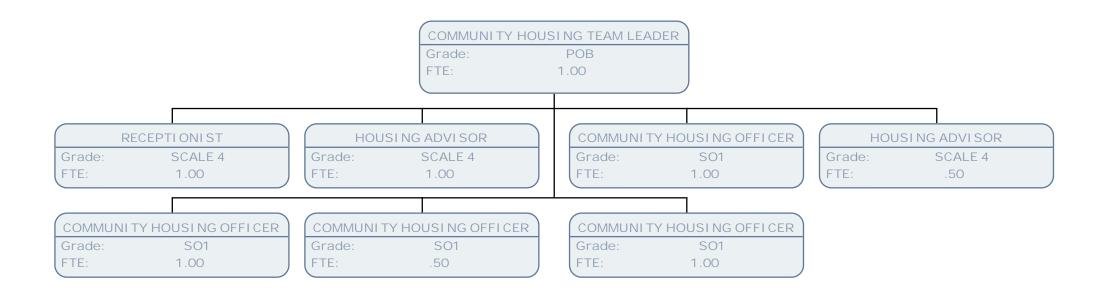
FTE: 1.00

MOBI LE CARETAKER

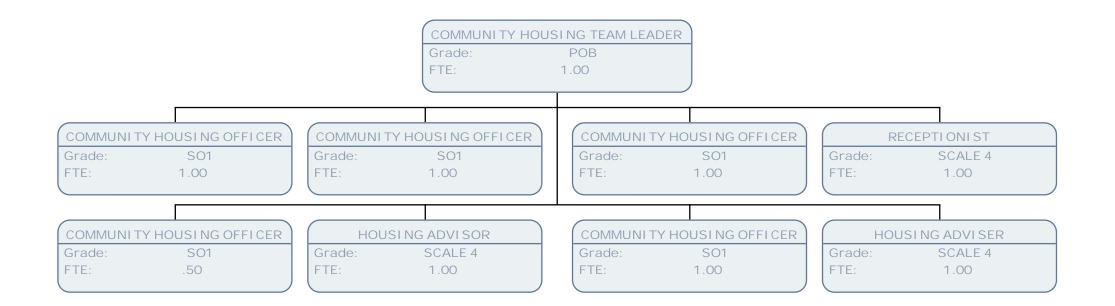
Grade: SCALE 3 FTE: 1.00

MOBI LE CARETAKER
Grade: SCALE 3
FTE: 1.00











CUSTOMER ENGAGEMENT MANAGER

Grade: POB FTE: 1.00

BUSINESS SUPPORT MANAGER

Grade: POA FTE: .83

COMMUNITY INVOLVEMENT TEAM LEADER

Grade: POA FTE: 1.00



COMMUNITY INVOLVEMENT TEAM LEADER

Grade: POA FTE: 1.00

COMMUNITY INVOLVEMENT CO-ORDINATOR

Grade: SO2 FTE: 1.00 COMMUNITY INVOLVEMENT CONSULT ADVISOR

Grade: SCALE 6 FTE: 1.00 COMMUNITY INVOLVEMENT CO-ORDINATOR

 Grade:
 SO1

 FTE:
 1.00



HOUSING MANAGER INCOME

POD Grade:

FTE: 1.00

RENT ACCOUNT MANAGER

POC Grade:

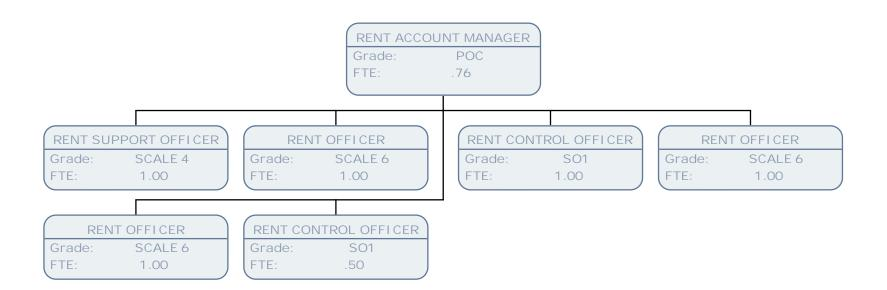
FTE: .76 TEAM LEADER RENT ARREARS TEAM

POB Grade: FTE: 1.00

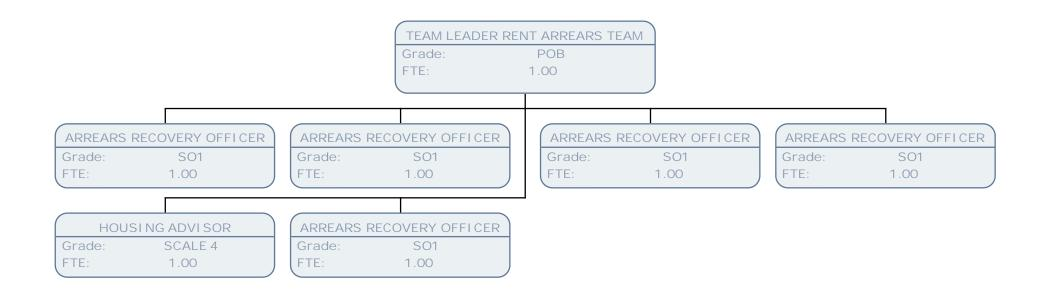
TEAM LEADER RENT ARREARS TEAM

POB Grade: FTE: 1.00

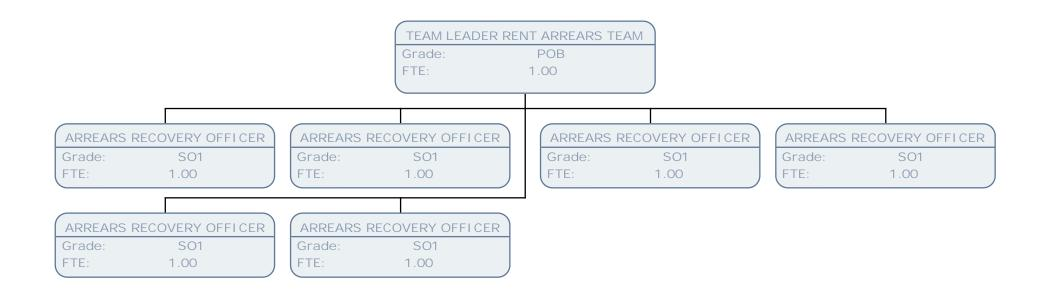














GRANT WALKER HEAD OF HH MAI NTENANCE Grade: FTE: 1.00 HEALTH & SAFETY MANAGER (SCALE POA-POD) PROGRAMME & ASSET MANAGER HEAD OF PLANNED WORKS HEAD OF RESPONSIVE REPAIRS POD Grade: POE POF Grade: POD Grade: Grade: FTE: 1.00 FTE: 1.00 FTE: 1.00 FTE: 1.00 HEALTH & SAFETY ADVISOR (MAT COVER)

FTE:

1.00



PROGRAMME & ASSET MANAGER

Grade: POD FTE: 1.00

SENIOR BUILDING SURVEYOR

Grade: POC FTE: .58

ASSET DATA MANAGER

Grade: POC FTE: 1.00 PROGRAMME MANAGER (ADAPTATIONS)

 Grade:
 SO2

 FTE:
 1.00



ASSET DATA MANAGER

Grade: POC FTE: 1.00

ASSET DATA OFFICER

Grade: SCALE 5

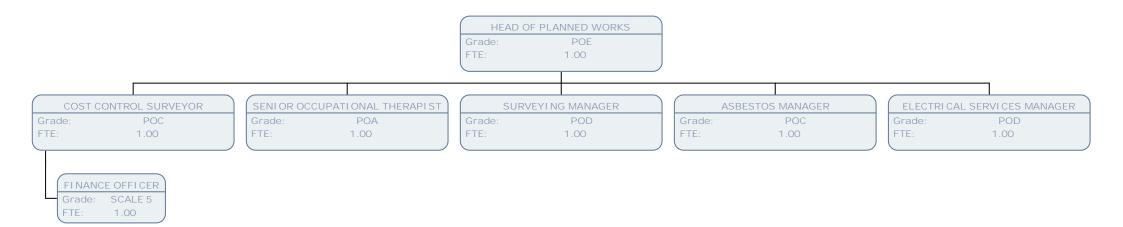
FTE: 1.00

ASSISTANT STOCK CONDITION SURVEYOR

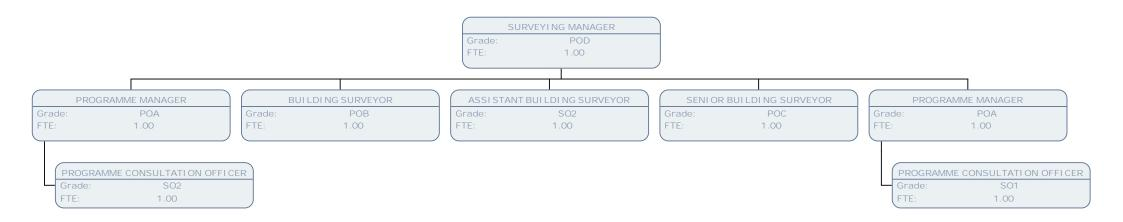
Grade: SO2 FTE: 1.00 STOCK CONDITION SURVEYOR

Grade: POA FTE: 1.00

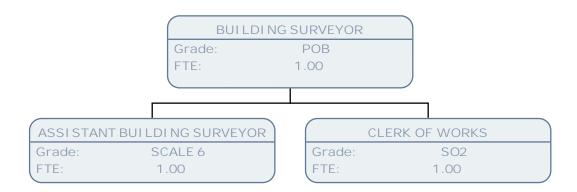




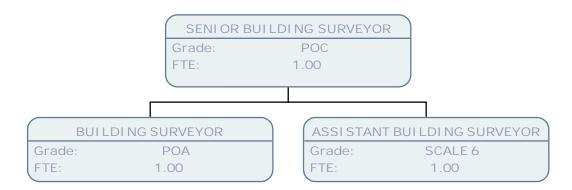




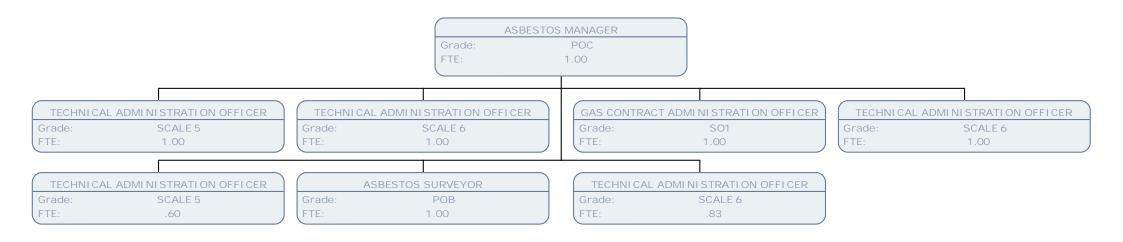




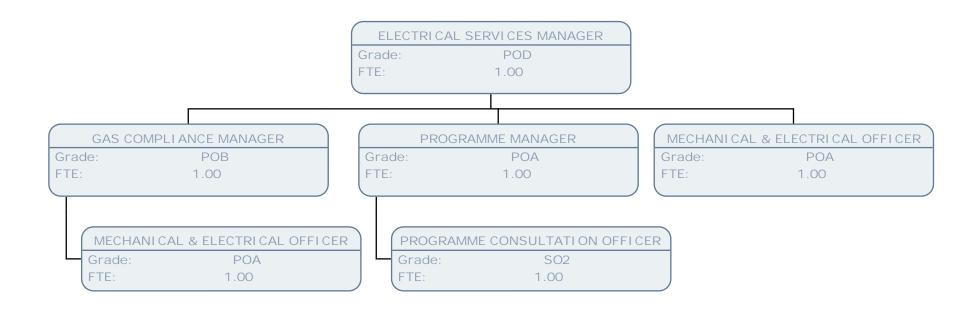




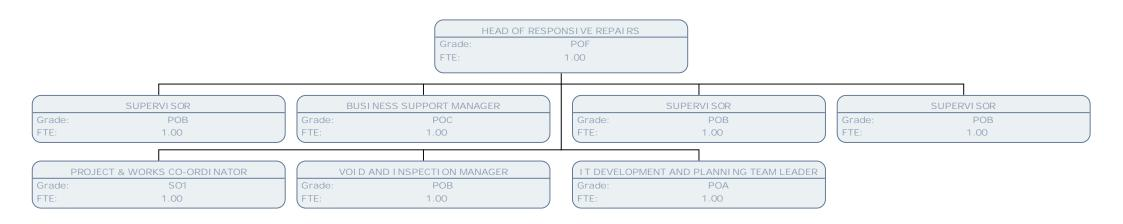




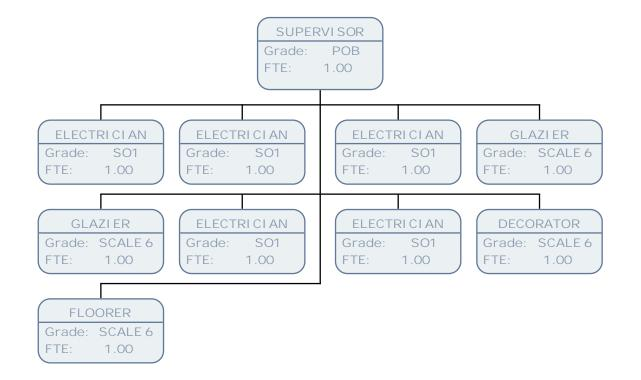




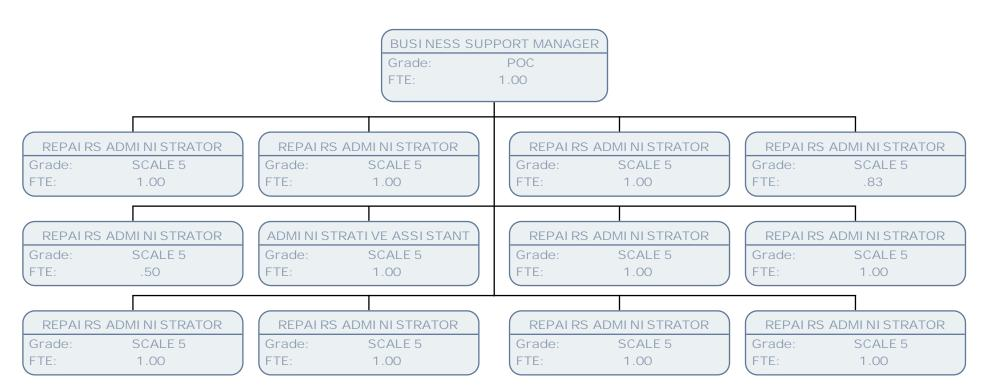




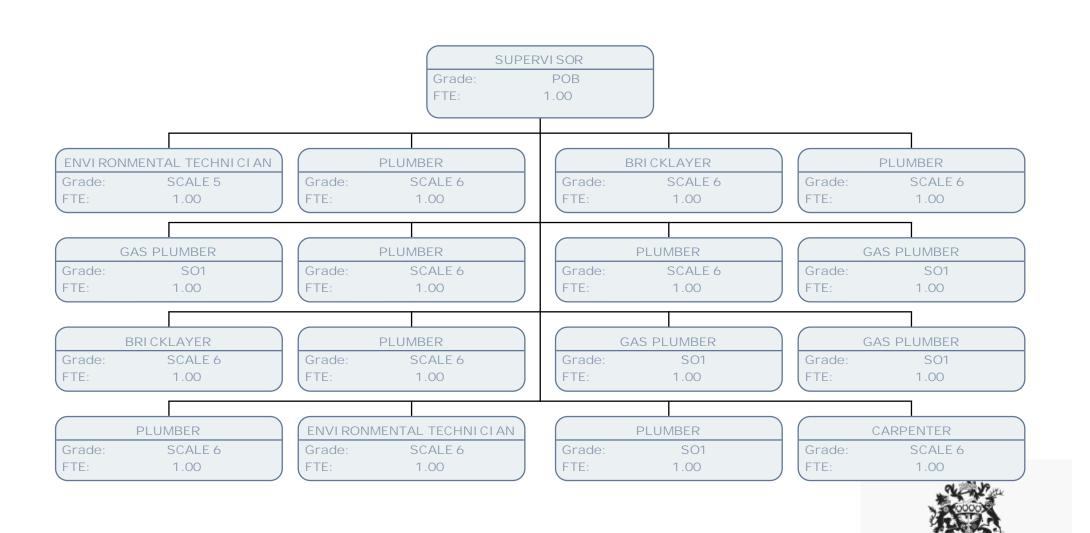




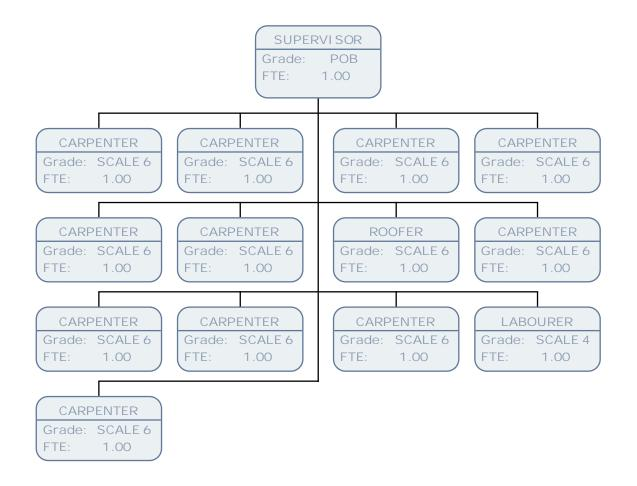




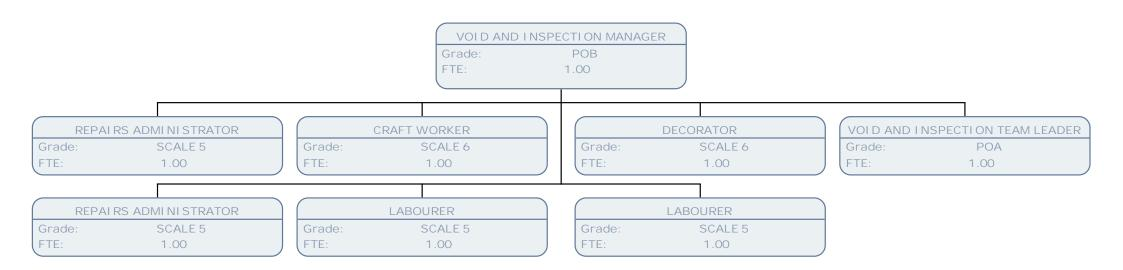




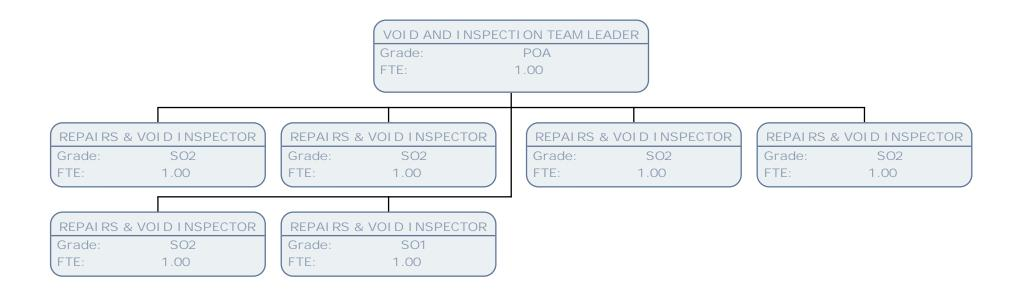
HILLINGDON













BUSINESS SUPPORT TEAM MANAGER Grade: POB FTE: 1.00 BUSINESS SUPPORT OFFICER DI RECTORATE SUPPORT TEAM MANAGER BUSINESS SUPPORT OFFICER BUSINESS SUPPORT OFFI CER Grade: SCALE 6 Grade: POA Grade: SCALE 6 Grade: SCALE 6 FTE: FTE: FTE: .67 1.00 FTE: 1.00 1.00 SNR DI RECTORATE SUPPORT OFF (ME&CABINET) BUSINESS SUPPORT ADMINISTRATOR Grade: Grade: SCALE 6 FTE: 1.00 FTE: 1.00 MEMBERS ENQUIRY AND FOI ASSISTANT Grade: FTE:



DI RECTORATE SUPPORT TEAM MANAGER

Grade: POA FTE: 1.00

SENIOR DIRECTORATE SUPPORT OFFICER

Grade: SO1 FTE: .42

SENIOR DI RECTORATE SUPPORT OFFICER

Grade: SO1 FTE: 1.00

SENIOR DI RECTORATE SUPPORT OFFICER

Grade: SO1 FTE: .56

SENIOR DI RECTORATE SUPPORT OFFICER

Grade: SO1 FTE: 1.00

SENIOR DI RECTORATE SUPPORT OFFICER

Grade: SO1 FTE: .50

SENIOR DIRECTORATE SUPPORT OFFICER

Grade: SO1 FTE: 1.00

PERSONAL ASSISTANT TO HEAD HSG MGMT

Grade: SCALE 6 FTE: 1.00



SHARON TOWNSEND

HEAD OF DISABILTY & MENTAL HLTH SERVICES

Grade: JNCCOASTD

FTE: 1.00

SERVICE MANAGER PERSONALISED SRVS ADULTS

Grade: POF

FTE: 1.00

SERVICE MANAGER - SPECIALIST SERVICES

Grade: POF

FTE:

COMMUNITY SERVICE MANAGER

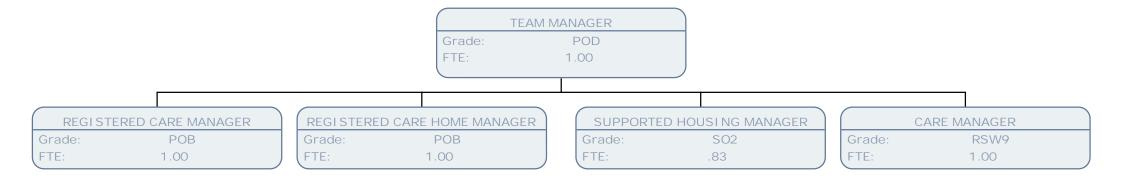
Grade: SPOT SA

FTE:



SERVICE MANAGER PERSONALISED SRVS ADULTS POF Grade: FTE: 1.00 TEAM MANAGER TEAM MANAGER PROJECT SUPPORT OFFICER ADMINISTRATIVE ASSISTANT SCALE 5 Grade: POD POD Grade: Grade: SCALE 4 Grade: FTE: 1.00 FTE: 1.00 FTE: .58 FTE: .58







REGISTERED CARE MANAGER

POB Grade: FTE: 1.00

**ASSISTANT MANAGER** 

POA Grade:

FTE: 1.00 RESIDENTIAL CARE WORKER

SCALE 4 Grade:

FTE: 1.00 RESIDENTIAL CARE WORKER

RSWB Grade:

FTE: .83 SENI OR RESIDENTI AL WORKER

SCALE 6 Grade:

FTE: 1.00

RESIDENTIAL CARE WORKER

**RSWB** Grade:

FTE: .83 SENIOR RESIDENTIAL WORKER

Grade: SCALE 6

FTE: 1.00 NIGHT RESIDENTIAL WORKER

Grade: RSWB FTE: .56

SENIOR RESIDENTIAL WORKER

Grade: SCALE 6 FTE: .42

TEAM LEADER

SCALE 6 Grade:

FTE: 1.00 NIGHT RESIDENTIAL WORKER

**RSWB** Grade:

FTE: .56 RESIDENTIAL CARE WORKER

**RSWB** Grade:

.83 FTE:

RESIDENTIAL CARE WORKER

SCALE 4 Grade: FTE: 1.00

RESIDENTIAL CARE WORKER

SCALE 4 Grade:

FTE: 1.00 RESIDENTIAL CARE WORKER

RSWB Grade:

FTE: 1.00 ADMINISTRATIVE ASSISTANT

SCALE 4 Grade:

FTE: 1.00 RESIDENTIAL CARE WORKER

SCALE 4 Grade:

FTE: 1.00

NIGHT RESIDENTIAL WORKER

Grade: SCALE 2

FTE: .56 TEAM LEADER

Grade: SCALE 6

FTE:

.56

RESIDENTIAL CARE WORKER

Grade: SCALE 4

FTE: 1.00 SENI OR RESIDENTI AL WORKER

Grade: SCALE 6

FTE: 1.00

NIGHT RESIDENTIAL WORKER

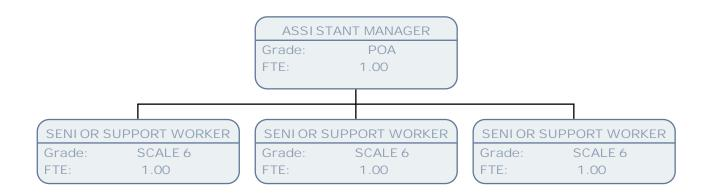
Grade: SCALE 2

FTE: .56 RESIDENTIAL CARE WORKER

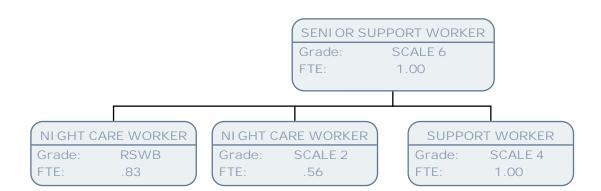
Grade: SCALE 4

FTE: .83

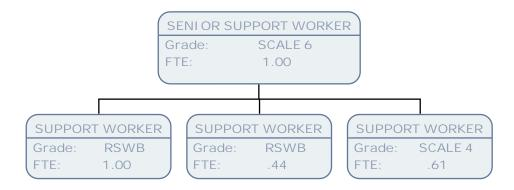




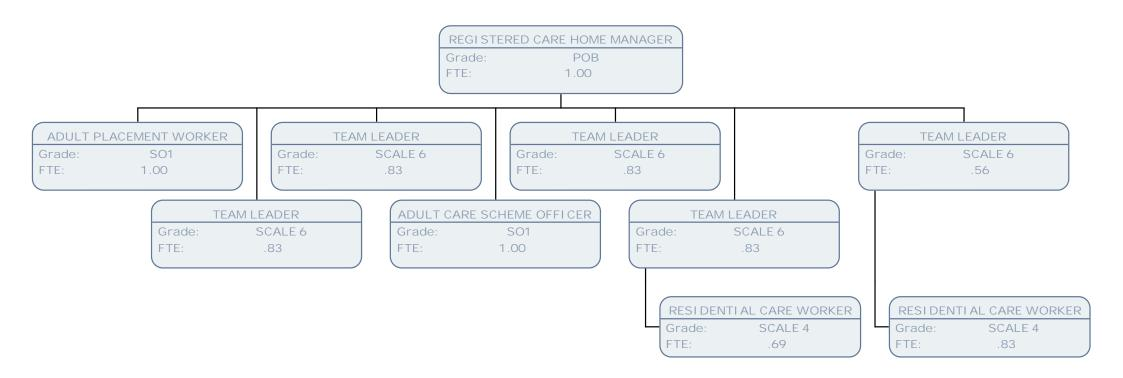




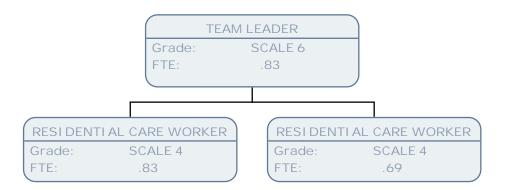




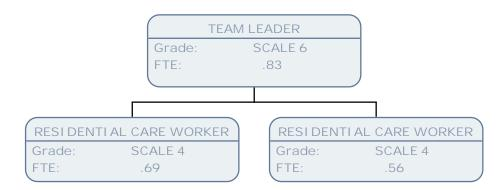




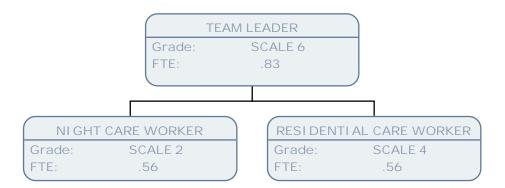




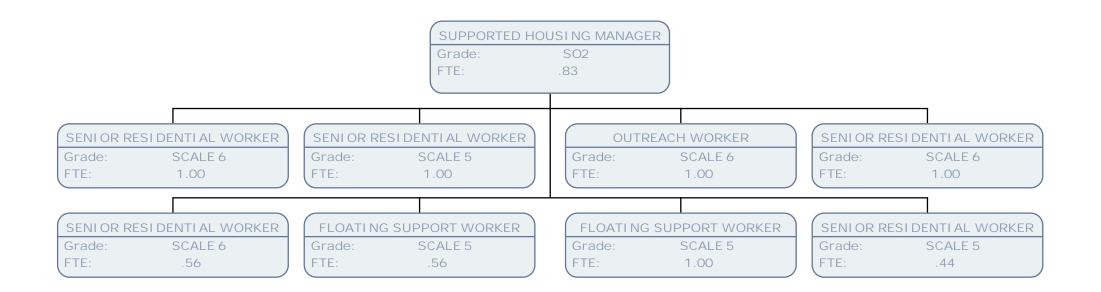




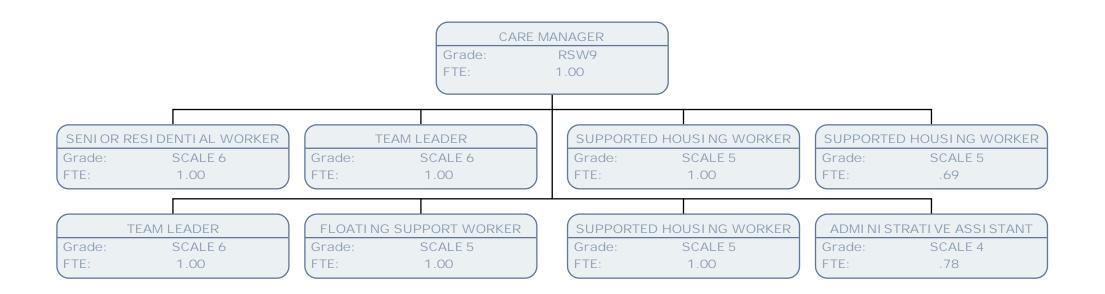









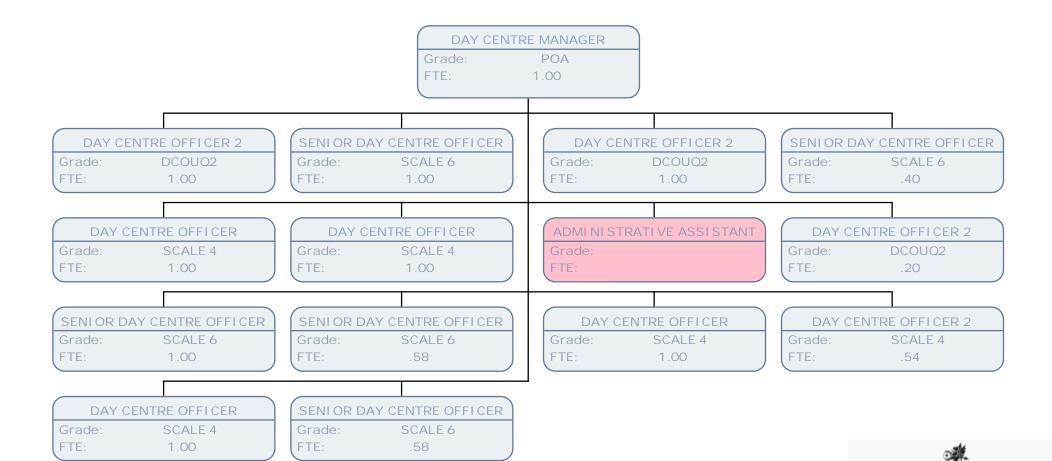












REGISTERED CARE HOME MANAGER

FTE:

TEAM LEADER

Grade: SCALE 6

FTE: 1.00 RESIDENTIAL CARE WORKER

Grade: **RSWB** 

.33 FTE:

RESIDENTIAL CARE WORKER

Grade: SCALE 4

FTE: 1.00 NI GHT RESI DENTI AL WORKER

Grade: **RSWB** 

FTE: .56

NIGHT RESIDENTIAL WORKER

**RSWB** Grade:

FTE: .56 RESIDENTIAL CARE WORKER

Grade: SCALE 4

FTE: .83 TEAM LEADER

SCALE 6 Grade:

FTE: 1.00 ADMINISTRATIVE ASSISTANT

SCALE 4 Grade:

FTE: 1.00

NI GHT CARE WORKER

SCALE 2 Grade:

FTE: .83 RESIDENTIAL CARE WORKER

SCALE 4 Grade:

FTE: 1.00 RESIDENTIAL CARE WORKER

SCALE 4 Grade:

FTE: .64 RESIDENTIAL CARE WORKER

SCALE 4 Grade: FTE: .83

NIGHT RESIDENTIAL WORKER

Grade: SCALE 2

.25 FTE:

TEAM LEADER

SCALE 6 Grade:

FTE: 1.00 RESIDENTIAL CARE WORKER

SCALE 4 Grade:

FTE: 1.00

RESIDENTIAL CARE WORKER

SCALE 4 Grade: FTE: .83

RESIDENTIAL CARE WORKER

SCALE 4 Grade:

FTE: .56

RESIDENTIAL CARE WORKER

SCALE 4 Grade:

FTE: 1.00 RESIDENTIAL CARE WORKER

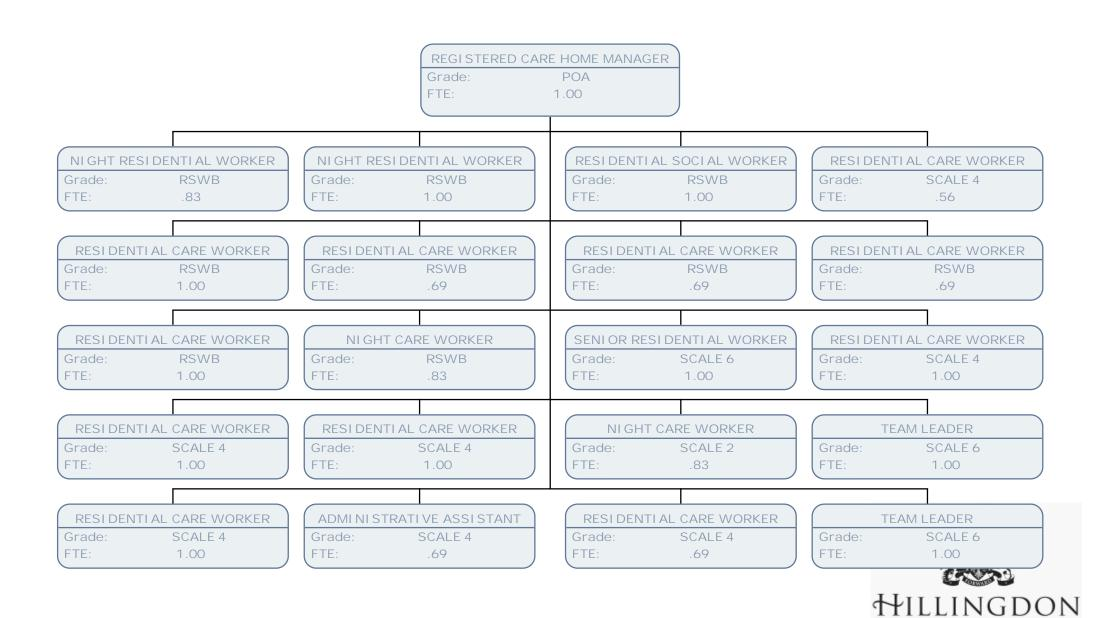
SCALE 4 Grade: FTE: 1.00

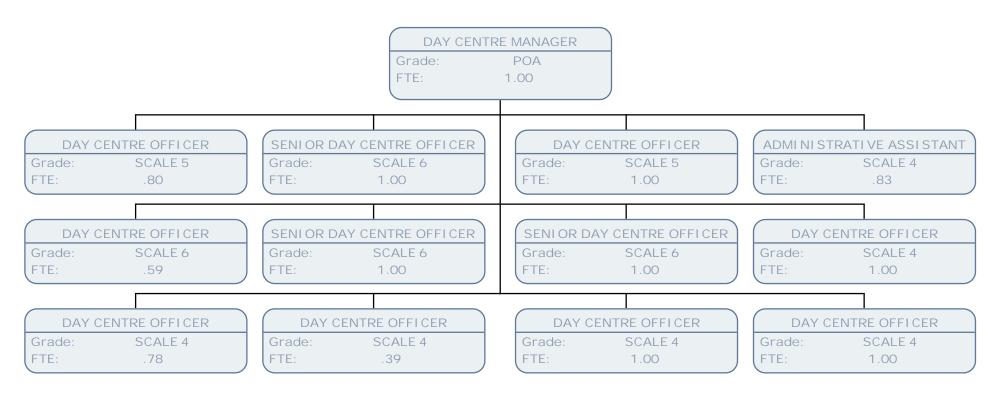
TEAM LEADER

SCALE 6 Grade:

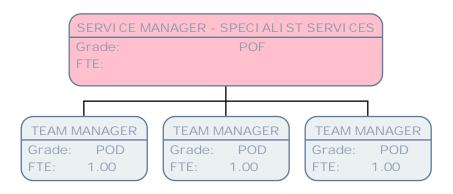
FTE: 1.00



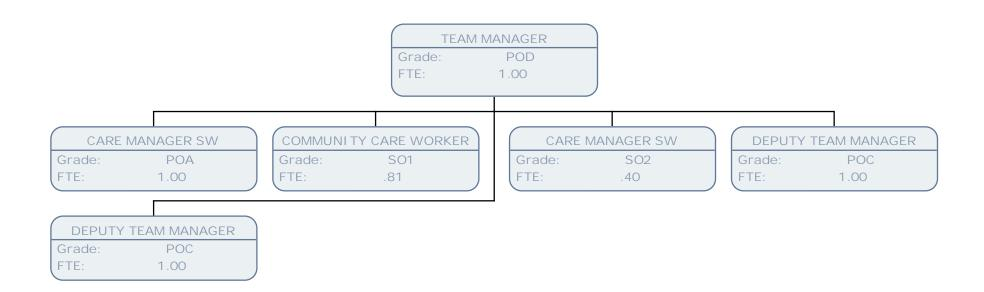




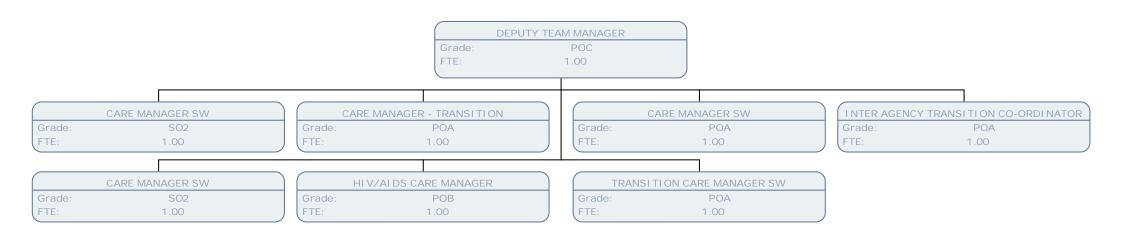




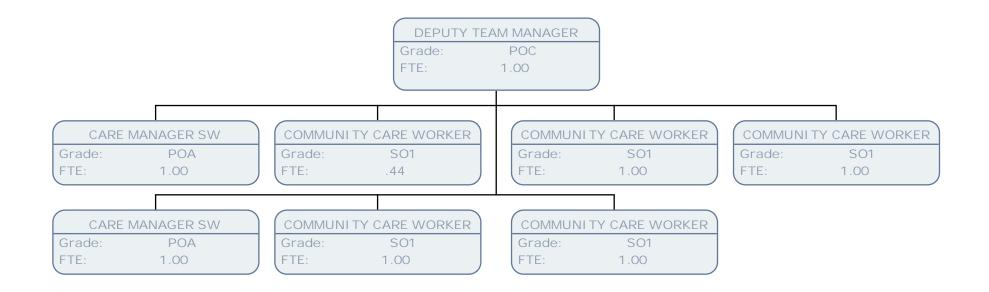




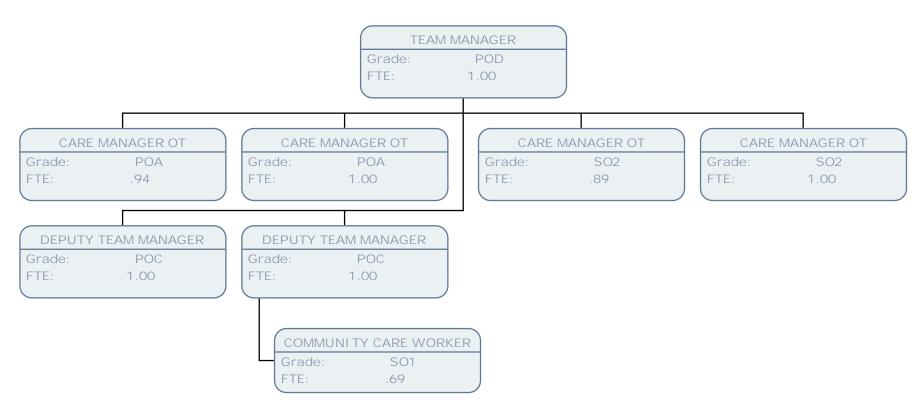




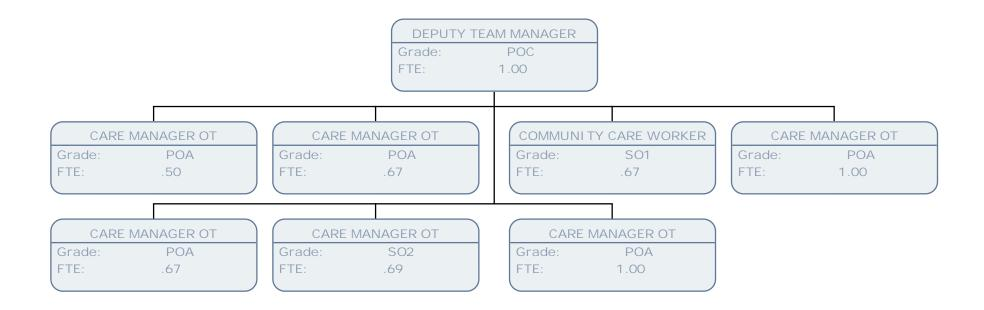




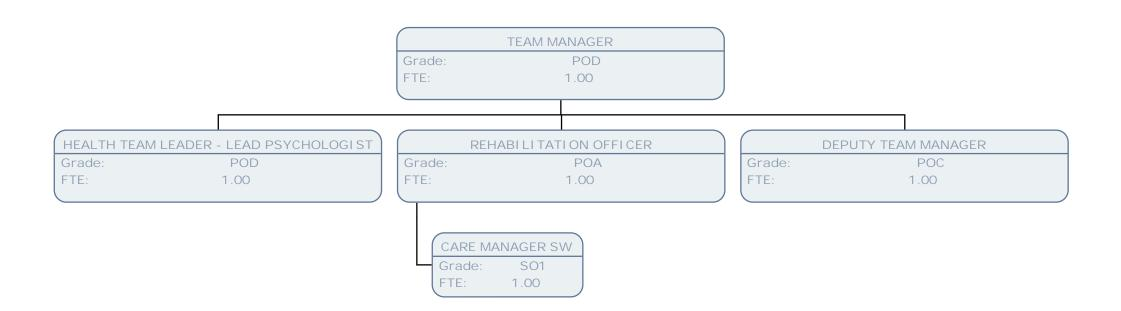




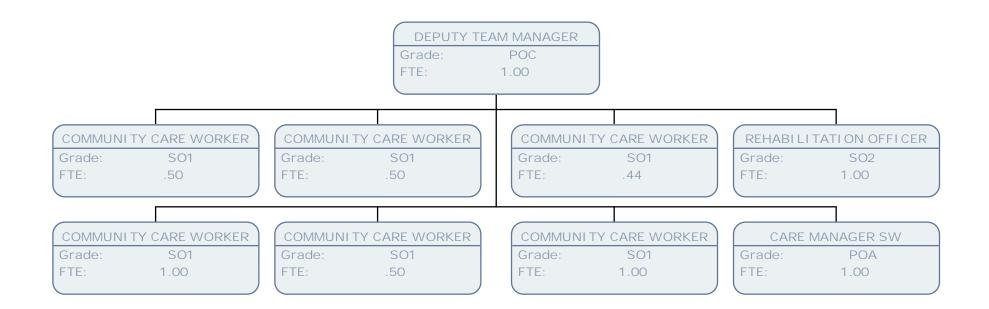




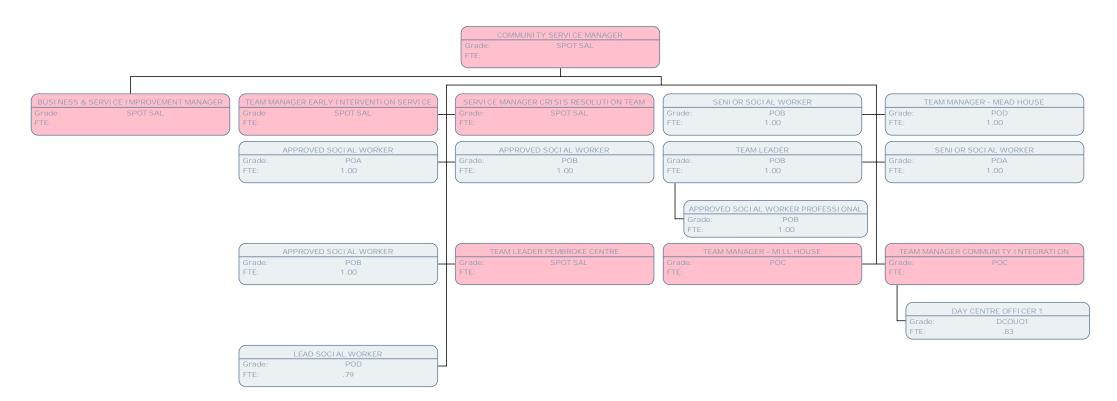














SERVICE MANAGER CRISIS RESOLUTION TEAM

Grade: SPOT SAI

FTE:

TEAM LEADER CRISIS RESOLUTION TEAM

Grade: SPOT SAL

FTE:

TEAM LEADER CRISIS RESOLUTION TEAM

Grade: SPOT SAL

FTE:

TEAM LEADER CRISIS RESOLUTION TEAM

Grade: SPOT SAL

FTE:





Grade: POB FTE: 1.00

ADMINISTRATI VE MANAGER

Grade: SCALE 6 FTE: 1.00 SOCIAL WORKER

Grade: SO1 FTE: .50 SOCIAL WORKER

Grade: POA FTE: .50

SOCIAL WORKER

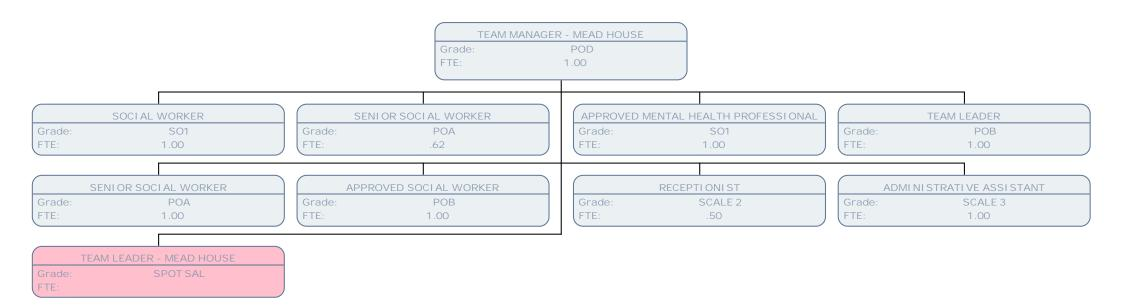
Grade: SO1 FTE: 1.00

SOCIAL WORKER

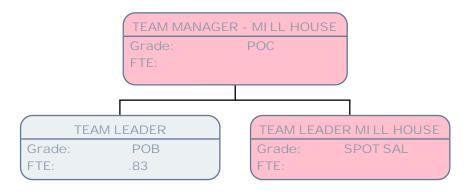
Grade: SO1 FTE: 1.00 SOCIAL WORKER

Grade: POA FTE: .50

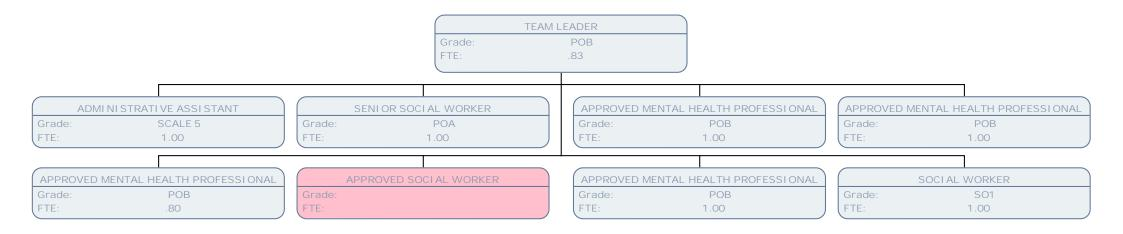




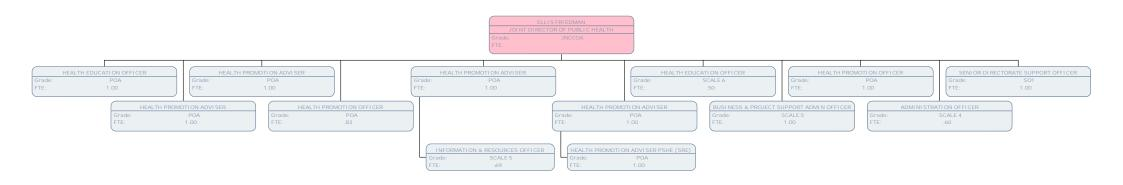














PAUL FEVEN
HEAD OF COMMISSIONING

Grade: JNCCOA

FTE: 1.00

SERVICE MANAGER - JOINT COMMISSIONING

Grade: POF FTE: 1.00 CONTRACTS & INSPECTION SERVICE MANAGER

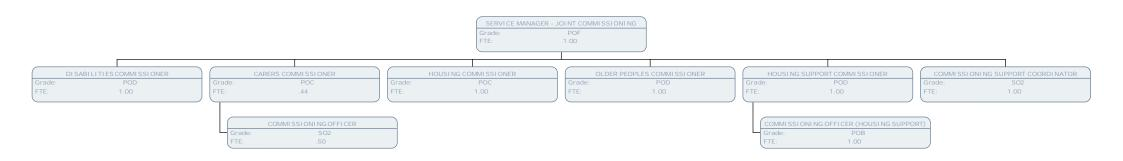
Grade: POD FTE: 1.00 SERVICE MANAGER HOUSING SUPPLY

Grade: POF FTE: 1.00

COMMISSIONING MANAGER (PLANN & PERF)

Grade: POC FTE: 1.00







COMMISSIONING SUPPORT COORDINATOR

Grade: SO2 FTE: 1.00

FINANCE & DATA MANAGEMENT OFFICER

Grade: SCALE 6 FTE: 1.00

COMMISSIONING SUPPORT OFFICER

Grade: SCALE 5 FTE: 1.00



CONTRACTS & INSPECTION SERVICE MANAGER

Grade: POI

FTE: 1.00

SOCIAL CARE PRINCIPAL INSPECTOR

Grade: POB FTE: 1.00 CONTRACTS MANAGEMENT OFFICER (COMM EQPMT

Grade: POB FTE: 1.00 CONTRACTS MANAGEMENT OFFI CER

 Grade:
 \$02

 FTE:
 1.00

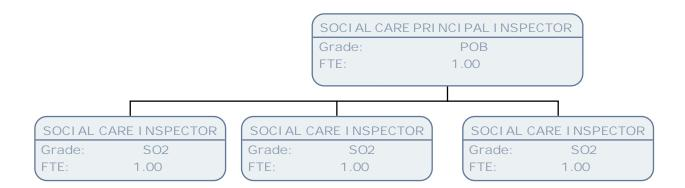
CFC PROJECT MANAGER

Grade: POC FTE: 1.00

CONTRACTS MANAGEMENT OFFICER (HSG SUP)

Grade: POB FTE: 1.00







CFC PROJECT MANAGER

Grade: POC FTE: 1.00

BROKERAGE PLACEMENTS OFFICER

Grade: SO1 FTE: 1.00

BROKERAGE PLACEMENTS OFFICER

Grade: SO1 FTE: 1.00

BROKERAGE PLACEMENTS OFFICER

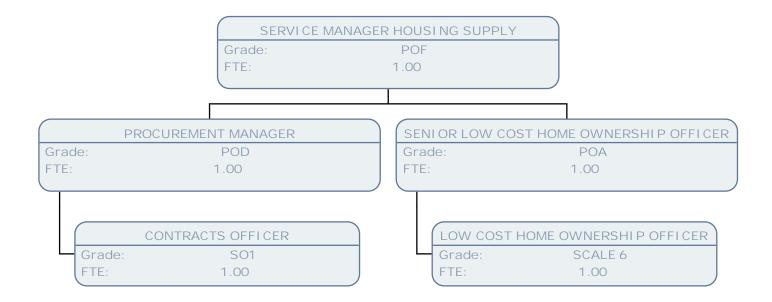
Grade: SO1 FTE: 1.00 BROKERAGE PLACEMENTS OFFICER

Grade: SO1 FTE: 1.00

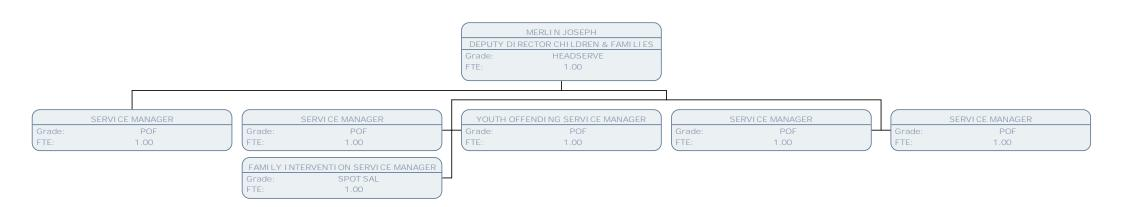
BROKERAGE PLACEMENTS OFFICER

Grade: SO1 FTE: 1.00

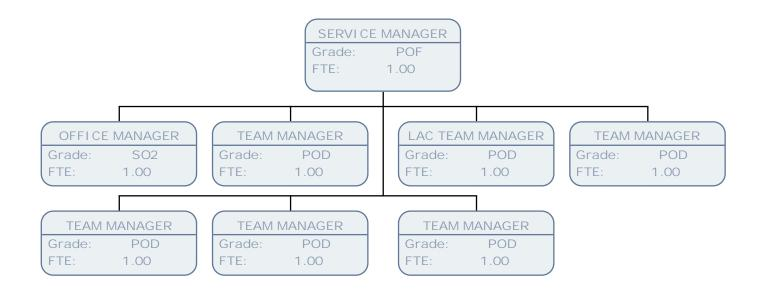




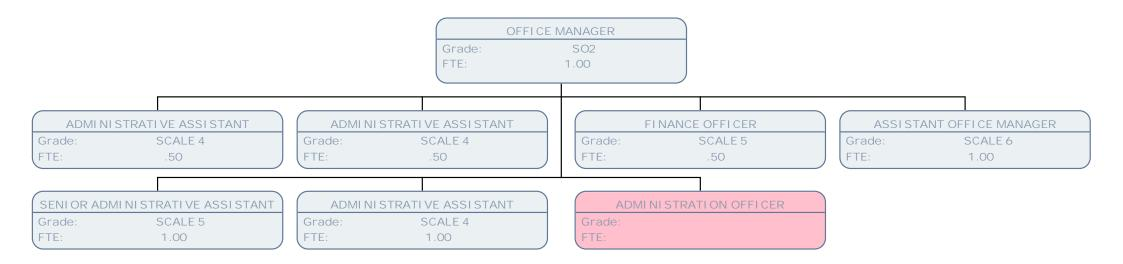




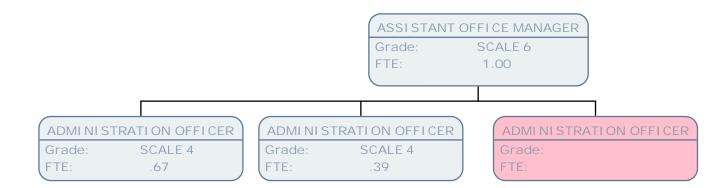




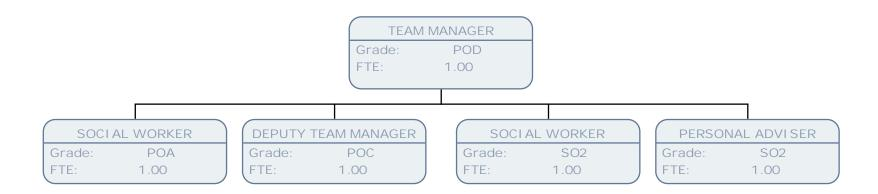




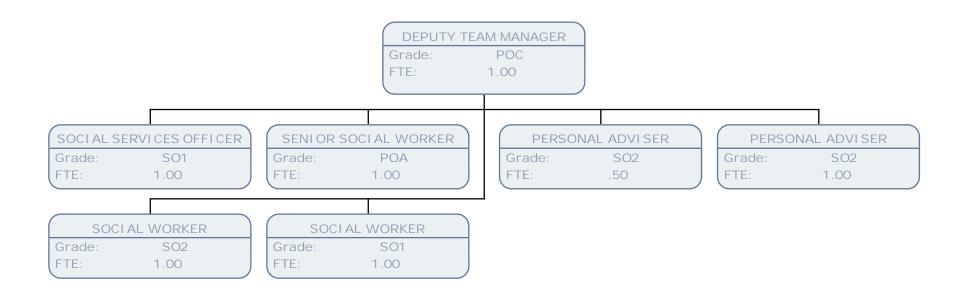




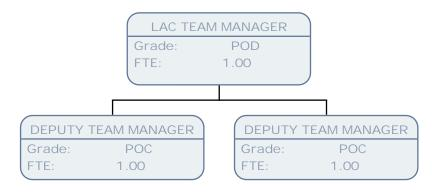




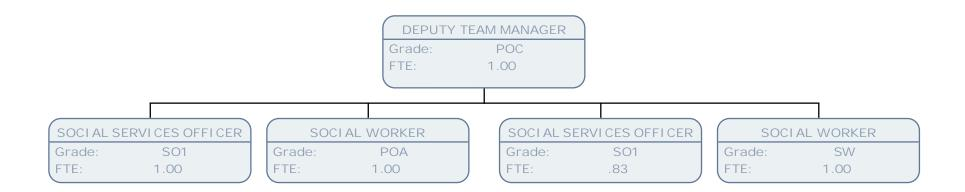








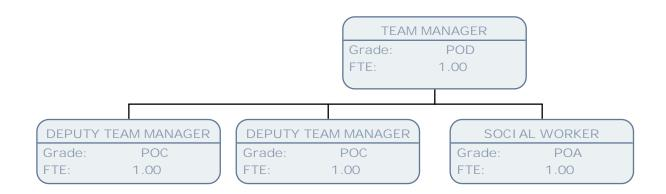








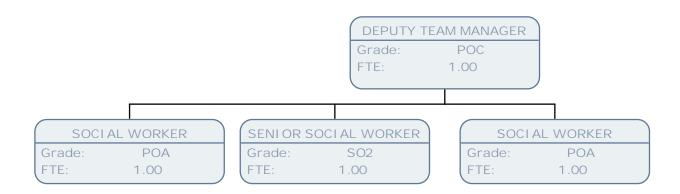




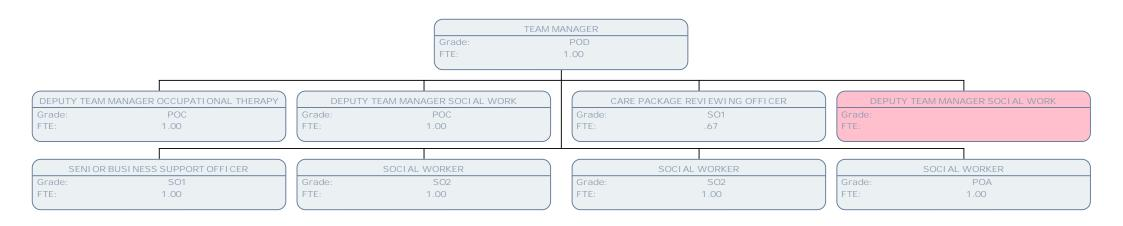














DEPUTY TEAM MANAGER OCCUPATIONAL THERAPY

Grade: POC FTE: 1.00

SENIOR OCCUPATIONAL THERAPIST

Grade: POA FTE: 1.00

OCCUPATIONAL THERAPY ASSISTANT (SC5-6)

Grade: SCALE 5 FTE: .50 SENI OR OCCUPATI ONAL THERAPI ST

 Grade:
 SO2

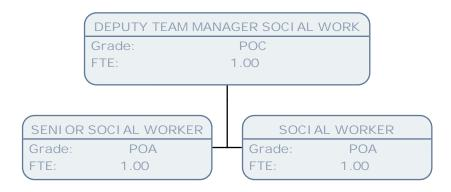
 FTE:
 1.00

OCCUPATIONAL THERAPIST

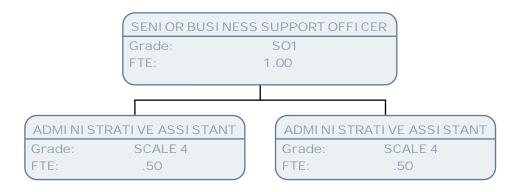
Grade: SO2

FTE: 1.00

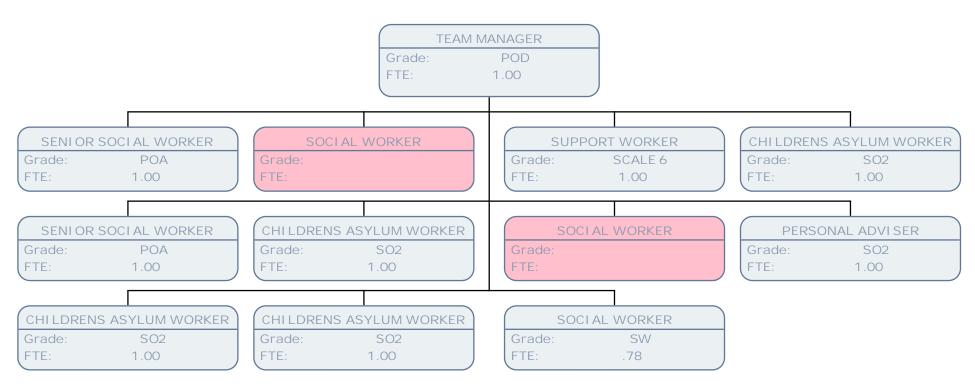




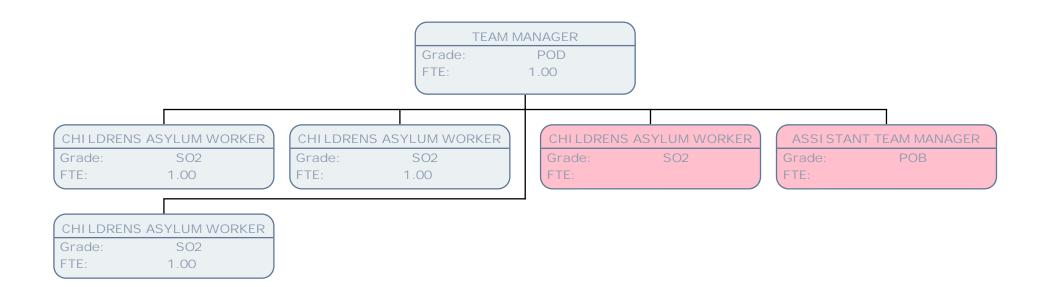




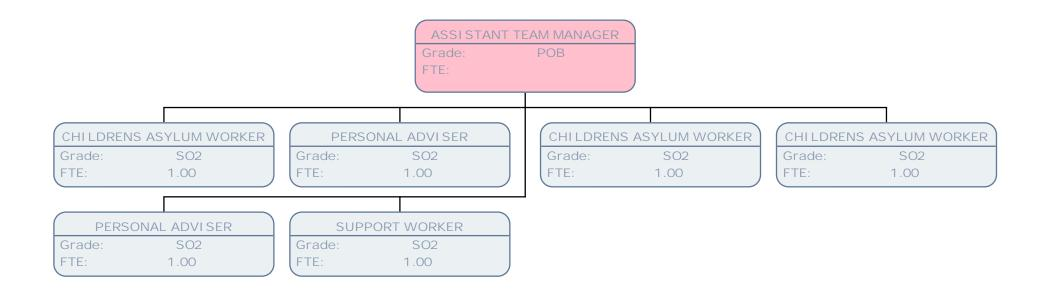




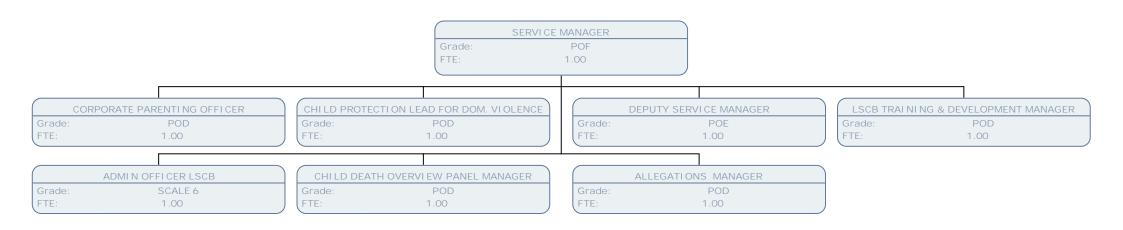














CHILD PROTECTION LEAD FOR DOM. VIOLENCE

Grade: POD FTE: 1.00

DOMESTIC VIOLENCE CO-ORDINATOR

Grade: POB FTE: 1.00

INDEPENDENT DOMESTIC VIOLENCE ADVOCATE

 Grade:
 SO2

 FTE:
 1.00



INDEPENDENT DOMESTIC VIOLENCE ADVOCATE

 Grade:
 \$02

 FTE:
 1.00

INDEPENDENT DOMESTIC VIOLENCE ADVOCATE

 Grade:
 SO1

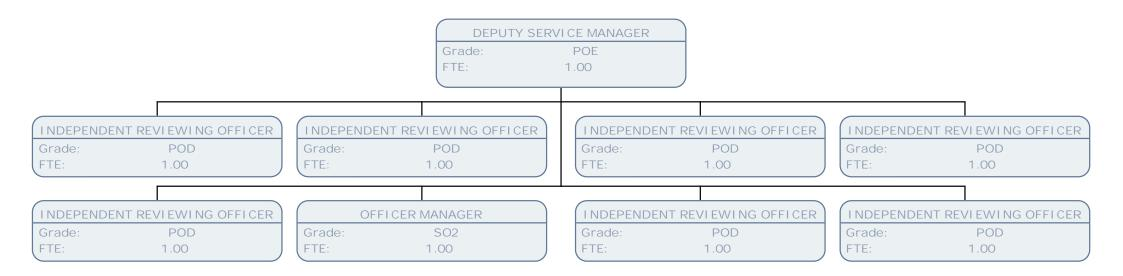
 FTE:
 1.00

DOMESTIC VIOLENCE SUPPORT WORKER

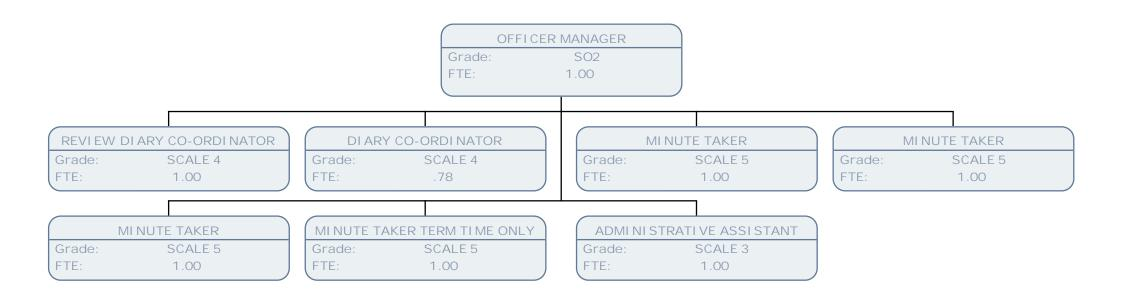
 Grade:
 SO1

 FTE:
 1.00

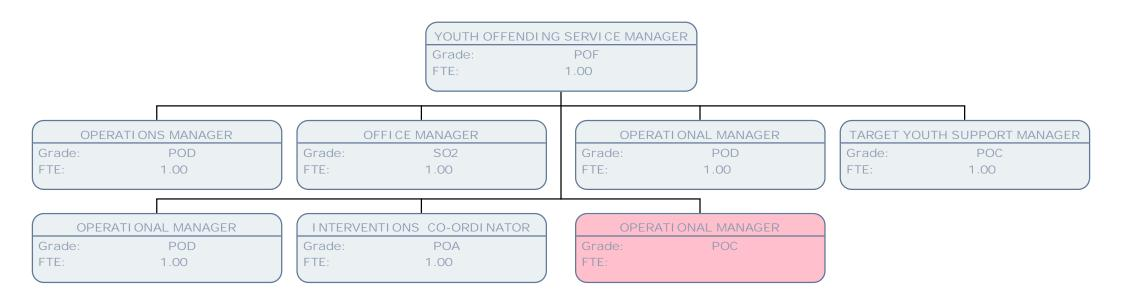




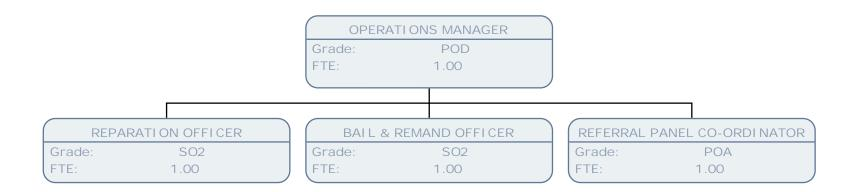




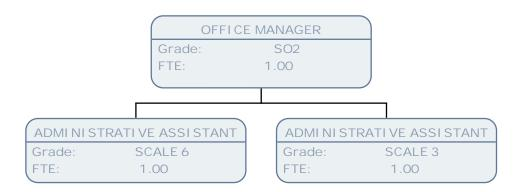




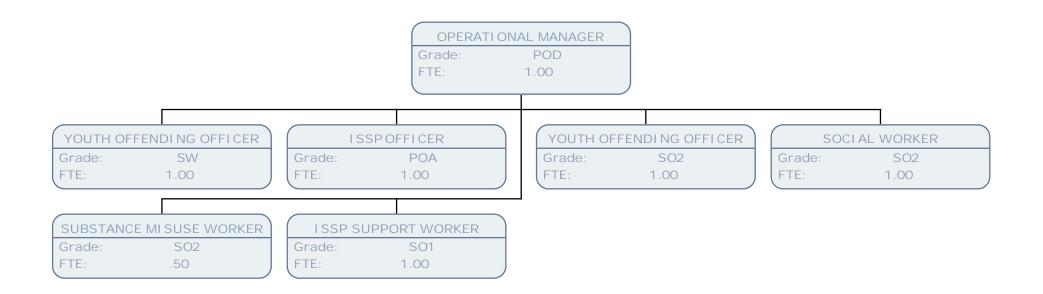




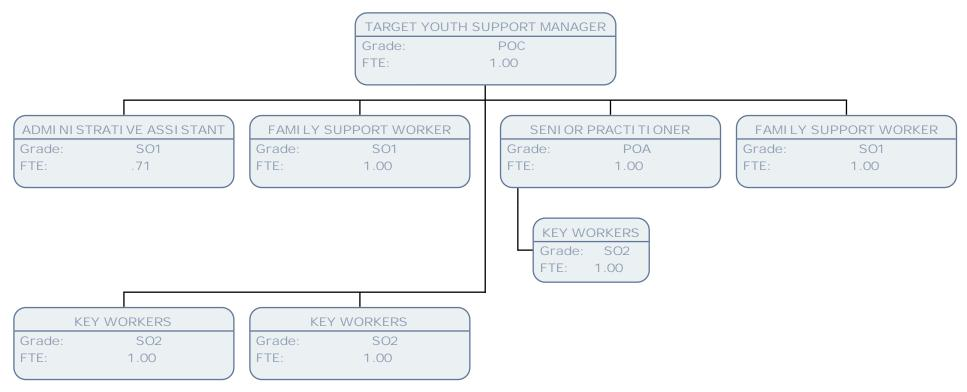




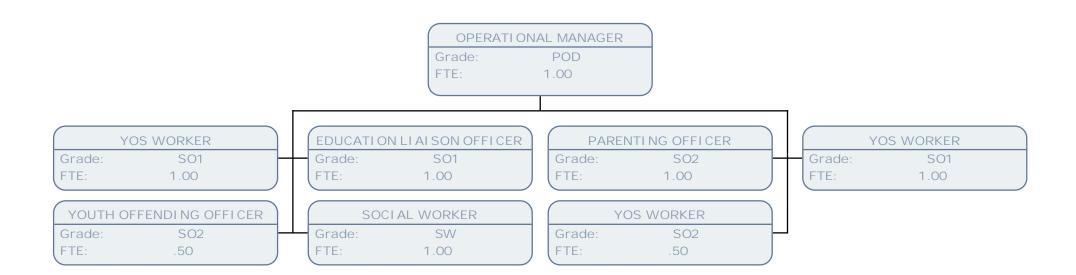




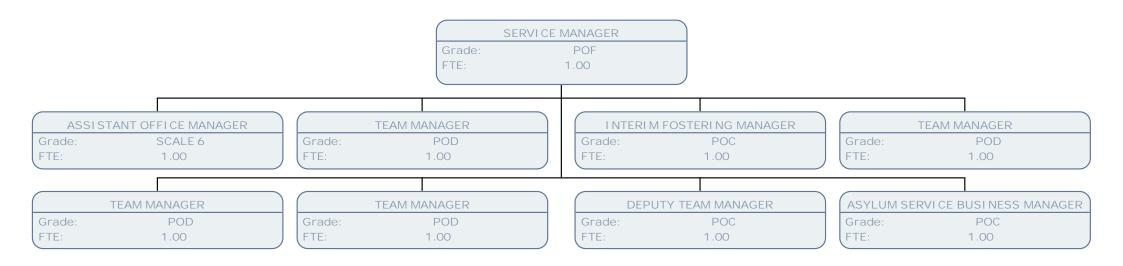














ASSISTANT OFFICE MANAGER

Grade: SCALE 6 FTE: 1.00

ADMINISTRATIVE ASSISTANT

Grade: SCALE 4

FTE: 1.00

PANEL ADMI NI STRATOR

Grade: SCALE 5

FTE: 1.00

ADMINISTRATION OFFICER

Grade: SCALE 4

FTE: 1.00

TEAM ADMINISTRATIVE ASSISTANT

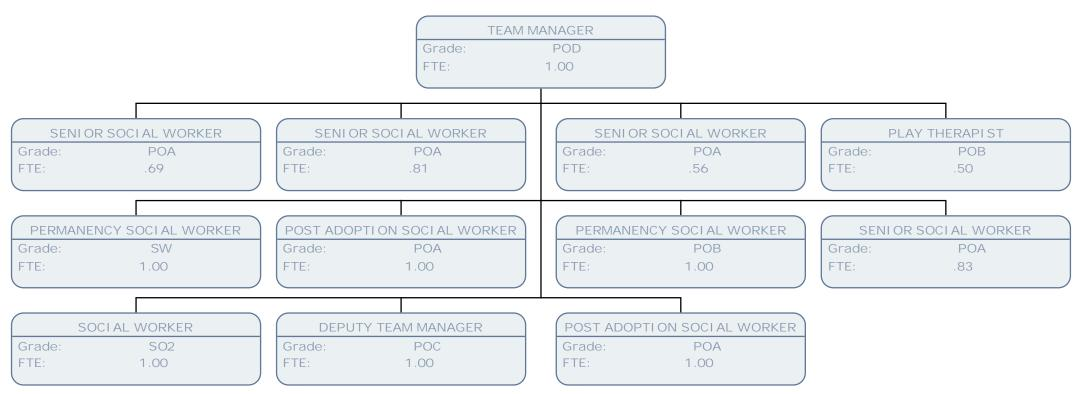
Grade: SCALE 4

FTE: 1.00

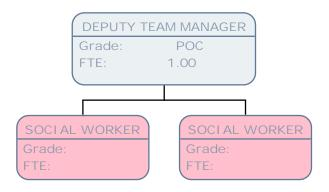
PLACEMENT PANEL ADMINSTRATOR

Grade: SCALE 5 FTE: .50

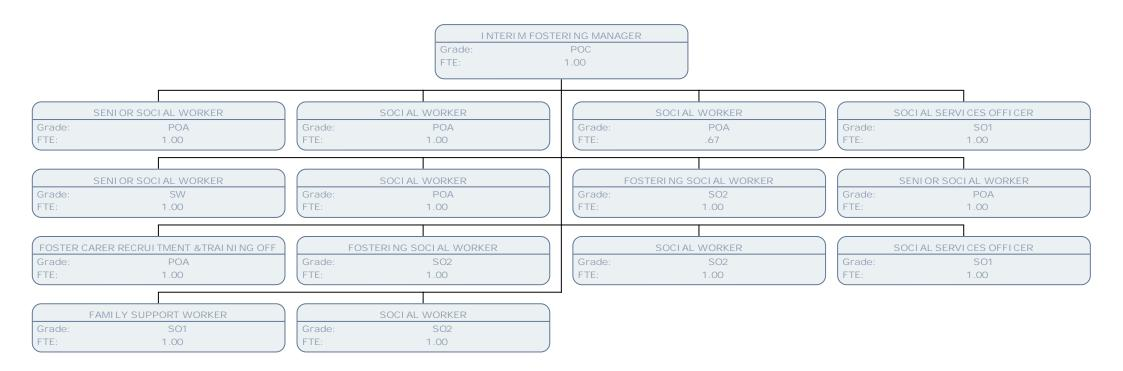




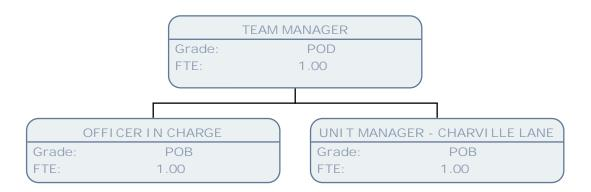




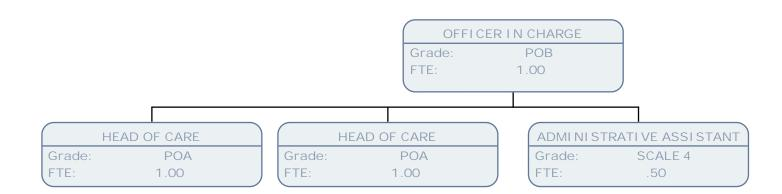














HEAD OF CARE

POA Grade: FTE: 1.00

SENIOR RESIDENTIAL WORKER

Grade: SO1 FTE:

1.00

SENI OR RESI DENTI AL WORKER

Grade: SO1 FTE: 1.00

SENI OR RESI DENTI AL WORKER

Grade: SO1 1.00 FTE:

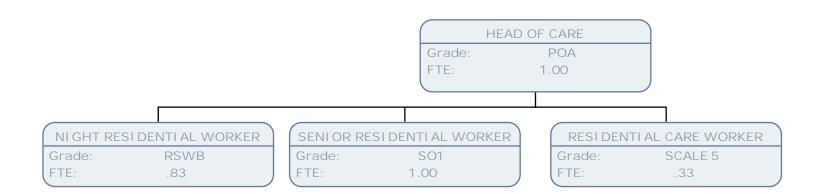
Grade: SO1 1.00 FTE:

SENIOR RESIDENTIAL WORKER

SENI OR RESI DENTI AL WORKER

SCALE 5 Grade: FTE: 1.00







UNIT MANAGER - CHARVILLE LANE

Grade: POB FTE: 1.00

SENIOR RESIDENTIAL WORKER

Grade: SO1 FTE: 1.00

SENI OR RESIDENTIAL WORKER

Grade: SCALE 5

FTE: 1.00

SENIOR RESIDENTIAL WORKER

Grade: SCALE 5

FTE: .50

SENI OR RESIDENTIAL WORKER

Grade: SO1 FTE: 1.00

DEPUTY OFFICER IN CHARGE

Grade: POA FTE: 1.00

SENI OR RESIDENTI AL WORKER

Grade: SCALE 5

FTE: 1.00

ADMINISTRATI VE ASSISTANT

Grade: SCALE 4

FTE: .50

SENIOR RESIDENTIAL WORKER

Grade: SO1 FTE: 1.00

RESIDENTIAL CARE WORKER

Grade: SO1 FTE: 1.00 **DEPUTY UNIT MANAGER** 

Grade: POA

FTE: 1.00

SENI OR RESI DENTI AL WORKER

Grade: SCALE 5

FTE: 1.00

SENI OR RESI DENTI AL WORKER

Grade: SCALE 5

FTE: 1.00

SENI OR RESIDENTIAL WORKER

Grade: SCALE 4

FTE: 1.00

SENI OR RESIDENTIAL WORKER

Grade: SCALE 5

FTE: 1.00

RESIDENTIAL CARE WORKER

Grade: SCALE 4

FTE: 1.00

RESIDENTIAL WORKER

Grade: SCALE 4

FTE: 1.00

RESIDENTIAL WORKER

Grade FTE:



TEAM MANAGER

Grade: POD

FTE: 1.00

SENI OR RESI DENTI AL WORKER

Grade: SO1

FTE: 1.00

SENI OR RESI DENTI AL WORKER

Grade: SO1
FTE: 1.00

SENI OR RESI DENTI AL WORKER

Grade: SCALE 5

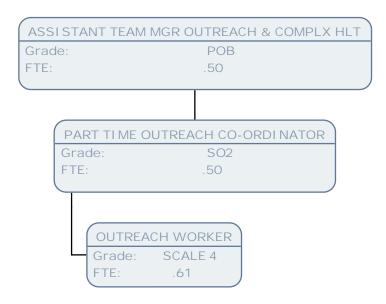
FTE: 1.00

ASSISTANT TEAM MGR OUTREACH & COMPLX HLT

Grade: POB FTE: .50

REGISTERED MANAGER	
POB	
1.00	
	POB







**REGISTERED MANAGER** POB Grade: FTE: 1.00 NIGHT RESIDENTIAL WORKER SENI OR RESI DENTI AL WORKER ADMINISTRATIVE ASSISTANT SENI OR RESI DENTI AL WORKER Grade: SCALE 3 SO1 Grade: SCALE 4 SCALE 5 Grade: Grade: FTE: .83 FTE: 1.00 FTE: 1.00 FTE: 1.00 SENI OR RESI DENTI AL WORKER NIGHT RESIDENTIAL WORKER SENI OR RESI DENTI AL WORKER SENI OR RESI DENTI AL WORKER SCALE 5 SCALE 5 SCALE 3 SCALE 5 Grade: Grade: Grade: Grade: FTE: FTE: 1.00 FTE: 1.00 .56 1.00 FTE: SENI OR RESI DENTI AL WORKER SO1 Grade:

FTE:

1.00









POA Grade: FTE: 1.00

VISITING OFFICER

Grade: SO1

FTE: 1.00 VISITING OFFICER

Grade: SO1 FTE: 1.00

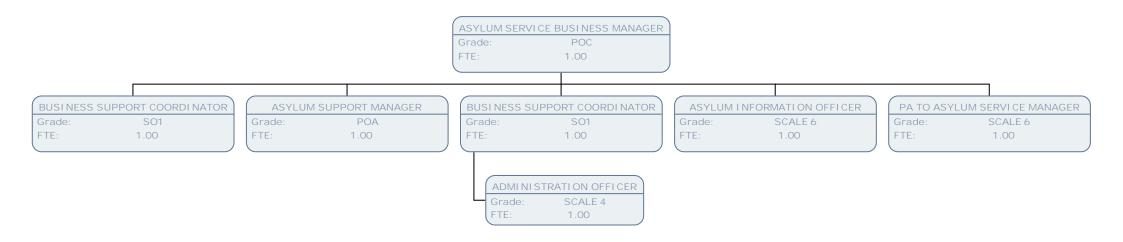
ADMINISTRATION OFFICER

Grade: SCALE 5


FTE: 1.00

VISITING OFFICER Grade: SO1 FTE: 1.00

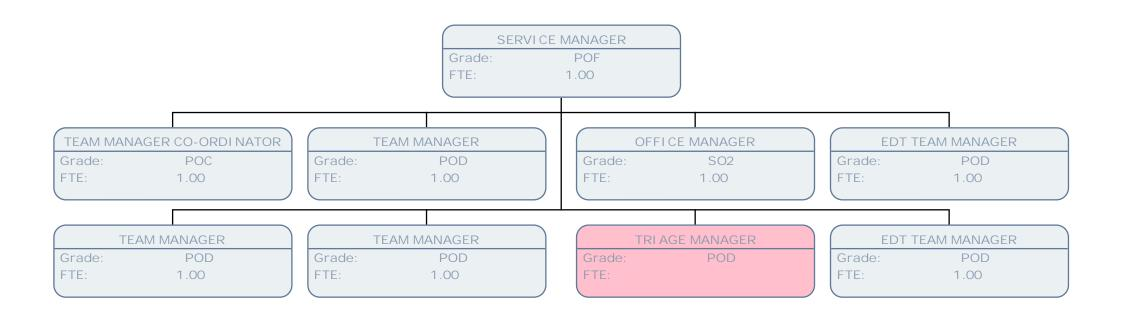




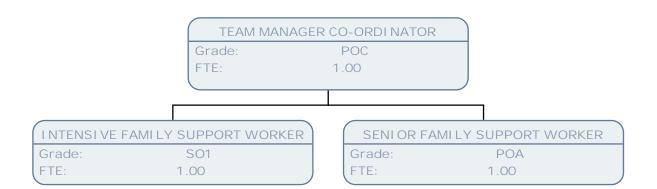

















Grade: POA FTE: 1.00

INTENSIVE FAMILY SUPPORT WORKER

Grade: SO1 FTE: 1.00 SOCIAL SERVICES OFFICER

 Grade:
 SO1

 FTE:
 1.00



